



2015 European Games swimming results





TUE 23 JUN 2015 09:30

Swimming

Üzgüçülük

Women's 50m Breaststroke

Qadınlar 50 metr bras

Heats

seçmə yarışlar



Results Summary

EVENT NUMBER 1

	Record	Name	NOC Code	Location	Date
WR	29.48	MEILUTYTE Ruta	LTU	Barcelona (ESP)	3 AUG 2013
ER	29.48	MEILUTYTE Ruta	LTU	Barcelona (ESP)	3 AUG 2013
WJ	29.86	Target Time			27 AUG 2013

Heats

Rank	Heat	Lane	Name	Date of Birth	NOC Code	R.T.	Time	Time Behind	
1	4	4	ASTASHKINA Maria	5 APR 1999	RUS	0.66	31.84		Q GR
2	4	5	SAMANCI Gulsen Beste	21 FEB 2000	TUR	0.67	32.10	0.26	Q
3	3	3	KELSCH Laura	1 JUL 1999	GER	0.75	32.27	0.43	Q
4	3	4	HERVE Nolwenn	16 MAR 1999	FRA	0.77	32.45	0.61	Q
5	3	6	PEDERSEN Josefine	17 MAY 1999	DEN	0.68	32.46	0.62	Q
6	2	4	VERONA Giulia	22 JAN 1999	ITA	0.71	32.49	0.65	Q
7	4	7	SELEIKAITE Agne	6 FEB 2000	LTU	0.63	32.52	0.68	Q
8	1	5	CAIN Emma	8 AUG 1999	GBR	0.67	32.58	0.74	Q
9	2	3	BLACK Layla	2 AUG 2000	GBR	0.67	32.63	0.79	Q
10	2	5	KOLIDZEJA Dana	28 APR 1999	LAT	0.65	32.68	0.84	Q
11	2	6	VOVK Tara	15 FEB 2000	SLO	0.84	32.71	0.87	Q
12	3	5	CHIKUNOVA Daria	12 APR 1999	RUS	0.71	32.73	0.89	Q
13	4	6	BRAATHEN Ariel	28 MAY 1999	NOR	0.69	32.82	0.98	Q
14	3	8	McSHARRY Mona	21 AUG 2000	IRL	0.72	32.87	1.03	Q
15	2	2	GARCIA ESTRELLA Paula	1 FEB 1999	ESP	0.67	32.88	1.04	Q
16	3	2	SCHOUTEN Tes	31 DEC 2000	NED	0.78	32.98	1.14	Q
17	3	0	KOIVU Sini	29 JUL 1999	FIN	0.70	33.51	1.67	
18	4	8	PEREIRA Raquel	6 JAN 2000	POR	0.78	33.52	1.68	
19	4	3	VINICENCO Alexandra	18 JAN 2000	MDA	0.75	33.71	1.87	
20	2	7	RANGE Phillis	25 DEC 1999	GER	0.75	33.73	1.89	
21	2	8	WALLBERG Sara	15 AUG 1999	SWE	0.83	33.75	1.91	
22	2	1	MEDIC Mila	25 JAN 2000	SRB	0.67	33.77	1.93	
22	3	7	KOSKI Moona	8 JAN 1999	FIN	0.80	33.77	1.93	
24	4	2	CHRAPAVA Edita	3 APR 1999	CZE	0.73	33.81	1.97	
25	3	1	PETO Rebecca	30 SEP 1999	SUI	0.70	33.86	2.02	
26	4	0	BABSKA Lara	8 OCT 2000	SVK	0.72	33.92	2.08	
27	4	1	KILGALLEN Niamh	2 APR 1999	IRL	0.72	34.02	2.18	
28	2	9	LEITNER Zsofia	25 OCT 2000	HUN	0.73	34.05	2.21	
29	2	0	MIKHALAP Viktoryia	9 MAR 1999	BLR	0.79	34.13	2.29	
30	1	3	KONTOGEORGOU Eleni	9 JUL 2000	GRE	0.67	34.23	2.39	
31	4	9	GNIDENKO Yuliya	17 OCT 2000	UKR	0.69	34.81	2.97	
32	3	9	HJELM Asbjorg	8 JUL 1999	LEN	0.73	35.10	3.26	
33	1	4	KUDAKO Tetiana	22 MAR 2000	UKR	0.86	35.56	3.72	
34	1	6	ZHDRELLA Melisa	10 MAY 2000	KOS	0.64	37.51	5.67	

LEGEND

ER European record WJ World Junior record GR European Games Record WR World record

Qualified for the next phase

R.T. Reaction time



















TUE 23 JUN 2015 09:38

Swimming Üzgüçülük

Men's 50m Butterfly

Kişilər 50 metr batterflay

Heats

seçmə yarışlar




Results Summary

EVENT NUMBER 2

	Record	Name	NOC Code	Location	Date
WR	22.43	MUNOZ PEREZ Rafael	ESP	Malaga (ESP)	5 APR 2009
ER	22.43	MUNOZ PEREZ Rafael	ESP	Malaga (ESP)	5 APR 2009
WJ	23.61	Target Time			11 JUL 2008

Heats

Rank	Heat	Lane	Name	Date of Birth	NOC Code	R.T.	Time	Time Behind	
1	7	6	SHEVLIAKOV Roman	26 AUG 1998	RUS	0.67	24.10		Q GR
2	5	2	BLASKOVIC Bruno	2 AUG 1998	CRO	0.74	24.13	0.03	Q
3	6	3	PAKHOMOV Daniil	5 AUG 1998	RUS	0.63	24.20	0.10	Q
4	7	4	KOZLOV Vladislav	15 MAR 1997	RUS	0.67	24.23	0.13	
5	7	3	KHLOPTSOV Andrii	10 DEC 1998	UKR	0.68	24.29	0.19	Q
6	7	2	SHEVTSOV Serhii	29 JUN 1998	UKR	0.70	24.35	0.25	Q
7	5	4	CHUDY Michal	21 JUN 1997	POL	0.66	24.36	0.26	Q
8	7	5	SENDYK Pawel	24 MAY 1997	POL	0.69	24.38	0.28	Q
9	5	6	LOZANO MATEOS Alberto	18 AUG 1998	ESP	0.65	24.48	0.38	Q
10	5	5	ZAITSEV Daniel	13 DEC 1997	EST	0.64	24.49	0.39	Q
11	6	7	CHERUTI Meiron	19 OCT 1997	ISR	0.65	24.59	0.49	Q
12	5	3	PROZHOHA Dmytro	1 JUN 1997	UKR	0.74	24.61	0.51	
12	6	6	MAKELA Niko	27 DEC 1998	FIN	0.63	24.61	0.51	Q
14	5	1	ROEDLAND Marius	29 MAY 1997	NOR	0.73	24.62	0.52	Q
15	5	7	PESOCKIS Arturs	27 NOV 1997	LAT	0.68	24.64	0.54	
15	6	8	SAKCI Huseyin Emre	15 NOV 1997	TUR	0.63	24.64	0.54	Q
17	7	7	BARON Kirill	6 JAN 1997	ISR	0.63	24.68	0.58	Q
18	5	8	VANGOETSENHOVEN Dries	8 JUL 1997	BEL	0.68	24.70	0.60	Q
19	3	9	MILCEVIC Filip	25 JUL 1997	AUT	0.77	24.73	0.63	
20	6	5	VERGANI Andrea	15 JUN 1997	ITA	0.66	24.74	0.64	
21	6	2	TESCH Johannes	2 JAN 1997	GER	0.68	24.95	0.85	
21	6	1	BRZUS Michal	29 JAN 1997	POL	0.64	24.95	0.85	
23	6	4	VEKOVISHCHEV Mikhail	5 AUG 1998	RUS	0.73	25.02	0.92	
24	6	9	OZKUL Berk	30 JUN 1998	TUR	0.67	25.03	0.93	
25	5	9	MESETOVIC Adi	30 APR 1997	BIH	0.83	25.10	1.00	
26	4	6	FANNON Thomas	20 MAY 1998	GBR	0.71	25.12	1.02	
27	4	8	ANDRIANOV Ivan	10 FEB 1997	AZE	0.77	25.14	1.04	
27	7	9	BOEEN Sigurd	18 MAR 1997	NOR	0.70	25.14	1.04	
29	4	5	STEFANIK Vladimir	8 JAN 1998	SVK	0.73	25.15	1.05	
30	7	1	SCHOEN Paulus	29 MAR 1998	GER	0.70	25.16	1.06	
31	3	7	MILJENIC Nikola	19 MAY 1998	CRO	0.69	25.19	1.09	
32	4	7	GREENBANK Luke	17 SEP 1997	GBR	0.66	25.20	1.10	
33	5	0	SAUNONEN Nikita	11 OCT 1997	FIN	0.69	25.29	1.19	
34	7	8	MAURER Thomas	5 OCT 1997	SUI	0.70	25.34	1.24	
35	4	3	PEKARSKI Hryhory	8 JAN 1998	BLR	0.74	25.36	1.26	
36	4	2	FERRARO Christian	13 NOV 1997	ITA	0.69	25.40	1.30	
37	1	3	VASHAKIDZE Akaki CHRZANOWSKI Damian	29 JAN 1998	GEO	0.64	25.45	1.35	
37	6	0		7 JUN 1998	POL	0.66	25.45	1.35	
39	4	4	Arkadiusz SIIM Cevin	27 MAR 1997	EST	0.62	25.49	1.39	
40	1	4	SOS Daniel	10 AUG 1998	HUN	0.68	25.67	1.57	
41	3	5	WIDERBERG Teodor	8 JUL 1998	SWE	0.72	25.70	1.60	
42	3	1	LOHMAR Alexander	26 JAN 1997	GER	0.71	25.72	1.62	
43	2	2	DOYLE Benjamin	21 SEP 1997	IRL	0.69	25.77	1.67	
44	4	9	PUCAREVIC Matija	12 MAY 1997	SRB	0.80	25.83	1.73	
45	7	0	NARDOZZA Enzo	15 MAR 1997	ITA	0.83	25.87	1.77	





SWM020900_74A 1.0

















TUE 23 JUN 2015 09:38

Swimming Üzgüçülük

Men's 50m Butterfly

Kişilər 50 metr batterflay

Heats

seçmə yarışlar



Results Summary

EVENT NUMBER 2

Heats

Rank	Heat	Lane	Name	Date of Birth	NOC Code	R.T.	Time	Time Behind	
46	4	1	BROWN James	11 MAR 1997	IRL	0.72	25.88	1.78	
47	2	8	NEGRU Adrian	25 OCT 1998	MDA	0.64	25.90	1.80	
48	3	3	TEKAUER Mark	5 FEB 1998	HUN	0.67	25.92	1.82	
49	3	0	KERMAN Henry	22 MAY 1997	SWE	0.71	25.93	1.83	
50	3	4	SCHLATTER Timothy	15 APR 1998	SUI	0.66	25.94	1.84	
51	1	5	SUKANOVIC Maid	13 AUG 1997	BIH	0.74	25.98	1.88	
52	3	2	DEMSAR Blaz	23 MAR 1997	SLO	0.75	25.99	1.89	
53	2	4	ALKAN Samet	20 JAN 1998	TUR	0.73	26.03	1.93	
53	2	7	GRONBLOM Juho	14 FEB 1998	FIN	0.70	26.03	1.93	
55	3	6	LEUTHARD Manuel	31 OCT 1998	SUI	0.77	26.09	1.99	
56	2	3	ANGELOVSKI Ljupcho	27 FEB 1997	MKD	0.66	26.38	2.28	
57	4	0	FLOEGSTAD Ole-mikal	14 APR 1997	NOR	0.81	26.42	2.32	
58	3	8	PAPADOPOULOS Takis	26 FEB 1997	CYP	0.73	26.47	2.37	
59	2	6	CONONOV Vlas	22 SEP 1997	MDA	0.70	26.67	2.57	
60	2	1	JAFAROV Kamran	30 JAN 1998	AZE	0.70	27.17	3.07	
61	2	5	AYHAN Murat	3 OCT 1997	AZE	0.70	28.75	4.65	

LEGEND

ER European record WJ

World Junior record

GR European Games Record WR World record

Qualified for the next phase

R.T. Reaction time



SWM020900_74A 1.0

















TUE 23 JUN 2015 09:50

Swimming Üzgüçülük

Women's 100m Freestyle

Qadınlar 100 metr sərbəst üsul

Heats

seçmə yarışlar



Results Summary

EVENT NUMBER 3

	Record	Split	Name	NOC Code	Location	Date
WR	52.07	25.46	STEFFEN Britta	GER	Rome (ITA)	31 JUL 2009
ER	52.07	25.46	STEFFEN Britta	GER	Rome (ITA)	31 JUL 2009
WJ	53.84	26.40	SHEN Duo	CHN	Nanjing (CHN)	19 AUG 2014

Heats

Rank	Heat	Lane	Name	Date of Birth	NOC Code	R.T.	50m	Time	Time Behind	
1	6	4	STEENBERGEN Marrit	11 JAN 2000	NED	0.85	26.43 G	55.18 28.75		GR Q
1	7	4	OPENYSHEVA Arina	24 MAR 1999	RUS	0.67	27.06	55.18 28.12		=GR Q
3	5	4	KAMENEVA Mariia	27 MAY 1999	RUS	0.66	26.94 G	55.94 29.00	0.76	
4	7	5	GOTTWALD Katrin	23 JAN 1999	GER	0.72	27.53	56.44 28.91	1.26	Q
5	6	5	JENSEN Julie	3 JAN 2000	DEN	0.73	26.95	56.51 29.56	1.33	Q
6	6	6	DEAKIN Darcy	2 JAN 1999	GBR	0.75	27.63	56.59 28.96	1.41	Q
7	6	8	SEEMANOVA Barbora	1 APR 2000	CZE	0.66	27.22	56.94 29.72	1.76	Q
8	6	3	COATES Georgia	19 FEB 1999	GBR	0.76	27.86	56.96 29.10	1.78	Q
9	7	3	KULLMANN Leonie	26 AUG 1999	GER	0.70	27.77	57.00 29.23	1.82	Q
10	5	1	LOEVBERG Marte	30 APR 1999	NOR	0.66	27.61	57.06 29.45	1.88	Q
11	7	7	FEATHERSTONE Hannah	3 FEB 1999	GBR	0.71	27.39	57.11 29.72	1.93	
12	6	7	CROMPTON Madeleine	1 APR 2000	GBR	0.68	27.69	57.29 29.60	2.11	
13	7	8	SAN NICOLAS MARTINEZ	Carmen10 JAN 1999	ESP	0.68	27.49	57.32 29.83	2.14	Q
14	6	2	JANSSEN Frederique	21 DEC 1999	NED	0.81	27.51	57.34 29.83	2.16	Q
15	5	6	CANO MINARRO Marta	20 JAN 2000	ESP	0.66	27.75	57.35 29.60	2.17	Q
16	5	7	van LOOCK Hana	25 APR 1999	GER	0.76	27.69	57.40 29.71	2.22	
17	5	2	GORIS Lotte	20 MAR 2000	BEL	0.76	27.45	57.58 30.13	2.40	Q
18	7	6	MORT Roosa	27 MAR 1999	FIN	0.63	27.50	57.63 30.13	2.45	Q
19	5	5	BUINAIA Vasilissa	27 APR 2000	RUS	0.68	27.16	57.74 30.58	2.56	
20	6	1	NEUBERT Lia	24 FEB 2000	GER	0.65	27.61	57.97 30.36	2.79	
21	4	8	JARUSEVICIUTE Diana	27 APR 1999	LTU	0.69	27.52 G	57.99 30.47	2.81	Q
21	5	3	CHERNIATINA Olesia	9 DEC 1999	RUS	0.85	27.61	57.99 30.38	2.81	
23	7	9	GANTRIIS Emily	29 MAY 1999	DEN	0.70	27.60	58.03 30.43	2.85	
24	4	7	SUMAJSTORCIC Matea	5 APR 1999	CRO	0.81	27.85	58.15 30.30	2.97	
25	4	3	ODABASI Zeynep	25 FEB 1999	TUR	0.71	28.52	58.52 30.00	3.34	





SWW011900_74A 1.0

















TUE 23 JUN 2015 09:50 **Swimming** Üzgüçülük

Women's 100m Freestyle

Qadınlar 100 metr sərbəst üsul

Heats

seçmə yarışlar



Results Summary

EVENT NUMBER 3

Heats

					NO.				
Rank	Heat	Lane	Name	Date of Birth	NOC Code	R.T.	50m	Time	Time Behind
26	5	9	KLANCAR Neza	19 FEB 2000	SLO	0.84	28.21	58.53 30.32	3.35
27	4	1	ALNEK Kertu Ly	14 SEP 1999	EST	0.70	28.46	58.61 30.15	3.43
28	6	0	ROTT Cornelia	4 AUG 1999	AUT	0.78	28.23	58.64 30.41	3.46
28	7	2	KANERVO Reetta	22 DEC 1999	FIN	0.73	28.02	58.64 30.62	3.46
30	4	4	BETHEL Rachel	29 MAR 2000	IRL	0.74	28.65	58.72 30.07	3.54
31	3	0	ELIGUL Sezin	29 MAY 1999	TUR	0.70	27.84 G	58.74 30.90	3.56
32	4	9	ROMAN Magdalena Paula	21 DEC 1999	POL	0.74	27.72	58.75 31.03	3.57
32	5	8	NIEWIADOMSKA Adrianna M	arian2n6aDEC 1999	POL	0.76	27.91	58.75 30.84	3.57
34	5	0	SIMOVICOVA Lucia	15 OCT 1999	SVK	0.69	28.25	58.82 30.57	3.64
35	6	9	TINELLI Camilla	22 SEP 1999	ITA	0.70	28.13	58.84 30.71	3.66
36	2	6	TERZIC Jovana	15 MAY 1999	MNE	0.71	28.36	58.87 30.51	3.69
37	4	6	HOLM Josephine	17 FEB 1999	DEN	0.73	28.44	58.93 30.49	3.75
38	7	1	KALLIO Eveliina	10 JAN 1999	FIN	0.66	28.36	59.02 30.66	3.84
39	3	4	PREISIG Zoe	14 APR 1999	SUI	0.77	28.32	59.04 30.72	3.86
40	2	3	HAYES Iseult	2 JUN 1999	IRL	0.67	28.65	59.14 30.49	3.96
40	3	6	PETKOVA Diana	10 JUN 2000	BUL	0.76	28.22	59.14 30.92	3.96
42	3	8	FARIA Ana Rita	16 JUN 2000	POR	0.86	28.87	59.18 30.31	4.00
42	4	5	OPATRIL Lena	7 JUN 1999	AUT	0.71	28.60	59.18 30.58	4.00
44	7	0	BRO Signe	5 MAR 1999	DEN	0.77	28.67	59.20 30.53	4.02
45	3	9	BOLLADOTTIR Bryndis	7 FEB 1999	ISL	0.74	28.69	59.29 30.60	4.11
46	4	0	BRUNEAU Julia	25 NOV 1999	FIN	0.70	28.83	59.41 30.58	4.23
47	4	2	KOCIJAN Neza	26 MAR 1999	SLO	0.77	28.68	59.61 30.93	4.43
48	3	3	ROGOWSKA Katarzyna	14 MAY 2000	POL	0.73	28.86	59.73 30.87	4.55
49	2	5	LEITNER Zsofia	25 OCT 2000	HUN	0.74	28.49	59.80 31.31	4.62
49	3	1	FRIDRIKSDOTTIR Sunneva	19 SEP 1999	ISL	0.66	28.97	59.80 30.83	4.62
51	2	7	PAVLIKOVSKA Zuzana	6 SEP 1999	SVK	0.75	28.32	59.82 31.50	4.64
52	2	4	KLONOWSKA Julia Alicja	11 DEC 2000	POL	0.75	28.46	59.84 31.38	4.66
53	3	7	PLEIKYTE Greta	19 JUN 1999	LTU	0.74	28.08	59.99 31.91	4.81





SWW011900_74A 1.0

















TUE 23 JUN 2015 09:50

Swimming Üzgüçülük

Women's 100m Freestyle

Qadınlar 100 metr sərbəst üsul

Heats

seçmə yarışlar



Results Summary

EVENT NUMBER 3

Heats

Rank	Heat	Lane	Name	Date of Birth	NOC Code	R.T.	50m	Time	Time Behind
54	2	8	FELICI Beatrice	4 APR 2000	SMR	0.59	28.30	1:00.06 31.76	4.88
55	1	6	MEDOSEVIC Lamija	14 OCT 2000	BIH	0.84	28.84 G	1:00.19 31.35	5.01
56	3	5	ERIKSSON Hanna	4 DEC 1999	SWE	0.81	29.15	1:00.21 31.06	5.03
57	2	9	ERTAN Almina Simla	13 MAR 1999	TUR	0.68	27.92 G	1:00.39 32.47	5.21
58	2	1	McSHARRY Mona	21 AUG 2000	IRL	0.69	28.80	1:00.51 31.71	5.33
59	2	0	ANTONIOU Kalia	6 APR 2000	CYP	0.78	29.08	1:00.57 31.49	5.39
60	3	2	AKHAPKINA Safiya	28 OCT 1999	BLR	0.76	29.08	1:00.97 31.89	5.79
61	1	4	COSMINA Ana	6 JUN 2000	MDA	0.74	28.97	1:01.34 32.37	6.16
62	1	3	EIDESGAARD Liv	10 JUN 1999	LEN	0.73	29.44	1:02.33 32.89	7.15
63	2	2	MANCHENKOVA Anna	19 MAY 1999	AZE	0.71	29.23	1:03.15 33.92	7.97
64	1	5	DAMJANOVSKA Ana Maria	20 AUG 1999	MKD	0.74	30.46	1:03.54 33.08	8.36

LEGEND

ER European record R.T. Reaction time

G WJ

World Junior record

GR European Games Record WR World record

Q Qualified for the next phase

Equal record





SWW011900_74A 1.0

















TUE 23 JUN 2015 10:07

Üzgüçülük

Men's 400m Freestyle

Kişilər 400 metr sərbəst üsul

Heats

seçmə yarışlar

Swimming



Results Summary

EVENT NUMBER 4

	Record		Splits		Name	NOC Code	Location	Date
WR	3:40.07	54.42	1:51.02	2:47.17	BIEDERMANN Paul	GER	Rome (ITA)	26 JUL 2009
ER	3:40.07	54.42	1:51.02	2:47.17	BIEDERMANN Paul	GER	Rome (ITA)	26 JUL 2009
WJ	3:44.60	53.35	1:50.26	2:47.72	HORTON Mack	AUS	Brisbane (AUS)	1 APR 2014

Heats

Rank Heat Lane	Name	Date of Birth	NOC Code	R.T. Tim	Time ^e Behind
1 6 6	MUEHLLEITNER Henning	15 JUL 1997	GER	0.77 3:54.7	5 GR
50m 26.91 100m	1 56.31 150m 1:26.39 200m 1:56.58	250m 2:26.49	300m 2:56.09 350m	1 3:26.29	Q
2 5 3 50m 27.41 100m	29.40 30.08 30.19 D'ORIANO Nicolas 1 56.95 150m 1:26.70 200m 1:56.98 29.54 29.75 30.28	5 MAY 1997 250m 2:26.74 29.76	FRA 300m 2:56.97 350m 30.23	0.67 3:54.7 n 3:26.24 29.27 28.5	6 0.01 Q
3 5 4 50m 27.26 100m	MAKSUMOV Ernest 1 56.82 150m 1:26.74 200m 1:56.76	2 JAN 1997 250m 2:26.80	RUS 300m 2:56.96 350m	0.78 3:54.7 3:26.88	7 0.02 Q
50m 27.42 100m		G 250m 2:26.26	300m 2:56.25 350m	29.92 27.8 0.71 3:54.8 1 3:26.31	4 0.09 Q
5 5 6 50m 27.57 100m	29.09 29.92 29.86 DIMITRIOU Dimitrios 1 57.00 150m 1:26.85 200m 1:56.90	31 JUL 1997 250m 2:26.44	GRE 300m 2:56.46 350m	30.06 28.5 0.75 3:55.1 3:26.50	5 0.40 Q
6 5 2	29.43 29.85 30.05 ROSALES RODRIGUEZ Ricardo 1 56.71 150m 1:26.81 200m 1:56.97	29.54 20 JUN 1997 250m 2:27.11	30.02 ESP 300m 2:57.11 350m	30.04 28.6 0.64 3:55.2	
7 6 1	29.40 30.10 30.16 RODRIGUEZ MESA Marcos	30.14 12 FEB 1997	30.00 ESP	29.48 28.6 0.67 3:55.3	3 0 0.55
	1 56.89 150m 1:26.75 200m 1:57.11 29.54 29.86 30.36 HENTSCHEL Paul	30.06	30.03	29.56 28.5	
	HENTSCHEL Paul 1 56.76	30.04	30.49	30.13 28.2	5
50m 26.89 G 100m	PUJOL BELMONTE Guillem 56.89 150m 1:27.45 200m 1:57.38 30.00 30.56 29.93	250m 2:27.77	300m 2:57.23 350m	29.85 28.7	9
10 6 7 50m 26.99 100m	30.00 30.56 29.93 BERMEL Thore 1 56.54 150m 1:26.82 200m 1:57.10 29.55 30.28 30.28	17 JUN 1998 250m 2:27.08 29.98	GER 300m 2:57.25 350m	0.78 3:55.8 a 3:27.12 29.87 28.3	
11 5 8	PROKOFEV Aleksandr	18 FEB 1997 250m 2:26 74	RUS 300m 2:56.92 350m	0.69 3:55.9	7 1.22 Q
	29.72 29.41 30.34 KURLE Cameron 1 56.23 150m 1:26.19 200m 1:56.47 29.02 29.96 30.28			0.71 3:56.0 3:56.0 3:65 29.6	3 1.28
13 6 5 5 50m 27.17 100m	CHISHOLM Kyle	4 DEC 1997 250m 2:25.73	GBR 300m 2:55.69 350m	0.63 3:56.0	8 1.33
14 6 8 50m 27.37 100m	OZCAN Kaan	18 AUG 1998 250m 2:27.43	TUR 300m 2:57.82 350m	0.72 3:56.1	2 1.37
15 6 2 100m	HINAWI Marc	12 APR 1997 250m 2:26.82	ISR 300m 2:56.91 350m	0.69 3:56.6	1 1.86
	BRANDT Moritz 1 56.03 G 150m 1:26.22 200m 1:56.52 29.21 30.19 30.30	13 AUG 1998 250m 2:26.76 30.24	GER	0.72 3:56.7 1 3:27.58 30.33 29.	3 1.98
	POPOVIC Grega a 56.98 150m 1:27.38 200m 1:57.99 29.47 30.40 30.61	5 NOV 1997 250m 2:28.34 30.35	SLO	0.74 3:57.2 3:28.76 29.86 28.	7 2.52
		27 MAR 1997 250m 2:28.49 30.34	HUN	0.77 3:57.2 3:57.2 3:57.2 3:57.2	8 2.53

Timing and Results provided by TISSOT



SWM014900_74A 1.0

















TUE 23 JUN 2015 10:07 **Swimming** Üzgüçülük

Men's 400m Freestyle

Kişilər 400 metr sərbəst üsul

Heats

seçmə yarışlar



Results Summary

EVENT NUMBER 4

Heats

ank	Heat	Lane	Name		Date of Birth	NOC Code	R.T.	Time	Time Behind
19	4	5	GEZMIS Erge Can 1 57.44 150m 1:27.59		17 JAN 1998	TUR	0.72	3:58.11	3.36
50m	27.74	100m	1 57.44 150m 1:27.59	200m 1:57.86	250m 2:27.92	300m 2:58.23	350m 3:28.54 30.31	29.57	
20	4	6	29.70 30.15 GARASHCHENKO Kyryl	30.27	30.06 46 ADD 4000	30.31		3:58.12	3.37
	27.35		1 56.82 150m 1:26.58	200m 1:57.14	250m 2:27.47	300m 2:58.08	350m 3:28.51	3.30.12	3.37
			29.47 29.76	30.56	30.33	30.61	30.43	29.61	
21	6	0	STANISZEWSKI Adam S 1 56.92 150m 1:26.94 29.33 30.02 ARNDT Mateusz Michal	tanislaw	23 OCT 1997	POL	0.70	3:58.65	3.90
50m	27.59	100m	1 56.92 150m 1:26.94	200m 1:56.95	250m 2:27.28	300m 2:57.77	350m 3:28.63	00.00	
00	4	0	29.33 30.02	30.01	30.33	30.49	30.86	30.02	4.40
22	27.40	9 100m	1 57.18 150m 1:27.13	200m 1:57.63	22 IVIA Y 1998 250m 2:28 44	300m 2:58.99	0.77 350m 3:29.54	3:58.85	4.10
COIII	27.40	10011	29.78 29.95	30.50	30.81	30.55	30.55	29.31	
23	5	9	29.78 29.95 GIDSKEHAUG Erik 1 56.60 150m 1:26.10 29.40 29.50		27 JAN 1997	NOR	0.73	3:58.96	4.21
50m	27.20	100m	1 56.60 150m 1:26.10	200m 1:56.44	250m 2:26.75	300m 2:57.55	350m 3:28.30		
			29.40 29.50	30.34	30.31	30.80	30.75	30.66	
24 50m	27.61	4	JOHANSSON Victor n 57.30 150m 1:27.58	200m 1.59.07	13 SEP 1998	300m 3:58 50	0.73	3:59.05	4.30
JUIII	21.01		29.69 30.28	30.49	30.21	30.22	30.68	29.87	
25	4	7	PROIETTI COLONNA AIG	essio	7 MAY 1998	30.22 ITA	0.65	4:00.08	5.33
	27.08	100m	1 56.22 G 150m 1:26.06	200m 1:56.86	G 250m 2:27.41	300m 2:58.71	350m 3:29.51		
			29.14 29.84 SCARLAT Bogdan 156.54 G 150m 1:26.87	30.80	30.55	31.30	30.80	30.57	
	2 26.96 G	4	SCARLAT Bogdan	200 1.57.00	8 OCT 1997	ROU	0.77	4:00.57	5.82
			29.58 30.33	31.01	30.61	31.39	30.60	30.09	
27	4	1	JASZCZAK Wiktor Gabri 57.90 150m 1:27.68 30.00 29.78 VANHUYS Logan 157.80 150m 1:28.39	iel	10 AUG 1997	POL	0.80	4:00.64	5.89
50m	27.90	100m	n 57.90 150m 1:27.68	200m 1:58.34	250m 2:28.37	300m 2:59.44	350m 3:30.13		
			30.00 29.78	30.66	30.03	31.07	30.69	30.51	
28	4	2	VANHUYS Logan	000 45070	18 APR 1997	BEL	0.72	4:01.03	6.28
50m	27.38	100m	1 57.80 150m 1:28.39 30.42 30.59	200m 1:58.76 30.37	250m 2:28.83 30.07	300m 2:59.26 30.43	350m 3:29.99 30.73	31.04	
29	2	1	30.42 30.59 GRIMBERG Filip 1 58.45 150m 1:29.78	00.0.	9.JAN 1998	SWF	0.81	4:01.29	6.54
	27.96	100m	1 58.45 150m 1:29.78	200m 2:01.08	250m 2:32.11	300m 3:03.24	350m 3:32.17		0.0
			30.49 31.33	31.30	31.03	31.13	28.93	29.12	
30	3	0	MOZZINI VELLEN Andre	а	26 OCT 1998	SUI	0.70	4:01.55	6.80
50m	28.07	100m	1 58.55 150m 1:29.08	200m 2:00.11	250m 2:31.14	300m 3:02.34	350m 3:32.83	28.72	
21	3	2	MOZZINI VELLEN Andre 58.55 150m 1:29.08 30.48 30.53 BJELLAND Eivind	31.03	14 NOV 1998	NOP.	0.72	4:01.95	7.20
50m	28.03	100m	1 57.89 150m 1:28.34	200m 1:59.13	250m 2:29.63	300m 3:00.62	350m 3:31.41		7.20
			29 86 30 45	30.79	30.50	30.99	30.79	30.54	
	4	3	TRAP Alexander 1 57.85 150m 1:28.20		1 AUG 1997	BEL	0.66	4:02.09	7.34
50m	27.90	100m	1 57.85 150m 1:28.20 29.95 30.35	200m 1:59.02	250m 2:29.51	300m 3:00.78 31.27	350m 3:31.58 30.80	30.51	
32	2	6	COUTINHO Alexandre		26 MAV 1007	91.27 POR	0.00 0.71	4:02.42	7.67
50m	27.75	100m	1 57.49 150m 1:28.24	200m 1:59.58	250m 2:30.44	300m 3:01.98	350m 3:32.89	7.02.42	1.01
	-		29.74 30.75	31.34			30.91	29.53	
	3	3	REMUND Cla		26 JUL 1998	SUI	0.70	4:02.42	7.67
50m	27.32	100m	1 57.23 150m 1:27.65 29.91 30.42	200m 1:58.66		300m 2:59.52	350m 3:31.03	31.39	
2 F	2	7		31.01		30.93 SLO	31.51 0.76	4:02.62	7.87
	27.93		1 57.95 150m 1:28.80			300m 3:02.15		4.02.02	1.81
			30.02 30.85	31.11	31.03	31.21	31.24	29.23	
36	5	0	DERBYSHIRE Tom		13 MAY 1998		0.70	4:02.82	8.07
50m	27.80	100m	1 58.06 150m 1:28.43			300m 3:01.55	350m 3:32.42	00.40	
27	3	,	30.26 30.37		30.84 4 APR 1997	31.18	30.87	30.40	0.5
	28.44		AMBROS Lukas n 58.72	200m 2:00.05	4 APK 1997 250m 2:30 92	300m 3:01.66	0.76 350m 3:33.61	4:03.29	8.54
55111	20	10011	30.28 30.63	30.70	30.87	30.74	31.95	29.68	
38	3	5	DROBOTOV Evgenii		28 FEB 1997		0.79	4:03.58	8.83
50m	28.59	100m	1 58.07 150m 1:28.51		250m 2:30.54		350m 3:33.59		
			29.48 30.44	30.87	31.16	31.03	32.02	29.99	

Timing and Results provided by TISSOT



SWM014900_74A 1.0

















TUE 23 JUN 2015 10:07

Swimming Üzgüçülük

Men's 400m Freestyle

Kişilər 400 metr sərbəst üsul

Heats

seçmə yarışlar



Results Summary

EVENT NUMBER 4

Heats

					NOC Code		Time	Time Behind
39	3	9 JUKIC Borna	m 1:27.97 200m 1:59.26	31 JAN 1998	CRO	0.67	4:03.95	9.20
		30.04	30.51 31.29	31.01	31.20	31.17	31.31	
40	2	3 PINA Guilher	me	21 JUL 1998	POR	0.74	4:04.80	10.05
50m	27.93	100m 58.32 150i 30.39	me 1:28.88 200m 2:00.02 30.56 31.14 lia m 1:27.21 200m 1:58.32 31.44	250m 2:30.91 30.89	300m 3:02.08 31.17	350m 3:33.35 31.27	31.45	
41	6	9 DRUZHININ II	lia	23 APR 1998	RUS	0.67	4:05.16	10.41
50m	26.70 G	100m 56.77 150i 30.07	m 1:27.21 200m 1:58.32 30.44 31.11 han m 1:27.64 200m 1:58.55	250m 2:29.89 31.57	300m 3:01.98 32.09	350m 3:33.70 31.72	31.46	
42	3	1 HAKAN Batu	han	22 JUL 1998	TUR	0.75	4:06.58	11.83
50m	27.31	100m 57.03 150i	m 1:27.64 200m 1:58.55	250m 2:29.45	300m 3:01.60	350m 3:33.79		
		29.72	30.61 30.91	30.90	32.15	32.19	32.79	
43	4	0 DAHLMAN G	ustaf m 1:29.63	3 JAN 1997	SWE	0.82	4:07.43	12.68
50m	27.93	100m 58.76 150i	m 1:29.63 200m 2:01.04	250m 2:32.61	300m 3:04.34	350m 3:35.96		
		30.83	30.87 31.41	31.57	31.73	31.62	31.47	
44	2	5 JESSEN Fred	derik m 1:30.32 200m 2:01.88	20 FEB 1998	DEN	0.68	4:07.60	12.85
50m	28.39	100m 58.84 150i	m 1:30.32 200m 2:01.88	250m 2:33.57	300m 3:05.24	350m 3:36.81	20.70	
4-	•	30.45	31.48 31.56 Igor m 1:29.97 200m 2:01.50	31.09	31.07	31.57	30.79	4404
	28.61	8 KOSTOVSKI	lgor	11 JUL 1998	CRO 200- 2:05 57	0.78	4:08.76	14.01
50111	20.01	30.48	30.88 31.53	25011 2:55.55	300111 3:05.57	31.74	31.45	
46	2	2 MALM Marku	m 1:29.53 200m 2:00.95 31.12 31.42	7 ADD 1007	SWE	0.70	4:09.08	14.33
50m	28.05	100m 58.41 150i	m 1:29.53 200m 2:00.95	250m 2:32.35	300m 3:04.53	350m 3:37.01	4.03.00	14.00
		30.36	31.12 31.42	31.40	32.18	32.48	32.07	
		4 GARDSHODN	N Marius	21 JUL 1998	LEN	0.70	4:10.00	15.25
		100m 58.28 150i	m 1:30.19 200m 2:02.67	250m 2:35.31	300m 3:07.82	350m 3:39.67		
		30.45	31.91 32.48	32.64	32.51	31.85	30.33	
48	4	8 GIL Joao	31.91 32.48 m 1:28.48 200m 2:00.61	10 AUG 1997	POR	0.62	4:10.57	15.82
50m	27.37		m 1:28.48 200m 2:00.61	250m 2:32.89	300m 3:05.61	350m 3:38.37		
					32.72		32.20	
49	1	3 PAPA ADAM	S Kyriacos Andrea	2 MAR 1997	CYP	0.72	4:10.99	16.24
50m	27.26 G	100m 57.19 G 150i 29.93	m 1:29.56 200m 2:02.25 32.37 32.69 m 1:28.67 200m 2:00.17	G 250m 2:35.90 33.65	300m 3:08.96 33.06	350m 3:41.80 32.84	29.19	
50	2	8 HODUR Filip		19 NOV 1997	POL	0.78	4:13.88	19.13
50m	27.55	100m 57.64 150i	m 1:28.67 200m 2:00.17	250m 2:32.33	300m 3:04.75	350m 3:39.19		
		30.09	31.03 31.50 ci m 1:31.47 200m 2:04.71	32.16	32.42	34.44	34.69	
51	1	5 ALEKSI Fran	ci	9 NOV 1998	ALB	0.71	4:19.05	24.30
50m	27.47		m 1:31.47 200m 2:04.71	250m 2:38.64			22.22	
		31.04	32.96 33.24	33.93	33.74	33.44	33.23	

R.T. Reaction time

G Gende

WJ World Junior record

GR European Games Record

WR World record

Q Qualified for the next phase



SWM014900_74A 1.0

















TUE 23 JUN 2015 10:35

Swimming Üzgüçülük

Women's 200m Butterfly

Qadınlar 200 metr batterflay

Heats

seçmə yarışlar



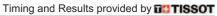
Results Summary

EVENT NUMBER 5

	Record		Splits		Name	NOC Code	Location	Date
WR	2:01.81	27.19	58.08	1:30.20	LIU Zige	CHN	Ji Nan (CHN)	21 OCT 2009
ER	2:04.27	28.71	1:00.71	1:32.78	HOSSZU Katinka	HUN	Rome (ITA)	29 JUL 2009
WJ	2:07.08	28.73	1:01.39	1:34.23	MCLAUGHLIN Katie A	USA	Gold Coast (AUS)	21 AUG 2014

Heats

Rank	Heat	Lane	Name	Date of Birth	NOC Code	R.T.	50m	100m	150m	Time	Time Behind
1	3	5	HIBBOTT Holly	13 DEC 1999	GBR	0.81	29.52	1:03.38 33.86	1:37.42 34.04	2:12.07 34.65	GR Q
2	2	4	CLYNES Amelia	6 AUG 1999	GBR	0.73	29.84	1:03.14 G 33.30		2:13.15 35.38	1.08 Q
3	2	5	LUPERI Marina	3 NOV 1999	ITA	0.75	30.38	1:04.32 33.94	1:38.74 34.42	2:13.27 34.53	1.20 Q
4	3	3	MROZINSKI Julia	16 FEB 2000	GER	0.68	29.27 G	1:04.19 34.92	1:39.50 35.31	2:13.67 34.17	1.60 Q
5	1	4	STEPHENS Laura	2 JUN 1999	GBR	0.74	29.96 G	1:03.53 G 33.57	1:38.16 34.63	2:13.69 35.53	1.62
6	3	4	BALBUENA HEREDIA Carmen	1 MAR 1999	ESP	0.68	29.57	1:03.28 33.71	1:38.13 34.85	2:13.70 35.57	1.63 Q
7	1	5	BONECZ Boglarka	9 APR 2000	HUN	0.72	30.44	1:04.41 33.97	1:38.90 34.49	2:13.75 34.85	1.68 Q
8	3	6	BOKROS Blanka	29 JUN 2000	HUN	0.78	30.03	1:04.83 34.80	1:39.74 34.91	2:15.07 35.33	3.00 Q
9	2	3	MELENDO ROMERO Andrea	26 JUL 2000	ESP	0.74	29.78 G	1:03.91 34.13	1:39.14 35.23	2:15.37 36.23	3.30 Q
10	3	0	SCARPA VIDAL Elisa	11 SEP 1999	ITA	0.89	30.42	1:04.28 33.86	1:39.98 35.70	2:16.16 36.18	4.09 Q
11	3	2	NAGLIC Diana	22 JAN 1999	SLO	0.70	31.03	1:05.55 34.52	1:40.49 34.94	2:17.21 36.72	5.14 Q
12	2	7	CHESNOKOVA Alexandra	4 SEP 1999	RUS	0.72	30.59	1:05.70 35.11	1:41.96 36.26	2:17.81 35.85	5.74 Q
13	1	3	ZINNECKER Jana	26 JAN 1999	GER	0.69	30.16	1:05.61 35.45	1:41.66 36.05	2:18.65 36.99	6.58 Q
14	2	2	HECHENBICHLER Caroline	11 AUG 2000	AUT	0.72	31.08	1:05.66 34.58	1:41.53 35.87	2:19.04 37.51	6.97 Q
15	1	6	KJOENGERSKOV Trine	14 FEB 2000	DEN	0.68	30.85	1:05.69 34.84	1:41.69 36.00	2:19.11 37.42	7.04 Q
16	2	6	BACH Helena	12 JUN 2000	DEN	0.98	30.87	1:05.36 34.49	1:41.76 36.40	2:19.66 37.90	7.59 Q
17	3	1	REID Emma	13 APR 1999	IRL	0.66	32.07	1:07.99 35.92	1:44.84 36.85	2:21.35 36.51	9.28 Q
18	3		KRISTAN Gaja	26 AUG 1999	SLO	0.78	31.06	1:05.71 34.65	1:42.57 36.86	2:22.00 39.43	9.93
19	1		CHRAPAVA Edita	3 APR 1999	CZE	0.79	30.50	1:05.84 35.34	1:43.34 37.50	2:22.04 38.70	9.97
20	1		OZKAN Yuksel Deniz	27 JUL 1999	TUR	0.71	30.24	1:05.46 35.22	1:42.74 37.28	2:22.95 40.21	10.88
21	1	7	MILANEZ Izabela	25 JUN 1999	SLO	0.78	31.64	1:07.40 35.76	1:44.34 36.94	2:23.89 39.55	11.82
22	2	1	BAYRAMOVA Alsu	29 DEC 2000	AZE	0.71	31.60	1:07.92 36.32	1:45.69 37.77	2:24.36 38.67	12.29
23	2		SINDICO Olivia	20 MAR 2000	SUI	0.79	31.84	1:08.32 36.48	1:45.59 37.27	2:24.74 39.15	12.67
24	1		OLSEN Eva	12 SEP 2000	DEN	0.65	31.64	1:08.82 37.18	1:46.28 37.46	2:24.82 38.54	12.75
25	3	8	BRANDAUER Thea	23 SEP 1999	GER	0.79	30.61	1:07.63 37.02	1:45.76 38.13	2:25.37 39.61	13.30





SWW022900_74A 1.0

















TUE 23 JUN 2015 10:47

Swimming

Üzgüçülük

Men's 100m Backstroke

Kişilər 100 metr arxası üstə üzmə

Heats

seçmə yarışlar



Results Summary

EVENT NUMBER 6

	Record	Split	Name	NOC Code	Location	Date
WR	51.94	25.35	PEIRSOL Aaron	USA	Indianapolis (USA)	8 JUL 2009
ER	52.11	25.43	LACOURT Camille	FRA	Budapest (HUN)	10 AUG 2010
WJ	54.03	26.17	CHRISTOU Apostolos	GRE	Dordrecht (NED)	10 JUL 2014

Heats

Rank	Heat	Lane	Name	Date of Birth	NOC Code	R.T.	50m	Time	Time Behind	
1	4	4	GREENBANK Luke	17 SEP 1997	GBR	0.64	26.65 G	55.12 28.47		GR Q
2	3	4	ULRICH Marek	12 JAN 1997	GER	0.68	27.03	55.45 28.42	0.33	
3	5	5	HULME Joe	13 JUN 1997	GBR	0.68	27.29	55.74 28.45	0.62	Q
4	5	4	GLINTA Robert	18 APR 1997	ROU	0.65	26.89	55.92 29.03	0.80	Q
5	3	5	TSMYH Mikita	15 APR 1997	BLR	0.67	26.77 G	55.95 29.18	0.83	Q
6	4	5	LARIN Roman	18 MAR 1998	RUS	0.63	27.16	56.09 28.93	0.97	Q
7	4	6	SHOPIN Filipp	9 SEP 1997	RUS	0.59	27.03	56.13 29.10	1.01	Q
8	4	3	SOFIANIDIS Nikolaos	25 APR 1998	GRE	0.62	27.22	56.29 29.07	1.17	Q
9	3	2	FREDRIKSSON Petter	24 FEB 1997	SWE	0.62	27.31	56.42 29.11	1.30	Q
10	4	7	FRANTA Tomas	18 APR 1998	CZE	0.61	26.93	56.45 29.52	1.33	Q
11	4	2	SKIERKA Jakub Daniel	4 OCT 1998	POL	0.57	27.69	56.57 28.88	1.45	Q
12	5	3	KOMLENIC Kristian	24 JUN 1997	CRO	0.65	26.96	56.58 29.62	1.46	Q
13	3	7	SZUCSIK Bence	24 JUN 1998	HUN	0.65	27.54	56.79 29.25	1.67	Q
14	4	8	ROMERO BARRIOS Javier	22 OCT 1997	ESP	0.62	27.24	56.81 29.57	1.69	Q
15	3	3	TITOV Kirill	4 OCT 1997	RUS	0.62	27.24	56.89 29.65	1.77	
16	5	2	BRAUNSCHWEIG Ole	15 NOV 1997	GER	0.69	27.01	56.91 29.90	1.79	Q
17	3	8	LITCHFIELD Joe	8 JUL 1998	GBR	0.56	27.81	56.92 29.11	1.80	
17	4	1	LOPES Gabriel	15 MAY 1997	POR	0.56	27.41	56.92 29.51	1.80	Q
19	1	4	OSINA Marek	4 JUN 1998	CZE	0.65	27.37 G	56.94 29.57	1.82	
20	5	6	GLESSI Lorenzo	11 JAN 1998	ITA	0.70	27.59	57.07 29.48	1.95	
21	2	0	ERIKSSON Oskar	8 FEB 1997	SWE	0.60	27.77	57.22 29.45	2.10	
21	5	1	BIETTI Jacopo	14 APR 1998	ITA	0.71	27.97	57.22 29.25	2.10	
23	4	0	MURZYN Dawid Karol	7 MAY 1997	POL	0.60	27.53	57.33 29.80	2.21	
24	2	4	FREDRIKSON Christoffer	11 APR 1997	FIN	0.58	27.87	57.41 29.54	2.29	
25	3	6	SNEGIREV Nikolay	4 JAN 1997	RUS	0.70	27.80	57.46 29.66	2.34	





SWM041900_74A 1.0

















TUE 23 JUN 2015 10:47

Swimming Üzgüçülük

Men's 100m Backstroke Kişilər 100 metr arxası üstə üzmə

Heats

seçmə yarışlar



Results Summary

EVENT NUMBER 6

Heats

Rank	Heat	Lane	Name	Date of Birth	NOC Code	R.T.	50m	Time	Time Behind
26	2	7	GUSSEV Andrei	11 JUL 1997	EST	0.71	27.63	57.48 29.85	2.36
27	5	8	VARGA Dominik	25 SEP 1997	HUN	0.63	27.80	57.50 29.70	2.38
28	3	9	MORA Lorenzo	30 SEP 1998	ITA	0.64	27.98	57.72 29.74	2.60
29	2	5	OZKUL Berk	30 JUN 1998	TUR	0.60	28.00	57.91	2.79
30	5	7	HANTJOGLU Cristiano	12 NOV 1998	ITA	0.63	28.20	29.91 57.95	2.83
31	3	1	CASANOVAS SKOUBO Joan	24 JAN 1997	ESP	0.62	27.67	29.75 58.05	2.93
32	5	0	MUELLER Franz	1 JUL 1997	GER	0.70	27.97	30.38 58.08	2.96
33	5	9	McEVOY Rory	19 MAR 1998	IRL	0.60	28.08	30.11 58.20	3.08
34	1	8	AIZENBERG Daniel	4 MAR 1998	ISR	0.58	28.37	30.12 58.36	3.24
35	2	1	WALASCHEWSKI Moritz	3 MAY 1998	GER	0.73	28.33	29.99 58.51	3.39
36	2	3	GOR Rasim Ogulcan	19 OCT 1998	TUR	0.61	28.08	30.18 58.66	3.54
37	3	0	KAPLAN Daniel	12 JAN 1998	ISR	0.63	27.95	30.58 58.67	3.55
38	2	6	SCHLATTER Timothy	15 APR 1998	SUI	0.58	27.98	30.72 58.99	3.87
39	2	9	DOTAN Idan	8 APR 1997	ISR	0.59	27.98	31.01 59.09	3.97
40	2	2		25 MAR 1997	IRL	0.67	28.24	31.11 59.15	4.03
								30.91	
41	4	9	MANNES Max	19 NOV 1997		0.62	28.68	59.23 30.55	4.11
42	2	8	DRORI Tomer	23 FEB 1998	ISR	0.75	28.59	59.27 30.68	4.15
43	1	7	VITAL Joao	13 JUN 1998	POR	0.66	28.69	59.47 30.78	4.35
44	1	2	SVETLIK Alexander	19 JAN 1998	SVK	0.63	28.73	59.53 30.80	4.41
45	1	5	KALMINSKIY Qriqoriy	2 NOV 1998	AZE	0.63	28.44	59.79 31.35	4.67
46	1	3	VODENIK Vito	25 MAR 1998	SLO	0.64	28.92	59.83 30.91	4.71
47	1	6	MAURER Thomas	5 OCT 1997	SUI	0.71	28.60	59.84 31.24	4.72
48	1	0	HALLSSON Bragi	4 AUG 1997	ISL	0.71	29.30	1:00.13 30.83	5.01
49	1	9	NEGRU Adrian	25 OCT 1998	MDA	0.62	29.32	1:00.41 31.09	5.29
50	1	1	HOCH Tarik	24 AUG 1997	LIE	0.79	30.03	1:04.56 34.53	9.44

LEGEN	
-------	--

ER European record

G

GR European Games Record

Qualified for the next phase

R.T. Reaction time

WJ World Junior record

WR World record

















Timing and Results provided by TISSOT



TUE 23 JUN 2015 10:59

Swimming Üzgüçülük

Women's 400m Individual Medley

Qadınlar 400 metr Individual Medley

Heats

seçmə yarışlar



Results Summary

EVENT NUMBER 7

	Record		Splits		Name	NOC Code	Location	Date
WR	4:28.43	1:02.19	2:11.73	3:29.75	YE Shiwen	CHN	London (GBR)	28 JUL 2012
ER	4:30.31	1:01.61	2:09.29	3:28.81	HOSSZU Katinka	HUN	Rome (ITA)	2 AUG 2009
WJ	4:37.89	1:02.54	2:13.23	3:33.72	OVERHOLT Emily	CAN	Glasgow (GBR)	24 JUL 2014

Heats

							NOC Code	R.T.	Time	Time Behind	
1	2	2 4	WOOD	Abbie		2 MAR 1999	GBR	0.76	4:45.61		GR
50m	29.48	100m	1:01.95 G 32.47	150m 1:39.84 37.89	200m 2:17.33 37.49	250m 2:57.47 40.14	300m 3:37.49 40.02	350m 4:12.14 34.65	33.47		_
2 50m	29.88	2 5 100m	1:03.77	150m 1:40.06	200m 2:16.19	5 OCT 1999 250m 2:57.14	GBR 300m 3:37.49 40.02 ITA 300m 3:39.23	0.79 350m 4:13.00	4:46.84 33.84 4:48.06	1.23	Q
•	2		COATE	30.29 Coornia	30.13	40.95	42.09	0.70	33.04	2.45	•
3 50m	30.27	100m	1:05.27 35.00	150m 1:43.37 38.10	200m 2:20.43 37.06	250m 3:00.93 40.50	42.09 GBR 300m 3:41.45 40.52 SRB 300m 3:42.41 41.92 BEL 300m 3:48.61 42.50 ITA 300m 3:46.67 43.53	350m 4:15.26 33.81	4:48.06 32.80	2.45	Q
4	3	5	CREVA	R Anja		24 MAY 2000	SRB	0.73	4:50.43	4.82	Q
50m	30.53	100m	1:05.72 35.19	150m 1:43.05 37.33	200m 2:19.07 36.02	250m 3:00.49 41.42	300m 3:42.41 41.92	350m 4:16.80 34.39	33.63		
5	2	? 7	GORIS	Lotte		20 MAR 2000	BEL	0.73	4:54.30	8.69	Q
50m	30.35	100m	1:06.54	150m 1:45.75	200m 2:23.74	250m 3:06.11	300m 3:48.61	350m 4:22.18	32 12		
6	2	. 3	FRANC	FSCHI Sara	37.33	1 FFR 1000	ITΔ	0.79	4:55.07	9.46	0
50m	30.98	100m	1:06.73 35.75	150m 1:43.54 36.81	200m 2:20.66 37.12	250m 3:03.14 42.48	300m 3:46.67 43.53	350m 4:21.70 35.03	33.37	3.40	Q
7	2	2	PIROVA	NO Anna		8 OCT 2000	ITA	35.03 0.71	4:55.68	10.07	
50m	30.99	100m	1:06.78 35.79	150m 1:44.72 37.94	200m 2:22.45 37.73	250m 3:04.70 42.25	300m 3:49.67 43.53 ITA 300m 3:47.42 42.72 RUS 300m 3:49.68	350m 4:22.01 34.59	33.67		
8	2	! 1	KRIVON	IOGOVA Irina		3 MAY 2000	RUS	0.69	4:55.99	10.38	Q
50m	29.87	100m	1:05.66 35.79	150m 1:45.49 39.83	200m 2:23.68 38.19	250m 3:06.11 42.43	300m 3:49.68 43.57 ESP 300m 3:48.10	350m 4:23.67 33.99	32.32		
9	3	7	MARTI	FERNANDEZ Laia	1	1 DEC 2000	ESP	0.68	4:56.50	10.89	Q
50m	30.82	100m	1:05.89 35.07	150m 1:44.99 39 10	200m 2:22.78 37.79	250m 3:04.83 42.05	300m 3:48.10 43.27	350m 4:23.15 35.05	33.35		
10	3	6	GRAF N	larie		30 MAR 1999	GFR	0.70	4:56.80	11.19	
50m	31.31	100m	1:08.00 36.69	150m 1:46.27 38.27	200m 2:23.99 37.72	250m 3:06.54 42.55	43.27 GER 300m 3:50.09 43.55	350m 4:24.26 34.17	32.54	11.10	
11	2	2 3	MAESO	VALDES Rosa M	laria	24 JAN 1999	ESP 300m 3:48.55	0.69	5:00.87	15.26	
50m	30.11	100m	1:04.07 33.96	150m 1:42.96 38.89	200m 2:20.56 37.60	250m 3:03.23 42.67	300m 3:48.55 45.32 ESP 300m 3:51.82	350m 4:25.87 37.32	35.00 5:02.52		
12	2	6	ARTIGA	S FERNANDEZ I	/laria	18 FEB 2000	ESP	0.89	5:02.52	16.91	
50m	31.59	100m	1:07.90 36.31	150m 1:46.47 38.57	200m 2:24.79 38.32	250m 3:07.94 43.15	300m 3:51.82 43.88	35UM 4:28.U5	34.47		
13	1	3	MARKV	ARDT Margaret		1 APR 2000	43.88 EST	0.70	5:05.08	19.47	
			36.07	39.56	38.70	44.84	45.44	36.05	34.35	40.04	
14 50m	31.02	4 100m	1:08.34 37.32	150m 1:48.13	200m 2:26.57	16 OCT 2000 250m 3:11.35	300m 3:54.68 45.44 FIN 300m 3:56.21 44.86 BLR 300m 3:56.11	0.81 350m 4:32.33	5:05.45	19.84	
15	2	, ο	37.32 7ELLAN	KEVICH Vasilisa	36.44	20 II IN 1000	44.00	0.74	5:06.08	20.47	
50m	30.92	100m	1:07.02 36.10	150m 1:45.97 38.95	200m 2:26.05 40.08	250m 3:09.93 43.88	300m 3:56.11 46.18	350m 4:31.76 35.65	34.32	20.47	
16	2	2 0	LILLMA	N Essi-maria		30 MAY 2000		0.83	5:06.10	20.49	
	32.63		1:11.00 38.37	150m 1:50.26 39.26	200m 2:29.38 39.12	250m 3:11.55 42.17	300m 3:54.81 43.26	350m 4:31.19 36.38	34.91		
17	3	3 1	GOMES	AZEVEDO Mada	lena	8 FEB 1999	POR	0.74	5:07.14	21.53	
50m	31.45	100m	1:09.75	150m 1:50.07	200m 2:29.26	250m 3:13.63	300m 3:59.34	350m 4:33.68	33.46		
18				40.32 ISCA CABRAL M		44.37 9 AUG 2000		34.34 0.86	33.46 5:08.32	22.71	
50m	31.10	100m	1:07.18 36.08	150m 1:46.43 39.25	200m 2:25.37 38.94	250m 3:10.80 45.43	300m 3:57.74 46.94	350m 4:33.50 35.76	34.82		

Timing and Results provided by TISSOT



SWW054900_74A 1.0















Page 1 of 2



TUE 23 JUN 2015 10:59

Swimming

Üzgüçülük

Women's 400m Individual Medley

Qadınlar 400 metr Individual Medley

Heats

seçmə yarışlar



Results Summary

EVENT NUMBER 7

Heats

Rank	Heat	Lane	Name			Date of Birth	NOC Code	R.T.	Time	Time Behind
19	1	5	BAGUL	EY Katie		8 MAR 2000	IRL	0.92	5:15.60	29.99
50m 3	32.56	100m	1:09.20	150m 1:50.59	200m 2:30.32	250m 3:16.97	300m 4:03.91	350m 4:39.98		
			36.64	41.39	39.73	46.65	46.94	36.07	35.62	
20	3	0	KUDAK	(O Tetiana		22 MAR 2000	UKR	0.86	5:16.70	31.09
50m 3	31.30	100m	1:08.30	150m 1:50.50	200m 2:32.36	250m 3:15.81	300m 3:59.94	350m 4:38.96		
			37.00	42.20	41.86	43.45	44.13	39.02	37.74	
	3	2	SZTAN	KOVICS Dora		8 MAR 1999	HUN		DNS	

LEGEND

DNS Did not start

Qualified for the next phase

ER European record R.T. Reaction time

G GenderWJ World Junior record

GR European Games Record

WR World record

SWW054900_74A 1.0

















TUE 23 JUN 2015 11:20

Swimming Üzgüçülük

Ozgaçalak

Men's 200m Breaststroke

Kişilər 200 metr bras

Heats

seçmə yarışlar



Results Summary

EVENT NUMBER 8

	Record		Splits		Name	NOC Code	Location	Date
WR	2:07.01	29.16	1:01.72	1:34.78	YAMAGUCHI Akihiro	JPN	Gifu (JPN)	15 SEP 2012
ER	2:07.23	29.35	1:02.54	1:34.87	GYURTA Daniel	HUN	Barcelona (ESP)	2 AUG 2013
WJ	2:10.23				WATANABE Ippei	JPN	Tokyo (JPN)	22 JUN 2014

Heats

Rank	Heat	Lane	Name	Date of Birth	NOC Code	R.T.	50m	100m	150m	Time	Time Behind
1	4	4	CHUPKOV Anton	22 FEB 1997	RUS	0.70	30.98	1:04.45	1:38.03 33.58	2:11.52 33.49	GR Q
2	4	5	DAVIES Luke	14 JAN 1997	GBR	0.78	30.33	1:04.41	1:38.55 34.14	2:12.75 34.20	1.23 Q
3	2	4	MORDASHEV Kirill	8 MAY 1998	RUS	0.68	30.82	1:04.09 G 33.27		2:13.20 34.52	1.68 Q
4	3	4	GRIGOREV Arkadii	21 JUN 1998	RUS	0.68	31.41	1:04.81 33.40	1:39.58 34.77	2:14.29 34.71	2.77
5	4	3	SUCHKOV Egor	3 JUN 1997	RUS	0.70	31.06	1:05.17 34.11	1:39.56 34.39	2:14.58 35.02	3.06
6	3	5	ATTWOOD Charlie	16 AUG 1997	GBR	0.82	29.92	1:04.46 34.54	1:39.53 35.07	2:14.78 35.25	3.26 Q
7	2	5	CAERTS Basten	27 OCT 1997	BEL	0.66	29.88 G	1:04.35 34.47	1:39.79 35.44	2:15.47 35.68	3.95 Q
8	3	2	GLADISHEV Iliya	13 SEP 1997	ISR	0.68	30.84	1:05.70 34.86	1:40.44 34.74	2:16.78 36.34	5.26 Q
9	3	3	LAEUFFER Jacques	4 DEC 1997	SUI	0.68	30.61	1:04.96 34.35	1:40.44 35.48	2:17.00 36.56	5.48 Q
10	2	3	MERETSOLIAS Konstantinos	23 AUG 1998	GRE	0.72	30.92	1:05.95 35.03	1:41.59 35.64	2:17.06 35.47	5.54 Q
11	3	6	SIDLAUSKAS Andrius	6 APR 1997	LTU	0.72	30.31	1:05.54 35.23	1:41.94 36.40	2:17.37 35.43	5.85 Q
12	4	6	BOBROVS Daniils	8 OCT 1997	LAT	0.68	30.68	1:05.63 34.95	1:41.43 35.80	2:17.47 36.04	5.95 Q
13	4	2	ARENTEWICZ Jacek Janusz	25 JAN 1997	POL	0.75	31.17	1:05.72 34.55	1:41.03 35.31	2:17.77 36.74	6.25 Q
14	3	7	ROTHBAUER Christopher	29 JAN 1998	AUT	0.76	31.48	1:07.33 35.85	1:43.17 35.84	2:18.12 34.95	6.60 Q
15	4	7	GRIGALIUNAS Paulius	9 JUN 1997	LTU	0.64	31.06	1:06.25 35.19	1:42.25 36.00	2:18.20 35.95	6.68 Q
16	2	2	KUTASI Mate	14 JUL 1998	HUN	0.70	31.46	1:06.81 35.35	1:42.61 35.80	2:19.23 36.62	7.71 Q
17	4	8	JELTYAKOV Anton	6 NOV 1997	AZE	0.71	31.14	1:06.74 35.60	1:42.68 35.94	2:19.38 36.70	7.86 Q
18	2		HITZINGER Dominik Thomas	12 MAY 1997	AUT	0.77	31.57	1:07.36 35.79	1:43.88 36.52	2:19.72 35.84	8.20 ?
18	3		MIKSI Richard	12 APR 1998	HUN	0.68	31.57	1:06.94 35.37	1:43.39 36.45	2:19.72 36.33	8.20 ?
20	2		SCHMIDT Leo	15 SEP 1997	GER	0.71	31.22	1:06.73 35.51	1:42.99 36.26	2:20.05 37.06	8.53
21	3		PRAKOPAU Anton	10 DEC 1997	BLR	0.70	30.96	1:06.09 35.13	1:41.88 35.79	2:20.09 38.21	8.57
22	4		BJERG Tobias	21 APR 1998	DEN	0.68	31.15	1:06.57 35.42	1:42.23 35.66	2:20.12 37.89	8.60
23	4		PERNER Nico	22 AUG 1998	GER	0.72	30.49	1:05.87 35.38	1:42.50 36.63	2:20.14 37.64	8.62
24	3		MAZINTAS Edvinas	23 JUL 1997	LTU	0.66	31.14	1:07.06 35.92	1:44.19 37.13	2:21.19 37.00	9.67
25	2	1	STEINLAND Mads Henry	15 JAN 1997	NOR	0.67	31.55	1:07.32 35.77	1:44.06 36.74	2:21.87 37.81	10.35





SWM032900_74A 1.0

















TUE 23 JUN 2015 11:20

Swimming Üzgüçülük

Men's 200m Breaststroke

Kişilər 200 metr bras

Heats

seçmə yarışlar



Results Summary

EVENT NUMBER 8

Heats

Rank	Heat	Lane	Name	Date of Birth	NOC Code	R.T.	50m	100m	150m	Time	Time Behind	
26	2	0	PROSKURA Ihor	27 APR 1997	UKR	0.77	32.60	1:08.34 35.74	1:44.33 35.99	2:21.99 37.66	10.47	
27	4	0	POGGIO Federico	24 APR 1998	ITA	0.75	31.69	1:07.76 36.07	1:45.02 37.26	2:23.33 38.31	11.81	
28	3	9	WIDERBERG Teodor	8 JUL 1998	SWE	0.72	31.93	1:07.80 35.87	1:43.82 36.02	2:23.75 39.93	12.23	
29	2	9	TSENKOV Matthew	15 MAY 1997	BUL	0.72	32.05	1:08.31 36.26	1:46.03 37.72	2:25.69 39.66	14.17	
30	1	4	MOORE Andrew	10 JAN 1998	IRL	0.69	32.47	1:09.93 37.46	1:48.51 38.58	2:26.16 37.65	14.64	
31	1	3	KURKIN Yevgen	4 JAN 1998	UKR	0.69	32.06 G	1:10.31 38.25	1:48.89 38.58	2:26.39 37.50	14.87	
32	2	8	SPAHN Nico	15 JAN 1997	SUI	0.80	31.50	1:07.70 36.20	1:46.58 38.88	2:26.99 40.41	15.47	
33	1	5	AKAVANTSEV Maksim	16 SEP 1998	EST	0.61	32.21	1:09.79 G 37.58	1:50.17 40.38	2:30.07 39.90	18.55	

LEGEND

ER European record

R.T. Reaction time

G WJ

World Junior record

GR European Games Record

WR World record

Q Qualified for the next phase ?

Involved in swim-off



SWM032900_74A 1.0

















TUE 23 JUN 2015 11:35

Swimming Üzgüçülük

Women's 200m Backstroke Qadınlar 200 metr arxası üstə üzmə

Heats

seçmə yarışlar



Results Summary

EVENT NUMBER 9

	Record		Splits		Name	NOC Code	Location	Date
WR	2:04.06	29.53	1:00.50	1:32.16	FRANKLIN Melissa	USA	London (GBR)	3 AUG 2012
ER	2:04.94	30.23	1:02.21	1:33.58	ZUEVA Anastasia	RUS	Rome (ITA)	1 AUG 2009
WJ	2:07.29	30.12	1:02.13	1:34.52	USTINOVA Daria	RUS	Moscow (RUS)	20 APR 2015

Heats

Rank	Heat	Lane	Name	Date of Birth	NOC Code	R.T.	50m	100m	150m	Time	Time Behind
1	3	5	WOLTERS Maxine	25 MAY 1999	GER	0.65	30.70 G	1:03.86 G 33.16	1:37.80 33.94	2:11.93 34.13	GR Q
2	3	4	EGOROVA Polina	25 FEB 2000	RUS	0.59	30.84	1:04.11 33.27	1:38.52 34.41	2:13.83 35.31	1.90 Q
3	2	4	ROSSI Martina	7 NOV 2000	ITA	0.67	31.48	1:05.47 G 33.99		2:14.84 34.44	2.91 Q
4	4	4	RAMATELLI Giulia	9 SEP 2000	ITA	0.68	32.19	1:06.16 33.97	1:41.38 35.22	2:15.82 34.44	3.89 Q
5	2	5	KOLESNYKOVA Maryna	15 FEB 2000	UKR	0.64	31.46 G		1:41.52	2:16.51 34.99	4.58 Q
6	4	3	MATYASOVSZKY Dalma	23 MAR 1999	HUN	0.79	32.18	1:06.75	1:42.20 35.45	2:16.73 34.53	4.80 Q
7	3	6	DOBOS Dorottya	14 JUL 2000	HUN	0.72	31.47	1:05.44	1:41.52 36.08	2:18.03 36.51	6.10 Q
8	2	6	BERNAT Gabriela	17 AUG 1999	POL	0.72	32.20	1:07.81 35.61	1:43.83 36.02	2:18.59 34.76	6.66 Q
9	4	6	SACHA Ioanna	22 JUN 1999	GRE	0.68	31.87	1:06.42	1:42.48	2:18.66 36.18	6.73 Q
10	4	5	SHERWIN Rebecca	14 JUN 2000	GBR	0.67	31.49	1:05.70 34.21	1:41.95 36.25	2:18.86 36.91	6.93 Q
11	4	7	RASHID TAGHIPOUR Sara	24 FEB 1999	AUT	0.70	32.75	1:07.68 34.93	1:43.51 35.83	2:18.95 35.44	7.02 Q
12	3	3	TJONK Iris	13 APR 2000	NED	0.69	31.53	1:06.33 34.80	1:43.07 36.74	2:19.34 36.27	7.41 Q
13	2	1	ROSVALL Hanna	10 FEB 2000	SWE	0.78	32.28	1:07.23 34.95	1:43.24 36.01	2:19.41 36.17	7.48 Q
14	3	2	AUGENSTEIN Jana	16 JUN 1999	GER	0.77	32.65	1:08.06 35.41	1:44.10 36.04	2:19.82 35.72	7.89 Q
15	2	3	TIENSTRA Marieke	3 MAY 1999	NED	0.80	31.61	1:06.99 35.38	1:43.62 36.63	2:19.84 36.22	7.91 Q
16	4	8	van den BOSSCHE Eline	10 JUN 1999	LUX	0.62	32.15	1:07.86 35.71	1:43.81 35.95	2:19.97 36.16	8.04 Q
17	3	7	GUS Julia Zuzanna	11 OCT 1999	POL	0.79	32.97	1:08.69 35.72	1:45.14 36.45	2:19.99 34.85	8.06
18	4	1	KRISTAN Gaja	26 AUG 1999	SLO	0.71	33.39	1:08.37 34.98	1:44.14 35.77	2:20.08 35.94	8.15
19	3	8	BOON Jasmijn	27 MAY 2000	NED	0.68	32.81	1:08.30 35.49	1:45.07 36.77	2:20.91 35.84	8.98
20	4	0	BOKAN Margaryta	1 APR 2000	UKR	0.68	32.20	1:08.04 35.84	1:45.01 36.97	2:21.31 36.30	9.38
21	2	2	HILL Danielle	27 SEP 1999	IRL	0.66	31.50	1:06.29 34.79	1:43.72 37.43	2:21.41 37.69	9.48
22	2	7	TOMOVA Boyana	9 FEB 1999	BUL	0.68	32.30	1:08.20 35.90	1:45.40 37.20	2:21.87 36.47	9.94
23	2	8	BIERRE Victoria	23 AUG 2000	DEN	0.65	32.20	1:07.83 35.63	1:45.30 37.47	2:24.05 38.75	12.12
24	2	9	MAZNYTSKA Vladyslava	24 JAN 2000	UKR	0.72	32.75	1:08.65 35.90	1:46.47 37.82	2:24.14 37.67	12.21
25	3	1	DOUHAL Darya	15 AUG 2000	BLR	0.68	33.14	1:09.36 36.22	1:46.60 37.24	2:24.17 37.57	12.24





SWW042900_74A 1.0

















TUE 23 JUN 2015 11:35

Swimming Üzgüçülük

Women's 200m Backstroke Qadınlar 200 metr arxası üstə üzmə

Heats

seçmə yarışlar



Results Summary

EVENT NUMBER 9

Heats

Rank	Heat	Lane	Name	Date of Birth	NOC Code	R.T.	50m	100m	150m	Time	Time Behind	
26	3	0	AYARCI Melek	21 FEB 1999	FIN	0.71	33.36	1:09.72 36.36	1:46.70 36.98	2:24.28 37.58	12.35	
27	3	9	JOENSEN Signhild	14 NOV 2000	LEN	0.67	32.87	1:09.40 36.53	1:47.51 38.11	2:25.14 37.63	13.21	
28	1	4	ANTOFT Maria	4 DEC 2000	LEN	0.66	33.98	1:11.34 37.36	1:49.58	2:26.54 36.96	14.61	
29	2	0	TRNKOVA Michaela	13 JUL 1999	CZE	0.60	33.26	1:10.20 36.94	1:48.56	2:26.56 38.00	14.63	
30	4	9	BAIKOVA Arina	21 SEP 2000	LAT	0.65	32.65	1:09.82 37.17	1:48.51 38.69	2:28.08 39.57	16.15	
31	4	2	SCHOLLMAYER Ava	8 MAY 1999	SLO	0.69	32.65	1:08.73 36.08	1:47.61 38.88	2:28.16 40.55	16.23	
32	1	6	MEDOSEVIC Lamija	14 OCT 2000	BIH	0.74	33.72	1:11.12 37.40	1:50.67 39.55	2:29.59 38.92	17.66	
33	1	3	STISYUK Yuliya	11 SEP 2000	AZE	0.71	34.64	1:12.11 37.47	1:51.32 39.21	2:30.06 38.74	18.13	
34	1	5	KULBACIAUSKAITE Meda	17 JAN 2000	LTU	0.71	32.98 G	1:10.40 G 37.42	1:50.68 40.28	2:30.46 39.78	18.53	

LEGEND

ER European record R.T. Reaction time

WJ World Junior record

GR European Games Record

WR World record

Qualified for the next phase







G













TUE 23 JUN 2015 11:52

Swimming Üzgüçülük

Men's 4 x 100m Freestyle Relay

Kişilərin 4 x 100m sərbəst üsulla estafet yarışı

Heats

seçmə yarışlar



Results Summary

EVENT NUMBER 10

	Record		Splits		NOC (Relay)	Location	Date
WR	3:08.24	47.51	1:34.53	2:22.18	USA - United States	Beijing (CHN)	11 AUG 2008
ER	3:08.32	47.91	1:34.96	2:21.59	FRA - France	Beijing (CHN)	11 AUG 2008
WJ	3:16.96				Target Time		31 MAR 2014

Heats

nk	Heat	Lane	NOC / Name	R.T.	50m	100m	Time	Time Behind
1	1	4	UKR - Ukraine				3:21.52	GR
			PEREPELYTSIA Vladyslav	0.72	24.30	51.07 G	51.07	Q
			DENYSENKO Ivan	0.15	23.70	51.17	1:42.24	
			OHNOV Viacheslav	0.34	23.87	49.88	2:32.12	
			SHEVTSOV Serhii	0.24	23.75	49.40	3:21.52	
2	1	3	ITA - Italy				3:21.97	0.45 Q
			FRIGO Manuel	0.65	24.49	51.37	51.37	
			MIRESSI Alessandro	0.56	23.49	50.00	1:41.37	
			VENDRAME Ivano	0.14	23.92	50.23	2:31.60	
			IZZO Giovanni	0.28	23.79	50.37	3:21.97	
3	1	5	RUS - Russian Federation				3:23.08	1.56 Q
			GUTMANN Georg	0.76	23.96 G	51.61	51.61	
			SUDAKOV Sergei	0.44	24.44	50.89	1:42.50	
			STEPANOV Elisei	0.33	23.76	50.12	2:32.62	
			SHADRIN Igor	0.40	23.96	50.46	3:23.08	
4	2	3	GER - Germany				3:23.59	2.07 Q
•	_		HENTSCHEL Paul	0.82	24.90	51.09	51.09	2.0.
			FORSTENHAEUSLER Maximilian	0.40	24.58	51.59	1:42.68	
			WALTER Konstantin	0.22	23.77	50.23	2:32.91	
			LOHMAR Alexander	0.42	23.91	50.68	3:23.59	
5	2	6	GBR - Great Britain				3:24.45	2.93 Q
J	2	0	WALTON Martyn	0.73	24.70	50.96 G	50.96	2.93 Q
			SPEERS Daniel	0.73	24.70	51.67	1:42.63	
			FANNON Thomas	0.65	25.25	52.56	2:35.19	
			SCOTT Duncan	0.26	23.59	49.26	3:24.45	
•	0	-		0.20	23.39	43.20		0.40.
6	2	/	BEL - Belgium	0.00	04.07	E4 0E	3:24.71	3.19 Q
			THIJS Thomas	0.96	24.97	51.35	51.35	
			VANGOETSENHOVEN Dries	0.37	24.33	51.77	1:43.12	
			BORISAVI JEVIC Alexie	0.32	24.85	51.11	2:34.23	
			BORISAVLJEVIC Alexis	0.34	24.16	50.48	3:24.71	
7	2	1	POL - Poland		0.4 = :	= 4 = -	3:25.64	4.12 Q
			BRZUS Michal	0.62	24.51	51.78	51.78	
			GOSIENIECKI Juliusz	0.34	24.40	51.51	1:43.29	
			ARNDT Mateusz Michal	0.37	24.86	51.42	2:34.71	
			CHUDY Michal	0.32	24.39	50.93	3:25.64	
8	1	2	CRO - Croatia				3:26.20	4.68 Q
			BLASKOVIC Bruno	0.74	24.29	51.60	51.60	
			MILJENIC Nikola	0.24	24.04	51.37	1:42.97	
			LUCEV Ante	0.39	24.07	51.46	2:34.43	
			KOMLENIC Kristian	0.40	24.27	51.77	3:26.20	
9	2	2	EST - Estonia				3:27.40	5.88
			ZAITSEV Daniel	0.62	24.71	51.77	51.77	
			SIIM Cevin	0.31	24.37	51.16	1:42.93	
			GUSSEV Andrei	0.24	24.98	53.02	2:35.95	
			TSERNOSEV Nikita	0.03	23.65	51.45	3:27.40	





SWM411900_74B 1.0

















TUE 23 JUN 2015 11:52

Swimming

Üzgüçülük

Men's 4 x 100m Freestyle Relay Kişilərin 4 x 100m sərbəst üsulla estafet yarışı

Heats seçmə yarışlar



Results Summary

EVENT NUMBER 10

Heats

Rank	Heat	Lane	NOC / Name	R.T.	50m	100m	Time	Time Behind
10	2	8	ISR - Israel				3:28.35	6.83
			KALONTAROV Ziv	0.64	25.10	51.35	51.35	
			SHPERKIN Mark	0.30	24.66	51.46	1:42.81	
			HAVIV Amir	0.14	25.08	52.82	2:35.63	
			DOTAN Idan	0.24	24.58	52.72	3:28.35	
11	1	6	TUR - Turkey				3:29.10	7.58
			GEZMIS Erge Can	0.72	24.89	51.84	51.84	
			OZCAN Kaan	0.42	25.03	51.82	1:43.66	
			ALKAN Samet	0.25	24.60	52.18	2:35.84	
			HAKAN Batuhan	0.45	25.53	53.26	3:29.10	
12	2	4	SUI - Switzerland				3:29.38	7.86
			PETIGNAT Olivier	0.64	25.00	52.91	52.91	
			LEUTHARD Manuel	0.18	24.37	51.68	1:44.59	
			MOZZINI VELLEN Andrea	0.20	24.35	52.23	2:36.82	
			REMUND Cla	0.07	25.16	52.56	3:29.38	
13	1	1	ROU - Romania				3:32.69	11.17
			GLINTA Robert	0.69	24.54	51.14	51.14	
			PETRE Bogdan	0.32	25.79	54.63	1:45.77	
			SCARLAT Bogdan	0.56	26.20	54.63	2:40.40	
			SONOC Gabriel	0.36	25.07	52.29	3:32.69	
14	2	5	AZE - Azerbaijan				3:37.06	15.54
			ANDRIANOV Ivan	0.78	25.45	52.74	52.74	
			FAZEKAS Dorian	0.40	25.25	53.29	1:46.03	
			JAFAROV Kamran	0.44	26.81	56.72	2:42.75	
			KALMINSKIY Qrigoriy	0.71	26.01	54.31	3:37.06	
	1	7	NOR - Norway				DSQ	
			ROEDLAND Marius	0.72	25.16	51.30	51.30	
			BOEEN Sigurd	0.21	24.82	51.90	1:43.20	
			BJELLAND Eivind	-0.11				
			FLOEGSTAD Ole-mikal	0.11				

LEGEND

DSQ Disqualified Qualified for the next phase ER European record R.T. Reaction time

G WJ World Junior record

GR European Games Record

WR World record



SWM411900_74B 1.0

















TUE 23 JUN 2015 12:02

Swimming

Üzgüçülük

Women's 4x100m Freestyle Relay

Qadınların 4 x 100m sərbəst üsulla estafet yarışı



seçmə yarışlar




Results Summary

EVENT NUMBER 11

	Record		Splits		NOC (Relay)	Location	Date
WR	3:30.98	53.15	1:45.91	2:38.82	AUS - Australia	Glasgow (GBR)	24 JUL 2014
ER	3:31.72	53.61	1:45.91	2:38.94	NED - Netherlands	Rome (ITA)	26 JUL 2009
WJ	3:40.14	55.66	1:50.66	2:45.12	USA - United States	Kihei, Maui (USA)	29 AUG 2014

Heats

nk	Heat	Lane	NOC / Name	R.T.	50m	100m	Time	Time Behind
1	2	4	RUS - Russian Federation				3:47.65	GR
			BUINAIA Vasilissa	0.67	27.30	56.85	56.85	Q
			EGOROVA Polina	0.60	27.48	57.04	1:53.89	
			CHERNIATINA Olesia	0.31	26.99	56.77	2:50.66	
			KIRPICHNIKOVA Anastasiia	0.42	27.62	56.99	3:47.65	
2	2	6	NED - Netherlands				3:47.75	0.10 Q
			SCHRAVESANDE Pien	0.68	27.83	57.43	57.43	
			JANSSEN Frederique	0.40	27.21	56.80	1:54.23	
			WIJKHUIJS Josien	0.39	27.30	57.13	2:51.36	
			van ENGELEN Laura	0.44	27.06	56.39	3:47.75	
3	1	3	GBR - Great Britain				3:50.03	2.38 Q
			DEAKIN Darcy	0.74	27.73	57.32	57.32	
			FEATHERSTONE Hannah	0.64	27.94	57.22	1:54.54	
			CROMPTON Madeleine	0.65	27.54	57.67	2:52.21	
			HIBBOTT Holly	0.33	27.93	57.82	3:50.03	
4	2	3	GER - Germany			-	3:51.39	3.74 Q
-	_	3	TESCH Josephine	0.77	27.63	56.92	56.92	U.77 W
			NEUBERT Lia	0.32	28.29	59.47	1:56.39	
			ZINNECKER Jana	0.35	27.53	57.70	2:54.09	
			GOTTWALD Katrin	0.32	27.38	57.30	3:51.39	
5	1	6	FIN - Finland	0.02	21.00	000	3:51.69	4.04 Q
3	1	O	MORT Roosa	0.67	27.39	57.52	57.52	4.04 Q
			KALLIO Eveliina	0.67	27.39	57.52 58.42	1:55.94	
			NENONEN Sohvi	0.49	27.79	58.17	2:54.11	
			KANERVO Reetta	0.49	27.24	57.58	3:51.69	
				0.19	27.14	37.30		
6	1	2	POL - Poland	0.70	07.00	50.04	3:53.99	6.34 Q
			NIEWIADOMSKA Adrianna Marianna	0.79	27.98	58.84	58.84	
			FRYCKOWSKA Natalia	0.18	27.78	58.49	1:57.33	
			ROGOWSKA Katarzyna	0.29	28.61	59.92	2:57.25	
			ROMAN Magdalena Paula	0.10	26.98	56.74	3:53.99	
7	1	4	DEN - Denmark				3:54.18	6.53 Q
			GANTRIIS Emily	0.68	27.65	58.20	58.20	
			BRO Signe	0.22	27.79	58.58	1:56.78	
			HOLM Josephine	0.23	27.86	58.22	2:55.00	
			KJOENGERSKOV Trine	0.11	28.30	59.18	3:54.18	
8	2	2	AUT - Austria				3:55.80	8.15 Q
			HECHENBICHLER Caroline	0.69	28.00	57.97	57.97	
			UHL Esther	0.10	28.40	1:00.02	1:57.99	
			ROTT Cornelia	0.29	28.53	59.35	2:57.34	
			OPATRIL Lena	0.34	28.14	58.46	3:55.80	
9	1	5	TUR - Turkey				3:57.23	9.58
			ERTAN Almina Simla	0.71	28.26	1:00.11	1:00.11	
			ELIGUL Sezin	0.15	27.85	58.35	1:58.46	
			OZKAN Yuksel Deniz	0.48	28.65	59.83	2:58.29	
			ODABASI Zeynep	0.52	28.24	58.94	3:57.23	





SWW411900_74B 1.0

















TUE 23 JUN 2015 12:02

Swimming

Üzgüçülük

Women's 4x100m Freestyle Relay

Qadınların 4 x 100m sərbəst üsulla estafet yarışı



seçmə yarışlar



Results Summary

EVENT NUMBER 11

Heats

Time Behind
12.96
15.05

LEGEND

ER European recordWJ World Junior record

GR European Games RecordWR World record

Q Qualified for the next phase

R.T. Reaction time

SWW411900_74B 1.0

















TUE 23 JUN 2015 17:30

Swimming Üzgüçülük

Women's 50m Breaststroke

Qadınlar 50 metr bras

Semifinals

yarımfinal yarışları



Results Summary

EVENT NUMBER 1

	Record	Name	NOC Code	Location	Date
WR	29.48	MEILUTYTE Ruta	LTU	Barcelona (ESP)	3 AUG 2013
ER	29.48	MEILUTYTE Ruta	LTU	Barcelona (ESP)	3 AUG 2013
WJ	29.86	Target Time			27 AUG 2013
GR	31.84	ASTASHKINA Maria	RUS	Baku (AZE)	23 JUN 2015

Semifinals

Rank	Heat	Lane	Name	Date of Birth	NOC Code	R.T.	Time	Time Behind	
1	2	4	ASTASHKINA Maria	5 APR 1999	RUS	0.69	31.47		Q GR
2	2	5	KELSCH Laura	1 JUL 1999	GER	0.70	31.94	0.47	Q
3	1	4	SAMANCI Gulsen Beste	21 FEB 2000	TUR	0.69	31.98	0.51	Q
4	1	5	HERVE Nolwenn	16 MAR 1999	FRA	0.78	32.07	0.60	Q
5	2	2	BLACK Layla	2 AUG 2000	GBR	0.69	32.30	0.83	q
6	1	3	VERONA Giulia	22 JAN 1999	ITA	0.74	32.37	0.90	q
7	2	6	SELEIKAITE Agne	6 FEB 2000	LTU	0.64	32.40	0.93	q
8	2	7	VOVK Tara	15 FEB 2000	SLO	0.73	32.42	0.95	q
9	2	3	PEDERSEN Josefine	17 MAY 1999	DEN	0.69	32.44	0.97	
10	1	2	KOLIDZEJA Dana	28 APR 1999	LAT	0.67	32.45	0.98	
11	1	7	CHIKUNOVA Daria	12 APR 1999	RUS	0.70	32.47	1.00	
12	1	6	CAIN Emma	8 AUG 1999	GBR	0.70	32.64	1.17	
13	1	8	SCHOUTEN Tes	31 DEC 2000	NED	0.78	32.90	1.43	
13	2	1	BRAATHEN Ariel	28 MAY 1999	NOR	0.61	32.90	1.43	
15	1	1	McSHARRY Mona	21 AUG 2000	IRL	0.73	33.00	1.53	
15	2	8	GARCIA ESTRELLA Paula	1 FEB 1999	ESP	0.69	33.00	1.53	

LEGEND

ER European record

R.T. Reaction time

GR European Games Record WJ World Junior record

Qualified for the next phase

WR World record Qualified for the next phase





SWW030200_74A 1.0

















TUE 23 JUN 2015 17:37

Swimming Üzgüçülük

Ozgaçalak

Men's 50m Butterfly Kişilər 50 metr batterflay

Semifinals

yarımfinal yarışları





Results Summary

EVENT NUMBER 2

	Record	Name	NOC Code	Location	Date
WR	22.43	MUNOZ PEREZ Rafael	ESP	Malaga (ESP)	5 APR 2009
ER	22.43	MUNOZ PEREZ Rafael	ESP	Malaga (ESP)	5 APR 2009
WJ	23.61	Target Time			11 JUL 2008
GR	24.10	SHEVLIAKOV Roman	RUS	Baku (AZE)	23 JUN 2015


Semifinals

Rank	Heat	Lane	Name	Date of Birth	NOC Code	R.T.	Time	Time Behind	
1	1	5	KHLOPTSOV Andrii	10 DEC 1998	UKR	0.69	23.90		Q GR
2	1	4	BLASKOVIC Bruno	2 AUG 1998	CRO	0.69	23.95	0.05	Q
3	1	3	CHUDY Michal	21 JUN 1997	POL	0.66	23.98	0.08	q
4	2	5	PAKHOMOV Daniil	5 AUG 1998	RUS	0.65	24.07	0.17	Q
5	2	4	SHEVLIAKOV Roman	26 AUG 1998	RUS	0.69	24.11	0.21	Q
6	1	6	LOZANO MATEOS Alberto	18 AUG 1998	ESP	0.63	24.18	0.28	q
7	2	6	SENDYK Pawel	24 MAY 1997	POL	0.68	24.19	0.29	q
8	2	1	PESOCKIS Arturs	27 NOV 1997	LAT	0.64	24.37	0.47	q
9	2	8	BARON Kirill	6 JAN 1997	ISR	0.62	24.39	0.49	
10	2	2	ZAITSEV Daniel	13 DEC 1997	EST	0.64	24.43	0.53	
10	2	7	MAKELA Niko	27 DEC 1998	FIN	0.64	24.43	0.53	
12	1	7	ROEDLAND Marius	29 MAY 1997	NOR	0.71	24.51	0.61	
13	1	2	CHERUTI Meiron	19 OCT 1997	ISR	0.67	24.53	0.63	
14	2	3	SHEVTSOV Serhii	29 JUN 1998	UKR	0.69	24.54	0.64	
15	1	8	VANGOETSENHOVEN Dries	8 JUL 1997	BEL	0.68	24.73	0.83	
16	1	1	MILCEVIC Filip	25 JUL 1997	AUT	0.67	24.74	0.84	

LEGEND

ER European record GR European Games Record q Qualified for the next phase R.T. Reaction time WJ World Junior record WR World record

Reserve 1 swam because SAKCI Huseyin Emre (TUR) did not show.





SWM020200_74A 2.0

















TUE 23 JUN 2015 17:43

Swimming

Üzgüçülük

Women's 400m Individual Medley

Qadınlar 400 metr Individual Medley

Final final yarışı



Results

EVENT NUMBER 7

	Record		Splits		Name	NOC Code	Location	Date
WR	4:28.43	1:02.19	2:11.73	3:29.75	YE Shiwen	CHN	London (GBR)	28 JUL 2012
ER	4:30.31	1:01.61	2:09.29	3:28.81	HOSSZU Katinka	HUN	Rome (ITA)	2 AUG 2009
WJ	4:37.89	1:02.54	2:13.23	3:33.72	OVERHOLT Emily	CAN	Glasgow (GBR)	24 JUL 2014
GR	4:45.61	1:01.95	2:17.33	3:37.49	WOOD Abbie	GBR	Baku (AZE)	23 JUN 2015

Final

Rank La	ne Name	NOC Code	R	.T. Time	Time Behind
1	4 WOOD Abbie	GBR	0.	77 4:41.97	GR
50m (1) 29.45	100m (1) 1:01.82 G150m (2) 1:39.62 32.37 37.80	200m (3) 2:17.00 250m (2) 2:56.25 37.38 39.25	300m (1) 3:35.36 350m (1) 39.11	4:08.99 33.63 32.98	
2	5 CUSINATO Ilaria	ITA	0.	79 4:44.01	2.04
50m (3) 29.88	100m (2) 1:03.61 150m (1) 1:39.54 33.73 35.93	200m (1) 2:15.10 250m (1) 2:56.12 35.56 41.02	300m (2) 3:37.45 350m (2) 41.33	4:10.97 33.52 33.04	
3	6 CREVAR Anja	SRB	0.	81 4:45.84	3.87
50m (4) 30.16	100m (3) 1:04.63 150m (3) 1:40.84 34.47 36.21	200m (2) 2:16.31 250m (3) 2:57.14 35.47 40.83	300m (3) 3:39.05 350m (3) 41.91	4:13.00 33.95 32.84	
4	3 COATES Georgia	GBR	0.	80 4:46.52	4.55
50m (5) 30.53	100m (5) 1:05.46 150m (6) 1:44.55 34.93 39.09	200m (6) 2:21.85 250m (5) 3:01.72 37.30 39.87	300m (4) 3:41.51 350m (4) 39.79	4:14.97 33.46 31.55	
5	7 FRANCESCHI Sara	ITA	0.	80 4:49.38	7.41
50m (8) 31.55	100m (7) 1:07.60 150m (5) 1:44.13 36.05 36.53	200m (4) 2:20.83 250m (4) 3:01.66 36.70 40.83	300m (5) 3:43.10 350m (5) 41.44	4:16.51 33.41 32.87	
6	1 KRIVONOGOVA Irina	RUS	0.	66 4:54.09	12.12
50m (2) 29.77	100m (4) 1:05.23 150m (4) 1:44.05 35.46 38.82	200m (5) 2:21.18 250m (6) 3:04.12 37.13 42.94	300m (6) 3:47.58 350m (6) 43.46	4:21.55 33.97 32.54	
7	2 GORIS Lotte	BEL	0.	80 4:54.48	12.51
50m (7) 31.08	100m (8) 1:07.77 150m (8) 1:47.05 36.69 39.28	200m (8) 2:24.93 250m (8) 3:07.12 37.88 42.19	300m (8) 3:49.33 350m (7) 42.21	4:22.64 33.31 31.84	
8	8 MARTI FERNANDEZ Laia	ESP	0.	66 4:56.59	14.62
50m (6) 30.87	100m (6) 1:06.70 150m (7) 1:45.38 35.83 38.68	200m (7) 2:23.32 250m (7) 3:05.43 37.94 42.11	300m (7) 3:48.24 350m (8) 42.81	4:23.18 34.94 33.41	

LEGEND

ER European record WJ World Junior record G Gender WR World record

GR European Games Record

R.T. Reaction time



SWW054101_73A1 1.0

















TUE 23 JUN 2015 17:43

Swimming

Üzgüçülük

Women's 400m Individual Medley

Qadınlar 400 metr Individual Medley

Final final yarışı



Results

EVENT NUMBER 7

	Record		Splits		Name	NOC Code	Location	Date
WR	4:28.43	1:02.19	2:11.73	3:29.75	YE Shiwen	CHN	London (GBR)	28 JUL 2012
ER	4:30.31	1:01.61	2:09.29	3:28.81	HOSSZU Katinka	HUN	Rome (ITA)	2 AUG 2009
WJ	4:37.89	1:02.54	2:13.23	3:33.72	OVERHOLT Emily	CAN	Glasgow (GBR)	24 JUL 2014
GR	4:45.61	1:01.95	2:17.33	3:37.49	WOOD Abbie	GBR	Baku (AZE)	23 JUN 2015

Final

Rank La	ne Name	NOC Code	R	.T. Time	Time Behind
1	4 WOOD Abbie	GBR	0.	77 4:41.97	GR
50m (1) 29.45	100m (1) 1:01.82 G150m (2) 1:39.62 32.37 37.80	200m (3) 2:17.00 250m (2) 2:56.25 37.38 39.25	300m (1) 3:35.36 350m (1) 39.11	4:08.99 33.63 32.98	
2	5 CUSINATO Ilaria	ITA	0.	79 4:44.01	2.04
50m (3) 29.88	100m (2) 1:03.61 150m (1) 1:39.54 33.73 35.93	200m (1) 2:15.10 250m (1) 2:56.12 35.56 41.02	300m (2) 3:37.45 350m (2) 41.33	4:10.97 33.52 33.04	
3	6 CREVAR Anja	SRB	0.	81 4:45.84	3.87
50m (4) 30.16	100m (3) 1:04.63 150m (3) 1:40.84 34.47 36.21	200m (2) 2:16.31 250m (3) 2:57.14 35.47 40.83	300m (3) 3:39.05 350m (3) 41.91	4:13.00 33.95 32.84	
4	3 COATES Georgia	GBR	0.	80 4:46.52	4.55
50m (5) 30.53	100m (5) 1:05.46 150m (6) 1:44.55 34.93 39.09	200m (6) 2:21.85 250m (5) 3:01.72 37.30 39.87	300m (4) 3:41.51 350m (4) 39.79	4:14.97 33.46 31.55	
5	7 FRANCESCHI Sara	ITA	0.	80 4:49.38	7.41
50m (8) 31.55	100m (7) 1:07.60 150m (5) 1:44.13 36.05 36.53	200m (4) 2:20.83 250m (4) 3:01.66 36.70 40.83	300m (5) 3:43.10 350m (5) 41.44	4:16.51 33.41 32.87	
6	1 KRIVONOGOVA Irina	RUS	0.	66 4:54.09	12.12
50m (2) 29.77	100m (4) 1:05.23 150m (4) 1:44.05 35.46 38.82	200m (5) 2:21.18 250m (6) 3:04.12 37.13 42.94	300m (6) 3:47.58 350m (6) 43.46	4:21.55 33.97 32.54	
7	2 GORIS Lotte	BEL	0.	80 4:54.48	12.51
50m (7) 31.08	100m (8) 1:07.77 150m (8) 1:47.05 36.69 39.28	200m (8) 2:24.93 250m (8) 3:07.12 37.88 42.19	300m (8) 3:49.33 350m (7) 42.21	4:22.64 33.31 31.84	
8	8 MARTI FERNANDEZ Laia	ESP	0.	66 4:56.59	14.62
50m (6) 30.87	100m (6) 1:06.70 150m (7) 1:45.38 35.83 38.68	200m (7) 2:23.32 250m (7) 3:05.43 37.94 42.11	300m (7) 3:48.24 350m (8) 42.81	4:23.18 34.94 33.41	

LEGEND

ER European record WJ World Junior record G Gender WR World record

GR European Games Record

R.T. Reaction time



SWW054101_73A1 1.0

















TUE 23 JUN 2015 17:52

Swimming Üzgüçülük

Men's 200m Breaststroke

Kişilər 200 metr bras

Semifinals

yarımfinal yarışları



Results Summary

EVENT NUMBER 8

	Record		Splits		Name	NOC Code	Location	Date
WR	2:07.01	29.16	1:01.72	1:34.78	YAMAGUCHI Akihiro	JPN	Gifu (JPN)	15 SEP 2012
ER	2:07.23	29.35	1:02.54	1:34.87	GYURTA Daniel	HUN	Barcelona (ESP)	2 AUG 2013
WJ	2:10.23				WATANABE Ippei	JPN	Tokyo (JPN)	22 JUN 2014
GR	2:11.52	30.98	1:04.45	1:38.03	CHUPKOV Anton	RUS	Baku (AZE)	23 JUN 2015

Semifinals

Rank	Heat	Lane	Name	Date of Birth	NOC Code	R.T.	50m	100m	150m	Time	Time Behind
1	2	4	CHUPKOV Anton	22 FEB	RUS	0.66	30.31	1:03.35 G	1:36.91	2:10.69	GR
				1997				33.04	33.56	33.78	Q
2	2	5	MORDASHEV Kirill	8 MAY	RUS	0.66	30.68	1:04.39	1:38.65	2:13.29	2.60 Q
				1998				33.71	34.26	34.64	
3	1	4	DAVIES Luke	14 JAN	GBR	0.75	30.33	1:04.84	1:39.53	2:13.45	2.76 Q
				1997				34.51	34.69	33.92	
4	2	7	ARENTEWICZ Jacek Janusz	25 JAN	POL	0.74	31.00	1:05.02	1:38.97	2:13.62	2.93 q
				1997				34.02	33.95	34.65	
5	2	3	CAERTS Basten	27 OCT	BEL	0.68	30.28	1:04.60	1:39.10	2:13.76	3.07 q
				1997				34.32	34.50	34.66	
6	1	5	ATTWOOD Charlie	16 AUG	GBR	0.84	30.19	1:04.31	1:39.39	2:14.75	4.06 Q
				1997				34.12	35.08	35.36	
7	1	6	MERETSOLIAS Konstantinos	23 AUG	GRE	0.68	30.77	1:05.22	1:39.96	2:15.24	4.55 q
				1998				34.45	34.74	35.28	
8	1	2	BOBROVS Daniils	8 OCT	LAT	0.69	31.58	1:06.50	1:41.86	2:16.00	5.31 q
				1997				34.92	35.36	34.14	
9	2	1	GRIGALIUNAS Paulius	9 JUN	LTU	0.64	30.99	1:05.73	1:41.02	2:16.39	5.70
				1997				34.74	35.29	35.37	
10	2	2	SIDLAUSKAS Andrius	6 APR	LTU	0.71	31.18	1:06.28	1:41.86	2:16.44	5.75
				1997				35.10	35.58	34.58	
11	2	6	LAEUFFER Jacques	4 DEC	SUI	0.68	30.54	1:05.06	1:40.61	2:16.89	6.20
				1997				34.52	35.55	36.28	
12	1	1	KUTASI Mate	14 JUL	HUN	0.70	31.74	1:06.65	1:42.07	2:17.56	6.87
				1998				34.91	35.42	35.49	
13	2	8	JELTYAKOV Anton	6 NOV	AZE	0.76	31.11	1:06.43	1:42.20	2:18.79	8.10
				1997				35.32	35.77	36.59	
14	1	7	ROTHBAUER Christopher	29 JAN	AUT	0.74	31.80	1:07.59	1:43.53	2:19.43	8.74
				1998				35.79	35.94	35.90	
15	1	8	MIKSI Richard	12 APR	HUN	0.66	32.24	1:08.15	1:44.41	2:19.96	9.27
				1998				35.91	36.26	35.55	
	1	3	GLADISHEV Iliya	13 SEP 1997	ISR					DSQ	

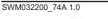
LEGEND

DSQ Disqualified Qualified for the next phase

ER European record Q Qualified for the next phase G Gender R.T. Reaction time

GR European Games Record WJ World Junior record

WR World record



















TUE 23 JUN 2015 18:03

Swimming Üzgüçülük

Women's 200m Butterfly

Qadınlar 200 metr batterflay

Semifinals

yarımfinal yarışları



Results Summary

EVENT NUMBER 5

	Record		Splits		Name	NOC Code	Location	Date
WR	2:01.81	27.19	58.08	1:30.20	LIU Zige	CHN	Ji Nan (CHN)	21 OCT 2009
ER	2:04.27	28.71	1:00.71	1:32.78	HOSSZU Katinka	HUN	Rome (ITA)	29 JUL 2009
WJ	2:07.08	28.73	1:01.39	1:34.23	MCLAUGHLIN Katie A	USA	Gold Coast (AUS)	21 AUG 2014
GR	2:12.07	29.52	1:03.38	1:37.42	HIBBOTT Holly	GBR	Baku (AZE)	23 JUN 2015

Semifinals

Rank	Heat	Lane	Name	Date of Birth	NOC Code	R.T.	50m	100m	150m	Time	Time Behind
1	2	3	BALBUENA HEREDIA Carmen	1 MAR	ESP	0.67	30.02	1:03.57	1:37.09	2:11.52	GR
				1999				33.55	33.52	34.43	q
2	1	5	MROZINSKI Julia	16 FEB	GER	0.65	29.43	1:04.00	1:37.94	2:11.58	0.06 q
				2000				34.57	33.94	33.64	
3	2	6	BOKROS Blanka	29 JUN	HUN	0.79	29.95	1:03.76	1:37.31	2:11.86	0.34 q
				2000				33.81	33.55	34.55	
4	1	3	BONECZ Boglarka	9 APR	HUN	0.71	30.47	1:04.44	1:38.69	2:12.42	0.90 q
			-	2000				33.97	34.25	33.73	
5	1	4	CLYNES Amelia	6 AUG	GBR	0.74	29.54	1:03.60	1:38.31	2:12.65	1.13 q
				1999				34.06	34.71	34.34	
6	2	4	HIBBOTT Holly	13 DEC	GBR	0.80	29.83	1:04.14	1:38.17	2:12.69	1.17 q
				1999				34.31	34.03	34.52	
7	2	2	SCARPA VIDAL Elisa	11 SEP	ITA	0.80	30.06	1:04.10	1:38.18	2:13.62	2.10 q
				1999				34.04	34.08	35.44	
8	2	5	LUPERI Marina	3 NOV	ITA	0.74	30.62	1:04.56	1:39.22	2:13.96	2.44 q
				1999				33.94	34.66	34.74	
9	1	6	MELENDO ROMERO Andrea	26 JUL	ESP	0.74	30.08	1:04.73	1:39.98	2:15.75	4.23
				2000				34.65	35.25	35.77	
10	1	2	NAGLIC Diana	22 JAN	SLO	0.72	30.66	1:05.41	1:40.91	2:16.64	5.12
				1999				34.75	35.50	35.73	
11	2	7	CHESNOKOVA Alexandra	4 SEP	RUS	0.71	30.16	1:05.32	1:41.40	2:16.69	5.17
				1999				35.16	36.08	35.29	
12	1	7	ZINNECKER Jana	26 JAN	GER	0.68	29.97	1:05.04	1:40.68	2:16.80	5.28
				1999				35.07	35.64	36.12	
13	2	1	HECHENBICHLER Caroline	11 AUG	AUT	0.70	29.49	1:04.17	1:40.34	2:17.85	6.33
				2000				34.68	36.17	37.51	
14	1	8	REID Emma	13 APR	IRL	0.65	31.34	1:06.90	1:43.58	2:20.05	8.53
				1999				35.56	36.68	36.47	
15	2	8	BACH Helena	12 JUN	DEN	0.92	31.52	1:08.20	1:44.44	2:20.53	9.01
				2000				36.68	36.24	36.09	
16	1	1	KJOENGERSKOV Trine	14 FEB	DEN	0.68	31.71	1:07.27	1:43.76	2:21.09	9.57
				2000				35.56	36.49	37.33	

LEGEND

ER European record WJ World Junior record GR European Games Record WR World record

Qualified for the next phase

R.T. Reaction time



















TUE 23 JUN 2015 18:21

Swimming Üzgüçülük

Men's 400m Freestyle

Kişilər 400 metr sərbəst üsul





Results

EVENT NUMBER 4

	Record		Splits		Name	NOC Code	Location	Date
WR	3:40.07	54.42	1:51.02	2:47.17	BIEDERMANN Paul	GER	Rome (ITA)	26 JUL 2009
ER	3:40.07	54.42	1:51.02	2:47.17	BIEDERMANN Paul	GER	Rome (ITA)	26 JUL 2009
WJ	3:44.60	53.35	1:50.26	2:47.72	HORTON Mack	AUS	Brisbane (AUS)	1 APR 2014
GR	3:54.75	56.31	1:56.58	2:56.09	MUEHLLEITNER Henning	GER	Baku (AZE)	23 JUN 2015

Final

Rank La	ne	Name			NOC Code		R.T.	Time	Time Behind
1	1	HENTSCHE	L Paul		GER		0.79	3:52.43	GR
50m (1) 26.91		100m (2) 56.54 29.63	150m (1) 1:25.53 28.99	200m (1) 1:55.40 29.87	G250m (1) 2:24.59 29.19	300m (1) 2:54.70 30.11	350m (1) 3:24.40 29.70	28.03	
2	2	DIMITRIOU	Dimitrios		GRE		0.75	3:52.57	0.14
50m (2) 27.21		100m (1) 56.47 29.26	150m (2) 1:26.18 29.71	200m (2) 1:55.55 29.37	250m (2) 2:25.08 29.53	300m (2) 2:54.73 29.65	350m (2) 3:24.48 29.75	28.09	
3	3	MAKSUMO	V Ernest		RUS		0.73	3:52.65	0.22
50m (3) 27.28		100m (3) 56.65 29.37	150m (3) 1:26.41 29.76	200m (3) 1:56.33 29.92	250m (3) 2:26.07 29.74	300m (3) 2:55.75 29.68	350m (3) 3:25.40 29.65	27.25	
4	6	VIVAS EGE	A Marc		ESP		0.68	3:53.92	1.49
50m (7) 27.60		100m (5) 57.04 29.44	150m (8) 1:27.23 30.19	200m (7) 1:57.21 29.98	250m (6) 2:27.10 29.89	300m (7) 2:56.72 29.62	350m (4) 3:25.66 28.94	28.26	
5	5	D'ORIANO	Nicolas		FRA		0.66	3:54.28	1.85
50m (8) 27.61		100m (6) 57.05 29.44	150m (7) 1:27.18 30.13	200m (6) 1:57.07 29.89	250m (7) 2:27.14 30.07	300m (6) 2:56.70 29.56	350m (7) 3:26.08 29.38	28.20	
6	8	PROKOFE\	/ Aleksandr		RUS		0.75	3:54.51	2.08
50m (5) 27.52		100m (8) 57.48 29.96	150m (6) 1:27.13 29.65	200m (8) 1:57.35 30.22	250m (8) 2:27.27 29.92	300m (8) 2:57.44 30.17	350m (8) 3:26.55 29.11	27.96	
7	4	MUEHLLEI	TNER Henning		GER		0.73	3:54.56	2.13
50m (4) 27.43		100m (4) 57.00 29.57	150m (4) 1:26.95 29.95	200m (5) 1:56.96 30.01	250m (4) 2:26.51 29.55	300m (4) 2:56.37 29.86	350m (6) 3:26.04 29.67	28.52	
8	7	ROSALES I	RODRIGUEZ Ric	ardo	ESP		0.65	3:54.57	2.14
50m (6) 27.53		100m (7) 57.44 29.91	150m (5) 1:27.09 29.65	200m (4) 1:56.91 29.82	250m (5) 2:26.68 29.77	300m (5) 2:56.69 30.01	350m (5) 3:25.98 29.29	28.59	

LEGEND

ER European recordWJ World Junior record

G GenderWR World record

GR European Games Record

R.T. Reaction time



SWM014101_73A1 1.0

















TUE 23 JUN 2015 18:29

Swimming Üzgüçülük

Women's 100m Freestyle Qadınlar 100 metr sərbəst üsul

Semifinals

yarımfinal yarışları



Results Summary

EVENT NUMBER 3

	Record	Split	Name	NOC Code	Location	Date
WR	52.07	25.46	STEFFEN Britta	GER	Rome (ITA)	31 JUL 2009
ER	52.07	25.46	STEFFEN Britta	GER	Rome (ITA)	31 JUL 2009
WJ	53.84	26.40	SHEN Duo	CHN	Nanjing (CHN)	19 AUG 2014
GR	55.18	26.43	STEENBERGEN Marrit	NED	Baku (AZE)	23 JUN 2015
=GR	55.18	27.06	OPENYSHEVA Arina	RUS	Baku (AZE)	23 JUN 2015

Semifinals

Rank	Heat	Lane	Name	Date of Birth	NOC Code	R.T.	50m	Time	Time Behind	
1	2	4	STEENBERGEN Marrit	11 JAN 2000	NED	0.83	25.95 G	53.97		GR
2	1	4	OPENYSHEVA Arina	24 MAR 1999	RUS	0.69	27.05	28.02 55.26 28.21	1.29	Q Q
3	2	5	KAMENEVA Mariia	27 MAY 1999	RUS	0.68	26.68	55.37 28.69	1.40	Q
4	1	1	GORIS Lotte	20 MAR 2000	BEL	0.72	27.34	56.38 29.04	2.41	Q
5	2	6	SEEMANOVA Barbora	1 APR 2000	CZE	0.65	26.86	56.47 29.61	2.50	q
6	2	2	KULLMANN Leonie	26 AUG 1999	GER	0.70	27.50	56.48 28.98	2.51	q
7	1	3	DEAKIN Darcy	2 JAN 1999	GBR	0.73	27.73	56.61 28.88	2.64	q
8	2	7	SAN NICOLAS MARTINEZ	Carmen10 JAN 1999	ESP	0.68	27.77	56.89 29.12	2.92	q
9	2	3	JENSEN Julie	3 JAN 2000	DEN	0.74	27.06	56.90 29.84	2.93	
10	1	5	GOTTWALD Katrin	23 JAN 1999	GER	0.74	27.62	57.00 29.38	3.03	
11	1	7	JANSSEN Frederique	21 DEC 1999	NED	0.78	27.67	57.06 29.39	3.09	
12	1	6	COATES Georgia	19 FEB 1999	GBR	0.81	28.15	57.35 29.20	3.38	
13	2	1	CANO MINARRO Marta	20 JAN 2000	ESP	0.69	27.72	57.36 29.64	3.39	
14	2	8	MORT Roosa	27 MAR 1999	FIN	0.65	27.28	57.53 30.25	3.56	
15	1	2	LOEVBERG Marte	30 APR 1999	NOR	0.67	27.97	57.86 29.89	3.89	
16	1	8	JARUSEVICIUTE Diana	27 APR 1999	LTU	0.70	27.67	57.94 30.27	3.97	

LEGEND

ER European record Q

Qualified for the next phase

Gender R.T. Reaction time GR European Games Record WJ World Junior record

Qualified for the next phase

WR World record



















TUE 23 JUN 2015 18:37

Swimming Üzgüçülük

Men's 100m Backstroke

Kişilər 100 metr arxası üstə üzmə

Semifinals

yarımfinal yarışları



Results Summary

EVENT NUMBER 6

	Record	Split	Name	NOC Code	Location	Date
WR	51.94	25.35	PEIRSOL Aaron	USA	Indianapolis (USA)	8 JUL 2009
ER	52.11	25.43	LACOURT Camille	FRA	Budapest (HUN)	10 AUG 2010
WJ	54.03	26.17	CHRISTOU Apostolos	GRE	Dordrecht (NED)	10 JUL 2014
GR	55.12	26.65	GREENBANK Luke	GBR	Baku (AZE)	23 JUN 2015

Semifinals

Rank	Heat	Lane	Name	Date of Birth	NOC Code	R.T.	50m	Time	Time Behind	
1	2	4	GREENBANK Luke	17 SEP 1997	GBR	0.65	26.66	54.65 27.99		GR Q
2	1	4	ULRICH Marek	12 JAN 1997	GER	0.66	26.92	54.99 28.07	0.34	
3	2	6	SHOPIN Filipp	9 SEP 1997	RUS	0.59	26.47	55.18 28.71	0.53	Q
4	2	3	TSMYH Mikita	15 APR 1997	BLR	0.73	26.53	55.23 28.70	0.58	q
5	2	5	HULME Joe	13 JUN 1997	GBR	0.72	27.11	55.36 28.25	0.71	q
6	2	7	SKIERKA Jakub Daniel	4 OCT 1998	POL	0.59	27.26	55.47 28.21	0.82	q
7	1	6	SOFIANIDIS Nikolaos	25 APR 1998	GRE	0.59	26.85	55.58 28.73	0.93	Q
8	1	5	GLINTA Robert	18 APR 1997	ROU	0.66	26.56	55.70 29.14	1.05	?
8	1	2	FRANTA Tomas	18 APR 1998	CZE	0.62	27.14	55.70 28.56	1.05	?
10	1	3	LARIN Roman	18 MAR 1998	RUS	0.63	27.14	55.82 28.68	1.17	
11	1	7	KOMLENIC Kristian	24 JUN 1997	CRO	0.68	26.34 G	56.02 29.68	1.37	
12	2	1	SZUCSIK Bence	24 JUN 1998	HUN	0.61	26.90	56.05 29.15	1.40	
13	1	8	LOPES Gabriel	15 MAY 1997	POR	0.59	27.27	56.23 28.96	1.58	
14	2	2	FREDRIKSSON Petter	24 FEB 1997	SWE	0.66	27.22	56.38 29.16	1.73	
15	2	8	BRAUNSCHWEIG Ole	15 NOV 1997	GER	0.70	27.54	56.67 29.13	2.02	
16	1	1	ROMERO BARRIOS Javier	22 OCT 1997	ESP	0.62	27.39	57.01 29.62	2.36	

LEGEND

ER European record Q

Qualified for the next phase Involved in swim-off

G Gender R.T. Reaction time GR European Games Record WJ World Junior record

Qualified for the next phase WR World record



SWM041200_74A 1.0

















TUE 23 JUN 2015 18:53

Swimming Üzgüçülük

Women's 200m Backstroke

Qadınlar 200 metr arxası üstə üzmə



yarımfinal yarışları



Results Summary

EVENT NUMBER 9

	Record		Splits		Name	NOC Code	Location	Date
WR	2:04.06	29.53	1:00.50	1:32.16	FRANKLIN Melissa	USA	London (GBR)	3 AUG 2012
ER	2:04.94	30.23	1:02.21	1:33.58	ZUEVA Anastasia	RUS	Rome (ITA)	1 AUG 2009
WJ	2:07.29	30.12	1:02.13	1:34.52	USTINOVA Daria	RUS	Moscow (RUS)	20 APR 2015
GR	2:11.93	30.70	1:03.86	1:37.80	WOLTERS Maxine	GER	Baku (AZE)	23 JUN 2015

Semifinals

Rank	Heat	Lane	Name	Date of Birth	NOC Code	R.T.	50m	100m	150m	Time	Time Behind
1	2	5	ROSSI Martina	7 NOV	ITA	0.65	31.63	1:04.99	1:39.13	2:12.72	Q
				2000				33.36	34.14	33.59	
2	2	4	WOLTERS Maxine	25 MAY	GER	0.68	30.80	1:04.37 33.57	1:38.68	2:13.13	0.41 Q
3	4	4	EGOROVA Polina	1999 25 FEB	RUS	0.70	32.00	1:05.09	34.31 1:39.10	34.45 2:13.19	0.47 Q
3	1	4	EGOROVA Polina	2000	KUS	0.70	32.00	33.09	34.01	34.09	0.47 Q
4	2	3	KOLESNYKOVA Maryna	15 FEB	UKR	0.65	31.24	1:05.69	1:40.10	2:14.20	1.48 q
-	_	0	ROLLOW Haryna	2000	OIXIX	0.00	0	34.45	34.41	34.10	1.40 9
5	1	5	RAMATELLI Giulia	9 SEP	ITA	0.66	32.39	1:06.21	1:41.18	2:14.93	2.21 Q
				2000				33.82	34.97	33.75	
6	1	2	SHERWIN Rebecca	14 JUN	GBR	0.71	32.67	1:07.03	1:41.69	2:16.50	3.78 q
				2000				34.36	34.66	34.81	
7	2	2	SACHA loanna	22 JUN	GRE	0.71	31.37	1:06.05	1:41.06	2:16.63	3.91 q
				1999				34.68	35.01	35.57	
8	1	3	MATYASOVSZKY Dalma	23 MAR	HUN	0.78	32.23	1:06.68	1:41.99	2:16.65	3.93 q
		_		1999			00.04	34.45	35.31	34.66	
9	1	7	TJONK Iris	13 APR	NED	0.73	32.21	1:07.19	1:42.91	2:17.21	4.49
40	0	0	TIENCEDA Maniala	2000	NED	0.70	31.36	34.98 1:06.44	35.72 1:42.21	34.30	4.00
10	2	ŏ	TIENSTRA Marieke	3 MAY 1999	NED	0.79	31.30	35.08	35.77	2:17.41 35.20	4.69
11	1	6	BERNAT Gabriela	17 AUG	POL	0.73	32.20	1:07.21	1:42.98	2:17.47	4.75
		O	BERNAT Gabriela	1999	I OL	0.70	02.20	35.01	35.77	34.49	4.70
12	2	7	RASHID TAGHIPOUR Sara	24 FEB	AUT	0.67	32.87	1:07.69	1:43.35	2:18.24	5.52
	_	-		1999				34.82	35.66	34.89	
13	2	6	DOBOS Dorottya	14 JUL	HUN	0.72	32.25	1:07.81	1:43.96	2:18.25	5.53
			-	2000				35.56	36.15	34.29	
14	2	1	ROSVALL Hanna	10 FEB	SWE	0.82	31.86	1:06.34	1:42.46	2:18.35	5.63
				2000				34.48	36.12	35.89	
15	1	8	van den BOSSCHE Eline	10 JUN	LUX	0.63	32.16	1:07.82	1:44.50	2:21.22	8.50
4.5				1999	055	0.70	00.70	35.66	36.68	36.72	10.07
16	1	1	AUGENSTEIN Jana	16 JUN	GER	0.79	32.78	1:08.15	1:45.77	2:23.09	10.37
				1999				35.37	37.62	37.32	

LEGEND

ER European record R.T. Reaction time

GR WJ

European Games Record World Junior record

Qualified for the next phase

WR World record Qualified for the next phase

Timing and Results provided by TISSOT



SWW042200_74A 1.0

















TUE 23 JUN 2015 19:04

Swimming

Üzgüçülük

Men's 50m Butterfly

Kişilər 50 metr batterflay

Final final yarışı



Results

EVENT NUMBER 2

	Record	Name	NOC Code	Location	Date
WR	22.43	MUNOZ PEREZ Rafael	ESP	Malaga (ESP)	5 APR 2009
ER	22.43	MUNOZ PEREZ Rafael	ESP	Malaga (ESP)	5 APR 2009
WJ	23.61	Target Time			11 JUL 2008
GR	23.90	KHLOPTSOV Andrii	UKR	Baku (AZE)	23 JUN 2015

Final

Rank	Lane	Name	NOC Code	R.T.	Time	Time Behind
1	4	KHLOPTSOV Andrii	UKR	0.67	23.92	
2	1	SENDYK Pawel	POL	0.71	23.97	0.05
3	6	PAKHOMOV Daniil	RUS	0.67	24.02	0.10
4	2	SHEVLIAKOV Roman	RUS	0.68	24.05	0.13
5	3	CHUDY Michal	POL	0.65	24.06	0.14
6	5	BLASKOVIC Bruno	CRO	0.71	24.10	0.18
7	7	LOZANO MATEOS Alberto	ESP	0.64	24.17	0.25
8	8	PESOCKIS Arturs	LAT	0.63	24.46	0.54

LEGEND

ER European record

WR World record

GR European Games Record

R.T. Reaction time

WJ World Junior record



SWM020101_73A1 1.0

















TUE 23 JUN 2015 19:08

Swimming

Üzgüçülük

Women's 50m Breaststroke

Qadınlar 50 metr bras

Final final yarışı



Results

EVENT NUMBER 1

	Record	Name	NOC Code	Location	Date
WR	29.48	MEILUTYTE Ruta	LTU	Barcelona (ESP)	3 AUG 2013
ER	29.48	MEILUTYTE Ruta	LTU	Barcelona (ESP)	3 AUG 2013
WJ	29.86	Target Time			27 AUG 2013
GR	31.47	ASTASHKINA Maria	RUS	Baku (AZE)	23 JUN 2015

Final

Rank	Lane	Name	NOC Code	R.T.	Time	Time Behind
1	4	ASTASHKINA Maria	RUS	0.67	31.58	
2	5	KELSCH Laura	GER	0.69	31.87	0.29
3	6	HERVE Nolwenn	FRA	0.74	32.08	0.50
4	3	SAMANCI Gulsen Beste	TUR	0.66	32.14	0.56
5	2	BLACK Layla	GBR	0.68	32.21	0.63
6	8	VOVK Tara	SLO	0.72	32.29	0.71
7	7	PEDERSEN Josefine	DEN	0.68	32.39	0.81
8	1	SELEIKAITE Agne	LTU	0.63	32.45	0.87

LEGEND

ER European record GR European Games Record R.T. Reaction time
WR World record

Reserve Pedersen Josephine has swam in place of Verona Giulia

Timing and Results provided by Tasta Tissot

WJ World Junior record



SWW030101_73A1 1.0

















TUE 23 JUN 2015 12:14

Swimming Üzgüçülük

Women's 800m Freestyle

Qadınlar 800 metr sərbəst üsul

Final final yarışı



Results Summary

EVENT NUMBER 12

	Record		Splits		Name	NOC Code	Location	Date
WR	8:11.00	59.44	2:01.48	4:05.70	LEDECKY Kathleen	USA	Shenandoah (USA)	22 JUN 2014
ER	8:14.10	59.37	2:01.32	4:05.72	ADLINGTON Rebecca	GBR	Beijing (CHN)	16 AUG 2008
WJ	8:11.00	59.44	2:01.48	4:05.70	LEDECKY Kathleen	USA	Shenandoah (USA)	22 JUN 2014

Rank Heat	Lane Name			Date of Birth	NOC Code	R.T.	Time	Time Behind
1 3	4 HIBBOTT F	folly		13 DEC 1999	GBR	0.81	8:39.02	GR
50m 30.29	100m 1:03.46 1	150m 1:36.96	200m 2:09.93	250m 2:42.95	300m 3:16.24	350m 3:49.03	400m 4:22.05	
		33.50	32.97	33.02		32.79	33.02	
450m 4:54.43 32.38		550m 5:59.63 32.54	600m 6:32.62 32.99	650m 7:05.14 32.52	700m 7:37.79 32.65	750m 8:08.92 31.13	30.10	
								0 = 4
2 3	8 KIRPICHNI			24 JUN 2000		0.80	8:39.73	0.71
50m 30.84		150m 1:36.58 33.34	200m 2:09.58 33.00		300m 3:15.61 32.85	350m 3:48.90 33.29	400m 4:21.70 32.80	
450m 4:54.40		550m 5:59.61	600m 6:32.34	650m 7:04.87	700m 7:37.30	750m 8:09.21	32.00	
32.70	32.69	32.52	32.73	32.53	32.43	31.91	30.52	
3 3	2 CASTRO A	TAI AYA Mari	na	6 FEB 1999	ESP	0.77	8:45.51	6.49
50m 30.55		50m 1:36.66	200m 2:09.82		300m 3:16.23	350m 3:49.16	400m 4:22.36	0.40
		33.12	33.16	33.20	33.21	32.93	33.20	
450m 4:55.23	500m 5:28.43 5	550m 6:01.42	600m 6:34.75	650m 7:07.47	700m 7:40.82	750m 8:13.41		
32.87	33.20	32.99	33.33	32.72	33.35	32.59	32.10	
4 3	6 SCHIAZZA	NO Sveva		8 OCT 1999	ITA	0.83	8:46.64	7.62
50m 30.66		150m 1:36.45	200m 2:09.54		300m 3:16.02	350m 3:49.52	400m 4:22.55	
450 455.05		33.37	33.09	33.31	33.17	33.50	33.03	
450m 4:55.85 33.30	500m 5:28.87 5 33.02	550m 6:02.23 33.36	600m 6:35.44 33.21	650m 7:08.75 33.31	700m 7:42.00 33.25	750m 8:14.85 32.85	31.79	
								0.40
•	5 PIECHOTA					0.90	8:47.20	8.18
50m 30.37		150m 1:36.73 33.40	200m 2:09.95 33.22		300m 3:16.24 33.32	350m 3:49.27 33.03	400m 4:22.21 32.94	
450m 4:55.31		550m 6:01.92	600m 6:35.30		700m 7:42.11	750m 8:15.20	32.94	
33.10		33.43	33.38		33.38	33.09	32.00	
6 3	1 JUHASZ Ja	anka		29 FEB 2000	HUN	0.81	8:50.21	11.19
50m 30.47		150m 1:36.87	200m 2:10.40		300m 3:17.11	350m 3:50.55	400m 4:23.92	11.10
	33.22	33.18	33.53	33.38	33.33	33.44	33.37	
450m 4:57.61		550m 6:05.34	600m 6:38.99	650m 7:12.48	700m 7:45.75	750m 8:18.97		
33.69	33.79	33.94	33.65	33.49	33.27	33.22	31.24	
7 3	3 TESCH Jos	•		3 DEC 1999		0.80	8:51.73	12.71
50m 30.02		150m 1:36.34	200m 2:09.72		300m 3:16.39	350m 3:49.48	400m 4:23.17	
450m 4:56.73		33.23 550m 6:04.15	33.38 600m 6:38.06	33.18 650m 7:11.88	33.49 700m 7:45.54	33.09 750m 8:18.83	33.69	
33.56		33.71	33.91	33.82	700m 7:45.54 33.66	33.29	32.90	
8 2			33.31					10.00
o ∠ 50m 30.20	5 Ia CAVA Gi 100m 1:01.87 1	1 0Vanna 150m 1:34.49	200m 2:07 22	15 OCT 2000 G 250m 2:40.40	300m 3:13.65	0.80 350m 3:47.06	8:51.88 400m 4:20.50 G	12.86
3011 30.20		32.62	32.73	33.18	33.25	33.41	33.44	
450m 4:54.19		550m 6:02.08	600m 6:36.09		700m 7:44.13	750m 8:18.62	00.11	
33.69	33.82	34.07	34.01	34.15	33.89	34.49	33.26	
9 2	4 MARCHAL	Lea		17 JAN 1999	FRA	0.63	8:54.28	15.26
50m 30.26	100m 1:03.45 1	150m 1:36.73	200m 2:10.01	250m 2:43.85	300m 3:17.36	350m 3:51.36	400m 4:25.05	
	00.10	33.28	33.28	33.84	33.51	34.00	33.69	
450m 4:59.40		550m 6:07.90	600m 6:41.71		700m 7:49.41	750m 8:22.89		
34.35	34.06	34.44	33.81		33.37	33.48	31.39	
10 2	2 BOY Lea			24 JAN 2000		0.83	8:56.12	17.10
50m 30.62		150m 1:37.03	200m 2:10.54		300m 3:18.35	350m 3:52.22	400m 4:26.34	
450m 5:00.54		33.42 550m 6:08.75	33.51 600m 6:42.65	33.67 650m 7:16.81	34.14 700m 7:50.59	33.87 750m 8:24.49	34.12	
34.20	33.99	34.22	33.90		33.78	33.90	31.63	
11 2	3 HUETE CA					0.77	8:56.75	17.73
11 ∠ 50m 30.39		50m 1:36.83	200m 2:10.56		300m 3:18.42	350m 3:52.38	400m 4:26.31	11.13
5511 55.55	33.05	33.39	33.73	33.95	33.91	33.96	33.93	
450m 5:00.51	500m 5:34.46 5	550m 6:08.47	600m 6:42.14	650m 7:16.30	700m 7:50.46	750m 8:24.62		
34.20	33.95	34.01	33.67	34.16	34.16	34.16	32.13	





SWW018900_74A 1.0

















TUE 23 JUN 2015 12:14

Swimming Üzgüçülük

Women's 800m Freestyle

Qadınlar 800 metr sərbəst üsul

Final final yarışı

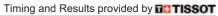




Results Summary

EVENT NUMBER 12

Rank Heat	Lane	Name			Date of Birth	NOC Code	R.T.	Time	Time Behind
12 3	7	DETPO	VA Mariana		15 APR 2000	DIIC	0.68	8:59.44	20.42
50m 31.09		1:03.94	150m 1:37.17	200m 2:10.97		300m 3:18.29	350m 3:51.96	400m 4:26.32	20.42
00 01.00		32.85	33.23	33.80	33.40	33.92	33.67	34.36	
450m 4:59.70	500m	5:33.71	550m 6:07.68	600m 6:42.19	650m 7:16.47	700m 7:51.58	750m 8:25.78		
33.38		34.01	33.97	34.51	34.28	35.11	34.20	33.66	
13 2	8	ADAMO	ZYK Julia Werd	nika	8 FFB 1999	POI	0.76	9:05.52	26.50
50m 30.73		1:04.14	150m 1:38.17	200m 2:11.95	250m 2:45.90	300m 3:20.12	350m 3:54.66	400m 4:29.05	_0.00
		33.41	34.03	33.78	33.95	34.22	34.54	34.39	
450m 5:03.65	500m	5:38.35	550m 6:13.24	600m 6:48.00	650m 7:23.07	700m 7:57.74	750m 8:32.09		
34.60		34.70	34.89	34.76	35.07	34.67	34.35	33.43	
14 2	6	TIMCHE	ENKO Valeriia		5 MAR 1999	UKR	0.75	9:07.82	28.80
50m 30.64		1:04.32	150m 1:38.62	200m 2:12.88		300m 3:21.40	350m 3:56.55	400m 4:31.24	_0.00
		33.68	34.30	34.26	33.97	34.55	35.15	34.69	
450m 5:05.88	500m	5:40.69	550m 6:15.56	600m 6:50.66	650m 7:24.85	700m 7:59.64	750m 8:34.31		
34.64		34.81	34.87	35.10	34.19	34.79	34.67	33.51	
15 2	1	BENES	OVA Anna-mari	e	27 DEC 1999	C7F	0.89	9:10.36	31.34
50m 31.14		1:04.44	150m 1:37.95	200m 2:12.03		300m 3:20.85	350m 3:55.05	400m 4:30.11	01.04
00111 011.14	10011	33.30	33.51	34.08	34.23	34.59	34.20	35.06	
450m 5:04.84	500m	5:39.87	550m 6:14.52	600m 6:50.21		700m 8:01.09	750m 8:36.02	55.55	
34.73		35.03	34.65	35.69		35.29	34.93	34.34	
16 1			KSDOTTIR Suni			ISI	0.69	9:11.90	32.88
50m 31.22		1:04.64	150m 1:38.30	200m 2:13.26		300m 3:22.99	350m 3:57.95	400m 4:33.31	32.00
30111 31.22	100111	33.42	33.66	34.96	34.79	34.94	34.96	35.36	
450m 5:08.26	500m	5:43.98	550m 6:19.44	600m 6:55.10	650m 7:30.07	700m 8:05.09	750m 8:38.78	33.30	
34.95		35.72	35.46	35.66	34.97	35.02	33.69	33.12	
17 2					19 MAR 1999				24.20
	-	OTAVA					0.62	9:13.40	34.38
50m 30.55	100m	1:03.90	150m 1:38.26	200m 2:12.79		300m 3:22.75	350m 3:58.33	400m 4:33.67	
450m 5:09.04	500m	33.35 5:44.11	34.36 550m 6:19.48	34.53 600m 6:54.96	35.04 650m 7:29.87	34.92 700m 8:04.56	35.58 750m 8:40.30	35.34	
35.37	300111	35.07	35.37	35.48	34.91	34.69	35.74	33.10	
	•			33.40					05.74
18 2	-	BENNE			23 JUN 1999		0.81	9:14.73	35.71
50m 31.60	100m	1:05.50	150m 1:40.39	200m 2:15.28		300m 3:25.64	350m 4:01.08	400m 4:36.19	
450m 5:11 50	F00	33.90	34.89	34.89	35.27	35.09	35.44	35.11	
450m 5:11.59 35.40		5:46.70 35.11	550m 6:22.07 35.37	600m 6:56.67 34.60		700m 8:06.27 34.52	750m 8:41.23 34.96	33.50	
				34.00					
19 1			C Kristina		21 APR 2000		0.99	9:14.76	35.74
50m 31.76	100m	1:06.30	150m 1:41.17	200m 2:16.43	250m 2:51.25	300m 3:26.31	350m 4:01.17	400m 4:36.06	
450 5.10.00	500	34.54	34.87	35.26	34.82	35.06	34.86	34.89	
450m 5:10.80		5:45.80	550m 6:20.58	600m 6:56.05	650m 7:31.16	700m 8:06.70	750m 8:41.37	22.20	
34.74		35.00	34.78	35.47	35.11	35.54	34.67	33.39	
20 1			DUMITRESCU E				0.92	9:15.63	36.61
50m 31.60	100m		150m 1:39.82	200m 2:14.65			350m 3:59.48	400m 4:35.17	
450 5 :		34.01	34.21	34.83			35.01	35.69	
450m 5:10.74		5:46.19	550m 6:21.59	600m 6:56.87			750m 8:42.01	22.25	
35.57		35.45	35.40	35.28			34.46	33.62	
21 1	7	GATAV	ECKAITE Greta		18 NOV 2000		0.75	9:16.00	36.98
50m 30.55	100m	1:04.30	150m 1:38.21	200m 2:12.93			350m 3:57.70	400m 4:32.88 G	}
150 5		33.75	33.91	34.72	34.61	35.19	34.97	35.18	
450m 5:08.22	500m	5:43.63	550m 6:19.10	600m 6:54.84	650m 7:30.38	700m 8:05.96	750m 8:41.46	0.4.57	
35.34		35.41	35.47	35.74	35.54	35.58	35.50	34.54	
22 2	9	UDUC N	Иаја		2 NOV 1999	SLO	0.88	9:21.36	42.34
50m 31.38		1:05.71	150m 1:40.80	200m 2:16.36	250m 2:51.50	300m 3:26.83	350m 4:02.05	400m 4:37.61	
		34.33	35.09	35.56	35.14	35.33	35.22	35.56	
450m 5:12.95	500m	5:48.53	550m 6:24.22	600m 6:59.84	650m 7:35.67	700m 8:11.58	750m 8:46.80		
35.34		35.58	35.69	35.62	35.83	35.91	35.22	34.56	
23 1	4	FARIA A	Ana Rita		16 JUN 2000	POR	0.79	9:22.19	43.17
50m 31.92	100m	1:06.50	150m 1:41.53	200m 2:16.69	250m 2:51.62	300m 3:26.94	350m 4:02.06	400m 4:37.42	
		34.58	35.03	35.16	34.93	35.32	35.12	35.36	
450m 5:12.79	500m	5:48.54	550m 6:24.19	600m 7:00.27	650m 7:36.47	700m 8:12.50	750m 8:48.09		
35.37		35.75	35.65	36.08	36.20	36.03	35.59	34.10	





SWW018900_74A 1.0

















TUE 23 JUN 2015 12:14

Swimming Üzgüçülük

Women's 800m Freestyle

Qadınlar 800 metr sərbəst üsul

Final final yarışı



Results Summary

EVENT NUMBER 12

Rank	Heat	Lane	Name	,		Date of Birth	NOC Code	R.T.	Time	Time Behind
24	1	5	UHL E	Esther		14 MAR 1999	AUT	0.77	9:30.63	51.61
50m	32.30	100m	1:06.96	150m 1:42.10	200m 2:17.30	250m 2:52.80	300m 3:28.58	350m 4:04.71	400m 4:41.07	
			34.66	35.14	35.20	35.50	35.78	36.13	36.36	
450m 5	:17.27	500m	5:53.72	550m 6:30.34	600m 7:06.96	650m 7:43.38	700m 8:20.12	750m 8:56.10		
	36.20		36.45	36.62	36.62	36.42	36.74	35.98	34.53	
25	1	1	INGTI	HORSDOTTIR Harpa	a	20 MAR 2000	ISL	0.78	9:30.65	51.63
50m	31.71	100m	1:06.16	150m 1:41.31	200m 2:16.65	250m 2:52.20	300m 3:28.25	350m 4:04.48	400m 4:40.40	
			34.45	35.15	35.34	35.55	36.05	36.23	35.92	
450m 5	:17.12	500m	5:53.48	550m 6:30.37	600m 7:06.98	650m 7:43.68	700m 8:20.36	750m 8:57.38		
	36.72		36.36	36.89	36.61	36.70	36.68	37.02	33.27	

LEGEND

ER European record WJ World Junior record

G Gender WR World record

GR European Games Record

R.T. Reaction time



SWW018900_74A 1.0

















TUE 23 JUN 2015 19:42

Swimming

Üzgüçülük

Men's 4 x 100m Freestyle Relay

Kişilərin 4 x 100m sərbəst üsulla estafet yarışı





Results

EVENT NUMBER 10

	Record		Splits		NOC (Relay)	Location	Date
WR	3:08.24	47.51	1:34.53	2:22.18	USA - United States	Beijing (CHN)	11 AUG 2008
ER	3:08.32	47.91	1:34.96	2:21.59	FRA - France	Beijing (CHN)	11 AUG 2008
WJ	3:16.96				Target Time		31 MAR 2014
GR	3:21.52	51.07	1:42.24	2:32.12	UKR - Ukraine	Baku (AZE)	23 JUN 2015

		_
-		

Rank	Lane	NOC / Name	R.T.	50m	100m	Time	Time Behind
1	2	GBR - Great Britain			•	3:19.38	G
		SCOTT Duncan	0.65	23.98	49.46 G	(1) 49.46	
		WALTON Martyn	0.37	23.35	49.43	(1) 1:38.89	
		SPEERS Daniel	0.21	23.62	50.68	(1) 2:29.57	
		KURLE Cameron	0.18	23.88	49.81	(1) 3:19.38	
2	5	ITA - Italy				3:20.19	0.81
		MIRESSI Alessandro	0.80	24.34	50.09	(2) 50.09	
		IZZO Giovanni	0.27	23.83	50.34	(2) 1:40.43	
		VENDRAME Ivano	0.30	23.90	50.21	(3) 2:30.64	
		BORI Alessandro	0.36	23.55	49.55	(2) 3:20.19	
3	3	RUS - Russian Federation				3:20.22	0.84
		KOZLOV Vladislav	0.73	24.00	50.44	(3) 50.44	
		BRIANSKII Aleksei	0.29	23.25	50.09	(3) 1:40.53	
		STEPANOV Elisei	0.08	23.19	49.76	(2) 2:30.29	
		SHADRIN Igor	0.33	24.01	49.93	(3) 3:20.22	
4	4	UKR - Ukraine				3:21.06	1.68
		PEREPELYTSIA Vladyslav	0.70	24.30	50.96	(5) 50.96	
		DENYSENKO Ivan	0.30	23.50	50.33	(5) 1:41.29	
		OHNOV Viacheslav	0.39	24.10	50.48	(5) 2:31.77	
		SHEVTSOV Serhii	0.40	23.11	49.29	(4) 3:21.06	
5	6	GER - Germany				3:22.71	3.33
5		ULRICH Marek	0.73	24.75	50.70	(4) 50.70	
		LOHMAR Alexander	0.15	23.73	50.57	(4) 1:41.27	
		WALTER Konstantin	0.42	24.22	50.49	(4) 2:31.76	
		HENTSCHEL Paul	0.43	24.57	50.95	(5) 3:22.71	
6	1	POL - Poland				3:22.98	3.60
		CHUDY Michal	0.67	24.66	51.32	(7) 51.32	
		SENDYK Pawel	0.29	23.55	50.28	(6) 1:41.60	
		BRZUS Michal	0.25	24.11	50.40	(6) 2:32.00	
		ARNDT Mateusz Michal	0.12	24.40	50.98	(6) 3:22.98	
7	7	BEL - Belgium				3:24.18	4.80
		THIJS Thomas	0.66	24.95	51.15	(6) 51.15	
		VANGOETSENHOVEN Dries	0.34	24.48	51.51	(7) 1:42.66	
		BORISAVLJEVIC Valentin	0.12	24.55	50.72	(7) 2:33.38	
		BORISAVLJEVIC Alexis	0.23	24.33	50.80	(7) 3:24.18	
8	8	CRO - Croatia				3:26.44	7.06
		BLASKOVIC Bruno	0.71	24.63	51.71	(8) 51.71	
		MILJENIC Nikola	0.14	24.07	51.08	(8) 1:42.79	
		LUCEV Ante	0.36	24.11	51.50	(8) 2:34.29	
		KOMLENIC Kristian	0.19	24.19	52.15	(8) 3:26.44	

L	Е	G	Е	N	

ER European record WJ World Junior record G Gender WR World record GR European Games Record

R.T. Reaction time



















TUE 23 JUN 2015 19:49

Swimming

Üzgüçülük

Women's 4x100m Freestyle Relay

Qadınların 4 x 100m sərbəst üsulla estafet yarışı



final yarışı



Results

EVENT NUMBER 11

	Record		Splits		NOC (Relay)	Location	Date
WR	3:30.98	53.15	1:45.91	2:38.82	AUS - Australia	Glasgow (GBR)	24 JUL 2014
ER	3:31.72	53.61	1:45.91	2:38.94	NED - Netherlands	Rome (ITA)	26 JUL 2009
WJ	3:40.14	55.66	1:50.66	2:45.12	USA - United States	Kihei, Maui (USA)	29 AUG 2014
GR	3:47.65	56.85	1:53.89	2:50.66	RUS - Russian Federation	Baku (AZE)	23 JUN 2015

ank	Lane	NOC / Name	R.T.	50m	100m	Time	Time Behind
1	4	RUS - Russian Federation	· · · · · · · · · · · · · · · · · · ·		•	3:43.63	G
		OPENYSHEVA Arina	0.65	26.90	55.06	(1) 55.06	
		BUINAIA Vasilissa	0.50	26.67	56.75	(1) 1:51.81	
		CHERNIATINA Olesia	0.45	26.94	56.88	(1) 2:48.69	
		KAMENEVA Mariia	0.39	26.36	54.94	(1) 3:43.63	
2	5	NED - Netherlands				3:44.10	0.47
		SCHRAVESANDE Pien	0.73	27.80	57.64	(4) 57.64	
		JANSSEN Frederique	0.30	27.32	56.87	(4) 1:54.51	
		van ENGELEN Laura	0.46	27.20	56.59	(4) 2:51.10	
		STEENBERGEN Marrit	0.44	25.18	53.00	(2) 3:44.10	
3	3	GBR - Great Britain				3:45.80	2.17
		DEAKIN Darcy	0.75	27.41	56.75	(2) 56.75	
		CROMPTON Madeleine	0.65	27.43	56.93	(2) 1:53.68	
		FEATHERSTONE Hannah	0.67	27.41	56.56	(2) 2:50.24	
		COATES Georgia	0.40	26.50	55.56	(3) 3:45.80	
4	6	GER - Germany				3:46.57	2.94
		WOLTERS Maxine	0.75	27.81	56.93	(3) 56.93	
		TESCH Josephine	0.49	27.76	57.84	(5) 1:54.77	
		KULLMANN Leonie	0.34	27.21	56.14	(3) 2:50.91	
		GOTTWALD Katrin	0.33	26.58	55.66	(4) 3:46.57	
5	1	DEN - Denmark				3:50.07	6.44
5		GANTRIIS Emily	0.73	27.42	58.23	(7) 58.23	
		JENSEN Julie	0.39	26.52	55.95	(3) 1:54.18	
		BRO Signe	0.27	27.62	57.91	(5) 2:52.09	
		HOLM Josephine	0.24	27.28	57.98	(5) 3:50.07	
6	2	FIN - Finland				3:50.72	7.09
		MORT Roosa	0.65	27.44	58.14	(6) 58.14	
		KALLIO Eveliina	0.07	27.40	57.71	(6) 1:55.85	
		NENONEN Sohvi	0.33	26.85	57.33	(6) 2:53.18	
		KANERVO Reetta	0.11	27.10	57.54	(6) 3:50.72	
7	7	POL - Poland				3:53.50	9.87
		ROMAN Magdalena Paula	0.74	27.93	57.72	(5) 57.72	
		FRYCKOWSKA Natalia	0.26	28.05	58.45	(7) 1:56.17	
		KLONOWSKA Julia Alicja	0.37	27.99	59.38	(7) 2:55.55	
		NIEWIADOMSKA Adrianna Marianna	0.18	27.03	57.95	(7) 3:53.50	
8	8	AUT - Austria				3:55.58	11.95
		OPATRIL Lena	0.77	28.33	58.53	(8) 58.53	
		UHL Esther	0.21	28.49	59.40	(8) 1:57.93	
		ROTT Cornelia	0.28	27.88	58.29	(8) 2:56.22	
		HECHENBICHLER Caroline	0.67	28.66	59.36	(8) 3:55.58	

L	E	G	E	N	D

ER European record WR World record

GR European Games Record

R.T. Reaction time

WJ World Junior record



















WED 24 JUN 2015 09:30

Swimming Üzgüçülük

Men's 100m Freestyle Kişilər 100 metr sərbəst üsul

Heats

seçmə yarışlar



Results Summary

EVENT NUMBER 13

	Record	Split	Name	NOC Code	Location	Date
WR	46.91	22.17	CIELO Cesar	BRA	Rome (ITA)	30 JUL 2009
ER	47.12	22.22	BERNARD Alain	FRA	Rome (ITA)	30 JUL 2009
WJ	48.25	23.34	PAULO DE SANTANA M	BRA	Nanjing (CHN)	22 AUG 2014
GR	49.46	23.98	SCOTT Duncan	GBR	Baku (AZE)	23 JUN 2015

Heats

Rank	Heat	Lane	Name	Date of Birth	NOC Code	R.T.	50m	Time	Time Behind	
1	7	4	SCOTT Duncan	6 MAY 1997	GBR	0.67	24.25	50.24 25.99		q
2	6	6	BARNA Andrej	6 MAR 1998	SRB	0.62	24.54	50.50 25.96	0.26	q
3	6	4	BORI Alessandro	5 FEB 1997	ITA	0.65	24.57	50.60 26.03	0.36	q
4	6	5	KALONTAROV Ziv	15 JAN 1997	ISR	0.62	24.70	50.69 25.99	0.45	q
5	5	4	SHEVTSOV Serhii	29 JUN 1998	UKR	0.69	24.41	50.81 26.40	0.57	q
6	6	1	SAKCI Emre	15 NOV 1997	TUR	0.65	24.35	50.85 26.50	0.61	q
7	5	5	MIRESSI Alessandro	2 OCT 1998	ITA	0.80	24.68	50.86 26.18	0.62	q
8	7	8	WALTER Konstantin	21 MAR 1997	GER	0.70	24.81	50.90 26.09	0.66	q
9	7	3		14 SEP 1997	RUS	0.76	24.73	50.91 26.18	0.67	q
10	7	5	IZZO Giovanni	1 JAN 1998	ITA	0.66	24.34	50.93 26.59	0.69	
10	7	6		15 MAR 1997	RUS	0.70	24.77	50.93 26.16	0.69	
12	5	7		12 JAN 1997		0.69	24.38	50.98 26.60	0.74	
13	2	4	OHNOV Viacheslav	29 JAN 1998	UKR	0.70	24.43	51.05 26.62	0.81	
13	5	3		23 MAR 1997		0.64	24.60	51.05 26.45	0.81	
15	7	7	WALTON Martyn	17 AUG 1997	GBR	0.70	24.75	51.06 26.31	0.82	q
16	6	3	VENDRAME Ivano	19 MAY 1997	ITA	0.73	24.90	51.11 26.21	0.87	
16	7	2	GUTMANN Georg	14 MAR 1997	RUS	0.78	24.61	51.11 26.50	0.87	
18	6	2		21 JUL 1997	CZE	0.87	24.75	51.20 26.45	0.96	
19	4	7		2 AUG 1998	CRO	0.68	24.22	51.29 27.07	1.05	
19	5	6		2 MAY 1997	BEL	0.68	24.85	51.29 26.44	1.05	?
21	5	2		29 MAY 1997	NOR	0.72	24.84	51.32 26.48	1.08	
22	5	1		17 JUN 1997	BEL	0.66	24.56	51.34 26.78	1.10	
23	4	5	SHPERKIN Mark	7 MAY 1998	ISR	0.70	24.99	51.40 26.41	1.16	
24	7	1	PEREPELYTSIA Vladyslav	23 JAN 1997	UKR	0.70	24.79	51.41 26.62	1.17	





SWM011900_74A 1.0













Page 1 of 3



WED 24 JUN 2015 09:30 **Swimming** Üzgüçülük

Men's 100m Freestyle Kişilər 100 metr sərbəst üsul

Heats

seçmə yarışlar



Results Summary

EVENT NUMBER 13

Heats

Heats									
Rank	Heat	Lane	Name	Date of Birth	NOC Code	R.T.	50m	Time	Time Behind
25	4	3	REMENYI Armin	8 MAR 1998	HUN	0.75	24.67	51.47 26.80	1.23
25	5	8	BRZUS Michal	29 JAN 1997	POL	0.62	25.01	51.47 26.46	1.23
27	3	5	GOSIENIECKI Juliusz	8 JUL 1998	POL	0.72	24.67	51.49 26.82	1.25
28	7	0	LOHMAR Alexander	26 JAN 1997	GER	0.77	24.63	51.55 26.92	1.31
29	6	9	STEFANIK Vladimir	8 JAN 1998	SVK	0.71	24.87	51.57 26.70	1.33
30	4	6	FORSTENHAEUSLER Maximilian	n 7 FEB 1997	GER	0.74	24.95	51.59 26.64	1.35
31	4	4	BORISAVLJEVIC Valentin	2 MAY 1997	BEL	0.74	25.24	51.64 26.40	1.40
32	4	2	DENYSENKO Ivan	16 MAR 1997	UKR	0.62	24.34	51.71 27.37	1.47
33	3	7	MILJENIC Nikola	19 MAY 1998	CRO	0.68	24.47	51.85 27.38	1.61
33	5	0	SENDYK Pawel	24 MAY 1997	POL	0.74	24.54	51.85 27.31	1.61
35	3	6	LAVOTHA Oszkar	2 APR 1997	HUN	0.63	24.54	51.89 27.35	1.65
36	3	4	SIIM Cevin	27 MAR 1997	EST	0.59	24.87	51.91 27.04	1.67
37	6	7	SUDAKOV Sergei	21 FEB 1998	RUS	0.76	25.23	51.92 26.69	1.68
38	3	0	GREVE Philip	4 APR 1998	DEN	0.68	25.08	51.94 26.86	1.70
39	1	4	GRUENBERGER Robin Michael	2 OCT 1998	AUT	0.67	24.25	51.97 27.72	1.73
40	3	2	GRIMBERG Filip	9 JAN 1998	SWE	0.73	25.08	52.02 26.94	1.78
40	6	8	KURLE Cameron	19 JUL 1997	GBR	0.70	25.31	52.02 26.71	1.78
42	4	8	LEUTHARD Manuel	31 OCT 1998	SUI	0.69	24.87	52.03 27.16	1.79
43	3	3	VANGOETSENHOVEN Dries	8 JUL 1997	BEL	0.68	25.17	52.06 26.89	1.82
44	1	2	TSERNOSEV Nikita	25 FEB 1997	EST	0.69	25.11	52.14 27.03	1.90
44	5	9	PETIGNAT Olivier	4 MAR 1997	SUI	0.61	25.03	52.14 27.11	1.90
46	4	0	BOEEN Sigurd	18 MAR 1997	NOR	0.66	25.39	52.33 26.94	2.09
46	7	9	PUCAREVIC Matija	12 MAY 1997	SRB	0.71	24.64	52.33 27.69	2.09
48	4	1	SONOC Gabriel	8 JUL 1997	ROU	0.73	24.63	52.36 27.73	2.12
49	2	5	SAUNONEN Nikita	11 OCT 1997	FIN	0.68	25.02	52.50 27.48	2.26
50	4	9	PEKARSKI Hryhory	8 JAN 1998	BLR	0.71	24.93	52.94 28.01	2.70
51	2	2	MESETOVIC Adi	30 APR 1997	BIH	0.71	25.36	53.17 27.81	2.93
52	3	1	CHERUTI Meiron	19 OCT 1997	ISR	0.66	25.05	53.22 28.17	2.98





SWM011900_74A 1.0















Page 2 of 3



WED 24 JUN 2015 09:30 **Swimming** Üzgüçülük

Men's 100m Freestyle

Kişilər 100 metr sərbəst üsul

Heats

seçmə yarışlar



Results Summary

EVENT NUMBER 13

Heats

Rank	Heat	Lane	Name	Date of Birth	NOC Code	R.T.	50m	Time	Time Behind	
53	3	9	MOZZINI VELLEN Andrea	26 OCT 1998	SUI	0.69	25.73	53.24 27.51	3.00	
54	2	3	PAPADOPOULOS Takis	26 FEB 1997	CYP	0.69	26.07	53.48 27.41	3.24	
55	2	6	FLOEGSTAD Ole-mikal	14 APR 1997	NOR	0.71	25.64	53.66 28.02	3.42	
56	2	8	AIZENBERG Daniel	4 MAR 1998	ISR	0.69	26.08	53.85 27.77	3.61	
57	6	0	SPEERS Daniel	17 JUN 1997	GBR	0.66	25.07	53.93 28.86	3.69	
58	2	7	BIGANISHVILI Giorgi	25 AUG 1997	GEO	0.69	25.63	53.94 28.31	3.70	
59	1	6	SUKANOVIC Maid	13 AUG 1997	BIH	0.76	25.90	54.01 28.11	3.77	
60	2	0	BITCHIKASHVILI Juderi	14 JUL 1998	GEO	0.74	26.08	54.17 28.09	3.93	
61	2	1	FAZEKAS Dorian	9 MAY 1998	AZE	0.63	25.72	54.34 28.62	4.10	
62	2	9	FERNANDEZ MALVAR Eric	16 JUN 1998	AND	0.75	26.64	55.58 28.94	5.34	
63	1	5	JAFAROV Kamran	30 JAN 1998	AZE	0.73	27.21	57.43 30.22	7.19	
64	1	3	MUJA Laurit	4 JUL 1998	KOS	0.66	28.93	1:03.68 34.75	13.44	
	3	8	KSIAZEK Jakub Antoni	2 APR 1998	POL			DNS		

LEGEND

DNS Did not startR.T. Reaction time

ER European record
WJ World Junior record

GR European Games Record WR World record

Qualified for the next phase

Involved in swim-off



SWM011900_74A 1.0















q

?



WED 24 JUN 2015 09:45

Swimming Üzgüçülük

Women's 400m Freestyle

Qadınlar 400 metr sərbəst üsul

Heats

seçmə yarışlar



Results Summary

EVENT NUMBER 14

	Record		Splits		Name	NOC Code	Location	Date
WR	3:58.37	57.87	1:58.30	2:58.74	LEDECKY Kathleen	USA	Gold Coast (AUS)	23 AUG 2014
ER	3:59.15	58.66	1:59.42	2:59.93	PELLEGRINI Federica	ITA	Rome (ITA)	26 JUL 2009
WJ	3:58.37	57.87	1:58.30	2:58.74	LEDECKY Kathleen	USA	Gold Coast (AUS)	23 AUG 2014
GR	4:20.50	1:01.87	2:07.22	3:13.65	la CAVA Giovanna	ITA	Baku (AZE)	23 JUN 2015

Heats

Rank	Heat	Lane	Name		Date of Birth	NOC Code		Time	Deminu	
1 50m	5 29.90	4 100m	OPENYSHEVA Arina 1:02.16 150m 1:33.92 32.26 31.76	200m 2:06.37	24 MAR 1999 G 250m 2:38.53			4:14.95 30.32		GR q
2	4	3	KIRPICHNIKOVA Anasta	siia	24 JUN 2000	RUS	0.82	4:15.68		
3	4	1	32.21 32.54 la CAVA Giovanna	33.00	32.63 15 OCT 2000	32.74 ITA	31.99 0.74	30.47 4:16.12	1.17	q
50m	30.54	100m	1:02.36	200m 2:07.51 32.65	250m 2:39.97 32.46	300m 3:12.61 32.64	350m 3:44.82 32.21	31.30		
4 50m	30.12	4 100m	1:02.31 150m 1:34.85 32.21 32.54 Ia CAVA Giovanna 1:02.36 150m 1:34.86 31.82 32.50 HIBBOTT Holly 1:02.09 150m 1:34.88 31.97 32.79	200m 2:07.74 32.86	13 DEC 1999 250m 2:40.77 33.03	GBR 300m 3:13.68 32.91	0.80 350m 3:45.57 31.89	4:16.53 30.96	1.58	q
5 50m	5 30.56	6 100m	KULLMANN Leonie 1:03.20 150m 1:36.42 32.64 33.22	200m 2:09.31	26 AUG 1999 250m 2:41.65	GER 300m 3:14.25	0.79 350m 3:46.82 32.57	4:18.40 31.58	3.45	q
6 50m	5 29.80	5 100m	MARCHAL Lea 1:02.17 150m 1:35.20 32.37 33.03	200m 2:07.90 32.70	17 JAN 1999 250m 2:41.05 33.15	FRA 300m 3:14.05 33.00	0.69 350m 3:47.31 33.26	4:19.27 31.96	4.32	q
7 50m	4 29.68	5 100m	RUIZ BRAVO Paula 1:01.60 150m 1:34.58 31.92 32.98	200m 2:07.64 33.06	16 FEB 1999 250m 2:40.94 33.30	300m 3:13.81 32.87	0.76 350m 3:46.91 33.10	4:19.50 32.59	4.55	q
		8 100m	SCHIAZZANO Sveva 1:02.71 150m 1:35.95 32.54 33.24	200m 2:09.20 33.25	8 OCT 1999 250m 2:42.32 33.12	ITA 300m 3:15.67 33.35	0.74 350m 3:48.63 32.96	4:20.16 31.53	5.21	q
			HUETE CARRASCO Est 1:02.55 150m 1:35.56 32.47 33.01	33.22	33.08	33.43	33.23		5.43	
50m	30.13	100m	PIECHOTA Paulina Barb 1:03.09 150m 1:35.90 32.96 32.81	200m 2:09.01 33.11	250m 2:41.86 32.85	300m 3:15.46 33.60	350m 3:48.56 33.10	4:21.10 32.54	6.15	
50m	29.68	100m	CASTRO ATALAYA Mari 1:02.43 150m 1:35.07 32.75 32.64	200m 2:08.35	250m 2:41.52	300m 3:15.27	350m 3:48.41	4:21.29 32.88	6.34	
12 50m	29.40	3 100m	32.75 32.64 KRIVONOGOVA Irina 1:02.49 150m 1:35.83 33.09 33.34	200m 2:09.76 33.93	3 MAY 2000 250m 2:43.09 33.33	RUS 300m 3:17.12 34.03	0.68 350m 3:49.70 32.58	4:21.64 31.94	6.69	
13 50m	3 29.62	5 100m	1:02.49 150m 1:35.83 33.09 33.34 van ENGELEN Laura 1:02.35 150m 1:35.62 32.73 33.27 BOY Lea 1:02.69 150m 1:36.25 32.68 33.56	200m 2:09.63 34.01	4 OCT 2000 250m 2:43.04 33.41	NED 300m 3:16.80 33.76	0.87 350m 3:50.12 33.32	4:21.89 31.77	6.94	
14 50m	30.01	6 100m	BOY Lea 1:02.69 150m 1:36.25 32.68 33.56	200m 2:09.70 33.45	24 JAN 2000 250m 2:43.20 33.50	GER 300m 3:17.14 33.94	0.81 350m 3:50.51 33.37	4:21.91 31.40	6.96	
15 50m	5 30.63	100m	1:03.17 150m 1:35.99 32.54 32.82	200m 2:08.99 33.00	27 DEC 1999 250m 2:42.06 33.07	300m 3:15.90 33.84	0.85 350m 3:49.49 33.59	4:22.93 33.44	7.98	
	29.83	7 100m	CROMPTON Madeleine	200m 2:08.84	1 APR 2000 250m 2:42.02	GBR 300m 3:15.70	0.69 350m 3:49.24	4:23.29	8.34	
	3 29.94	4 100m	32.62 33.07 HOLM Josephine 1:02.88 150m 1:36.23 32.94 33.35	200m 2:09.69 33.46	17 FEB 1999 250m 2:43.41 33.72	DEN 300m 3:17.12 33.71	0.71 350m 3:50.44 33.32	4:23.79 33.35	8.84	





SWW014900_74A 1.0















Page 1 of 3



WED 24 JUN 2015 09:45

Swimming Üzgüçülük

Women's 400m Freestyle

Qadınlar 400 metr sərbəst üsul

Heats

seçmə yarışlar




Results Summary

EVENT NUMBER 14

Heats

ank	Heat	Lane	Name			Date of Birth	NOC Code	R.T.	Time	Time Behind
18	5	0	CANO	MINARRO Marta		20 JAN 2000	ESP	0.72	4:24.12	9.17
50m	28.98	100m	1:01.12	150m 1:34.54	200m 2:08.27	250m 2:42.87	300m 3:17.31	350m 3:51.62		
			32.14	33.42	33.73	34.60	34.44 NOR 300m 3:17.35	34.31		
19	3	1	LOEVB	SERG Marte	000 0.10.51	30 APR 1999	NOR	0.72	4:24.26	9.31
50m	30.13	100m	1:03.15	150m 1:36.36 33.21	200m 2:10.01	250m 2:43.40 33.39	300m 3:17.35 33.95	350m 3:51.32 33.97	32.94	
20	5	Ω	OTAVA	Aino	33.03	10 MAP 1000	FINI	0.68	4:25.83	10.88
50m	30.40	100m	1:03.16	150m 1:36.69	200m 2:10.55	250m 2:44.74	FIN 300m 3:19.13	350m 3:53.36	4.23.03	10.00
00	00.10		32.76	33.53	33.86	34.19	34.39	34.23	32.47	
21	5	2	MROZII	NSKI Julia		16 FEB 2000	34.39 GER	0.72	4:26.14	11.19
50m	29.17	100m	1:03.26	150m 1:36.87	200m 2:10.88	250m 2:44.05	300m 3:18.57	350m 3:52.58		
			34.09	33.61	34.01	33.17	34.52	34.01	33.56	
						5 APR 1999	CRO	0.92	4:26.74	11.79
50m	30.12			150m 1:36.56	200m 2:10.74	250m 2:44.80	300m 3:19.36 34.56	350m 3:53.44	33.30	
00	4			34.20	34.18	34.06	34.56	34.08		44.00
23 50m	20.37	100m	11MCHI	LNKU valeriia	200m 2:00 44	5 MAK 1999	UKR 300m 3:19.03	0.69	4:26.88	11.93
อบเท	29.31	IUUIN	32.36	33.30	34.41	230111 2:43.86	35.17	34.63	33.22	
23	4	0	PFTR∩	VA Mariana	0	15 APR 2000	35.17 RUS	0.67	4:26.88	11.93
50m	30.94	100m	1:03.64	150m 1:37.29	200m 2:11.42	250m 2:45.71	300m 3:19.77	350m 3:53.97		11.30
			32.70	33.65	34.13	34.29	34.06	34.20	32.91	
25	3	9	ADAMO	CZYK Julia Weror	nika	8 FEB 1999	POL	0.81	4:27.64	12.69
		100m	1:04.42	150m 1:38.38	200m 2:12.88	250m 2:46.96	300m 3:20.78	350m 3:54.62		
			33.71	33.96	34.50	34.08	33.82	33.84	33.02	
26	2	3	MILETI	C Kristina		21 APR 2000	CRO 300m 3:20.87	0.97	4:27.79	12.84
50m	31.31	100m	1:04.62	150m 1:38.94	200m 2:13.37	250m 2:46.69	300m 3:20.87	350m 3:55.25	32.54	
07	0	0	33.31	34.32	34.43	33.32	34.18 SMR	34.38	4:28.98	44.00
21	20.00	400	GIOVAI	NNINI Elena	200 2:11 76	22 SEP 1999	300m 3:20.44	0.70 350m 3:54.82	4:28.98	14.03
50M	30.82	100m	32.88	150m 1:37.44 33.74	200m 2:11.76 34.32	250m 2:45.76 34.00	300m 3:20.44 34.68	350m 3:54.82 34.38	34.16	
28	5	7	IIIHAS	7 lanka		29 FFR 2000	34.68 HUN 300m 3:21.58	0.81	4:29.03	14.08
50m	30.89	100m	1:04.04	150m 1:38.30	200m 2:12.55	250m 2:46.97	300m 3:21.58	350m 3:55.80	4.23.03	14.00
			33.15	34.26	34.25	34.42	34.61	34.22	33.23	
29	3	8	FRIDRI	KSDOTTIR Sunn	eva	19 SEP 1999	ISL 300m 3:21.04	0.70	4:29.31	14.36
50m	30.42	100m	1:03.45	150m 1:37.36	200m 2:12.17	250m 2:46.68	300m 3:21.04	350m 3:55.45		
			33.03	33.91	34.81	34.51	34.36 SWE	34.41	33.86	
30	1	5	ERIKSS	SON Hanna		4 DEC 1999	SWE	0.78	4:29.47	14.52
50m	29.72	100m	1:02.31	150m 1:36.04	200m 2:10.37	250m 2:45.07	300m 3:19.94 34.87	350m 3:54.55 34.61		
24	4	0	CDEVA	D Amin	34.33	34.70	34.07 CDD	0.70	4:30.14	45.40
51 50m	20.09	100m	1:02 17	150m 1:35 51	200m 2:00 49	24 IVIA Y 2000	SRB 300m 3:19.25	U./b	4:30.14	15.19
50111	23.30		32.19	33.34	33.97	34.42	35.35	35.63	35.26	
32	3		BRO Si	iane		5 MAR 1999	DEN	0.79	4:30.47	15.52
50m	29.64	100m	1:02.74	150m 1:36.29	200m 2:10.54	250m 2:44.92	DEN 300m 3:20.31	350m 3:55.52		10.02
			33.10		34.25			35.21	34.95	
	2		FARIA	Ana Rita		16 JUN 2000	POR	0.82	4:30.72	15.77
50m	30.86	100m		150m 1:38.72				350m 3:57.01		
	_	_		34.37				34.74	33.71	
	3			SISCA CABRAL N				0.82	4:30.83	15.88
50m	30.41	100m		150m 1:36.77 33.28	200m 2:11.08 34.31		300m 3:21.03 35.53	350m 3:56.19 35.16	34.64	
35	2	6	BENNE		04.01			0.74	4:30.95	16.00
	30.98			150m 1:38.80		25 JUN 1999 250m 2:47.64		0.74 350m 3:56.83	4.30.33	10.00
20111	30.00	.00111		34.59			34.72	34.47	34.12	
36	2	1		ECKAITE Greta		18 NOV 2000		0.76	4:31.69	16.74
	30.02			150m 1:37.04	200m 2:12.17		300m 3:22.00	350m 3:57.19		
				33.89	35.13	34.47	35.36	35.19	34.50	
37	3	7	UHL Es	sther		14 MAR 1999	AUT	0.70	4:32.40	17.45
50m	30.48	100m		150m 1:37.85		250m 2:47.47		350m 3:57.92		
			33.39	33.98	34.70	34.92	35.30	35.15	34.48	





SWW014900_74A 1.0

















WED 24 JUN 2015 09:45

Swimming Üzgüçülük

Women's 400m Freestyle

Qadınlar 400 metr sərbəst üsul

Heats

seçmə yarışlar



Results Summary

EVENT NUMBER 14

Heats

ınk Hea	ıt	Lane	Name			Date of Birth	NOC Code	R.T.	Time	Time Behind
38 50m 30.89	1	4 100m	UDUC I	Maja 150m 1:38.60	200m 2:13.57	2 NOV 1999 250m 2:48.99	SLO 300m 3:24.32	0.89 350m 3:59.62		18.98
39	2	7					35.33 TUR 300m 3:23.21		34.31 4:34.91	19.96
50m 30.39)	100m					300m 3:23.21 36.04		35.32	
40 50m 31.26	2	9 100m	1:04.91	Helena 150m 1:39.65	200m 2:15.06	12 JUN 2000 250m 2:50.11	DEN 300m 3:25.85	0.78 350m 4:01.32	4:35.32	20.37
			KOLBE	INSDOTTIR Eyd	is	12 OCT 2000	35.74 ISL 300m 3:25.93	0.86	34.00 4:35.47	20.52
			33.56	35.21	35.31	35.10	35.90	34.93	34.61	24.00
			1:05.32	150m 1:39.97	200m 2:15.36	250m 2:51.17	ROU 300m 3:26.87 35.70	350m 4:02.24		21.92
43 50m 31.11	1	3 100m	BAGUL 1:05.13	EY Katie 150m 1:40.30	200m 2:15.98	8 MAR 2000 250m 2:51.59	IRL 300m 3:27.21	0.90 350m 4:02.78	4:37.15	22.20
			MEDOS	SEVIC Lamija		14 OCT 2000	35.62 BIH	0.85	34.37 4:43.73	28.78
50m 30.82	2	100m	1:04.88 34.06	150m 1:40.29 35.41	200m 2:16.64 36.35	250m 2:52.32 35.68	300m 3:29.62 37.30	350m 4:07.22 37.60	36.51	
45 50m 33.77	. 1	6 100m	1:10.98	150m 1:48.94	200m 2:27.25	250m 3:05.36	ALB 300m 3:44.08	350m 4:23.01		45.41
			37.21	37.96	38.31	38.11	38.72	38.93	37.35	

LEGEND

ER European record

G

GR European Games Record Qualified for the next phase

R.T. Reaction time

WJ World Junior record

WR World record



















WED 24 JUN 2015 10:15

Swimming Üzgüçülük

Men's 200m Butterfly

Kişilər 200 metr batterflay

Heats

seçmə yarışlar



Results Summary

EVENT NUMBER 15

	Record		Splits		Name	NOC Code	Location	Date
WR	1:51.51	24.76	52.88	1:21.93	PHELPS Michael	USA	Rome (ITA)	29 JUL 2009
ER	1:52.70	25.58	54.59	1:23.39	CSEH Laszlo	HUN	Beijing (CHN)	13 AUG 2008
WJ	1:55.92	26.62	55.97	1:25.23	SELISKAR Andrew	USA	Kihei, Maui (USA)	27 AUG 2014

Heats

Rank	Heat	Lane	Name	Date of Birth	NOC Code	R.T.	50m	100m	150m	Time	Time Behind
1	3	4	CARINI Giacomo	2 JUL	ITA	0.68	26.16	55.69 G		1:58.99	GR
				1997				29.53	31.03	32.27	q
2	4	4	PAKHOMOV Daniil	5 AUG 1998	RUS	0.68	27.52	58.14 30.62	1:29.15 31.01	2:00.11 30.96	1.12 q
3	4	3	ANTIPOV Daniil	2 JUL	RUS	0.65	26.39	57.45	1:29.05	2:00.32	1.33 q
				1997				31.06	31.60	31.27	•
4	1	5	SHEVLIAKOV Roman	26 AUG	RUS	0.70	26.03	57.41 G	1:29.39	2:01.07	2.08
				1998				31.38	31.98	31.68	
5	2	5	MARSAU Matthias	25 NOV	FRA	0.72	27.10	57.91	1:29.53	2:01.15	2.16 q
6	2	6	OZCAN Kaan	1997	TUR	0.04	27.40	30.81 58.09	31.62 1:30.12	31.62 2:01.16	0.17 ~
6	2	0	OZCAN Kaan	18 AUG 1998	TUR	0.84	27.40	30.69	32.03	31.04	2.17 q
7	4	1	ADAMCZYK Patryk Piotr	18 APR	POL	0.80	27.37	58.82	1:29.97	2:01.28	2.29 q
•			7.57.11.02 1 1 1 1 au y 1 1 1 0 1	1997	. 02	0.00		31.45	31.15	31.31	2.20 4
8	4	5	BRANDT Moritz	13 AUG	GER	0.81	27.09	58.52	1:30.08	2:01.44	2.45 q
				1998				31.43	31.56	31.36	
9	2	3	CHRZANOWSKI Damian Arkadiusz		POL	0.68	27.22	58.27	1:29.78	2:01.47	2.48 q
				1998				31.05	31.51	31.69	
10	3	5	FERRARO Christian	13 NOV	ITA	0.71	27.08	57.65	1:29.25	2:01.53	2.54 q
44	4	0	TEKALIED Mania	1997	LILINI	0.07	26.00	30.57	31.60	32.28	2.04
11	4	2	TEKAUER Mark	5 FEB 1998	HUN	0.67	26.88	57.44 30.56	1:29.53 32.09	2:01.93 32.40	2.94 q
12	2	4	TESCH Johannes	2 JAN	GER	0.67	26.25	57.27 G		2:02.31	3.32 q
12	_		120011 donamies	1997	OLIV	0.07	20.20	31.02	32.53	32.51	0.02 q
13	4	6	KYNIGAKIS Athanasios Charalamp		GRE	0.69	27.30	58.48	1:30.43	2:02.70	3.71 q
				1998				31.18	31.95	32.27	
14	4	7	LITCHFIELD Joe	8 JUL	GBR	0.64	27.03	58.22	1:30.33	2:03.08	4.09 q
				1998				31.19	32.11	32.75	
15	2	7	MALM Markus	7 APR	SWE	0.73	27.90	58.79	1:30.09	2:03.09	4.10 q
40	0	0		1997	ODD	0.05	07.00	30.89	31.30	33.00	4.40
16	3	6	CHISHOLM Kyle	4 DEC 1997	GBR	0.65	27.26	58.03 30.77	1:30.28 32.25	2:03.15 32.87	4.16 q
17	4	8	ZURAWICZ Mateusz Mikolaj	25 MAR	POL	0.80	27.83	59.55	1:32.17	2:03.74	4.75
.,		O	2017AVIO2 Mateu32 Mikolaj	1997	I OL	0.00	27.00	31.72	32.62	31.57	4.70
18	3	9	MILCEVIC Filip	25 JUL	AUT	0.76	27.15	58.20	1:29.98	2:03.90	4.91 q
			•	1997				31.05	31.78	33.92	•
19	3	1	BERTOLDI Matteo	3 AUG	ITA	0.68	27.27	58.42	1:30.42	2:03.91	4.92
				1997				31.15	32.00	33.49	
20	2	2	ADAMOVYCH Ivan	18 JUN	UKR	0.69	27.18	58.91	1:31.17	2:04.53	5.54
0.4	4		PARRENA LORONO Jestes	1997	CCD	0.70	20.06	31.73	32.26 1:31.26	33.36	E C4
21	1	4	BARRENA LORONO Javier	13 MAR 1997	ESP	0.73	28.26	59.11 30.85	32.15	2:04.63 33.37	5.64
22	2	1	DEMSAR Blaz	23 MAR	SLO	0.69	27.82	59.45	1:31.67	2:04.70	5.71
~~	_	'	Jamoni Sida	1997	020	0.00		31.63	32.22	33.03	0.7 1
23	3	3	SCHOEN Paulus	29 MAR	GER	0.74	26.46	56.91	1:30.10	2:05.65	6.66
				1998				30.45	33.19	35.55	
24	1	3	VASHAKIDZE Akaki	29 JAN	GEO	0.65	26.62	57.82	1:30.90	2:05.95	6.96
	_	_		1998				31.20	33.08	35.05	
25	3	8	NARDOZZA Enzo	15 MAR	ITA	0.87	26.93	58.12	1:31.32	2:06.92	7.93
				1997				31.19	33.20	35.60	





SWM022900_74A 1.0

















WED 24 JUN 2015 10:15

Swimming Üzgüçülük

Men's 200m Butterfly

Kişilər 200 metr batterflay

Heats

seçmə yarışlar



Results Summary

EVENT NUMBER 15

Heats

Rank	Heat	Lane	Name	Date of Birth	NOC Code	R.T.	50m	100m	150m	Time	Time Behind	
26	2	8	MARTYNIUK Denys	11 FEB	UKR	0.74	28.31	1:00.68	1:33.94	2:07.16	8.17	
				1998				32.37	33.26	33.22		
27	4	0	KERMAN Henry	22 MAY	SWE	0.70	27.71	59.48	1:32.82	2:07.77	8.78	
				1997				31.77	33.34	34.95		
28	2	0	REMUND Cla	26 JUL	SUI	0.72	27.84	59.77	1:32.79	2:07.94	8.95	
				1998				31.93	33.02	35.15		
29	3	7	GEZMIS Erge	17 JAN	TUR	0.76	27.87	59.88	1:34.41	2:08.03	9.04	
				1998				32.01	34.53	33.62		
30	3	0	KOSYLO Nazarii	2 JAN	UKR	0.72	27.97	59.27	1:32.61	2:08.62	9.63	
				1997				31.30	33.34	36.01		
31	3	2	VEKOVISHCHEV Mikhail	5 AUG	RUS	0.71	27.67	1:00.39	1:34.72	2:09.79	10.80	
				1998				32.72	34.33	35.07		
32	4	9	VANHUYS Logan	18 APR	BEL	0.73	27.92	1:01.56	1:35.72	2:10.71	11.72	
				1997				33.64	34.16	34.99		

LEGEND

ER European record R.T. Reaction time

G GenderWJ World Junior record

GR European Games Record

WR World record

Qualified for the next phase

SWM022900_74A 1.0

















WED 24 JUN 2015 10:29

Swimming Üzgüçülük

Women's 200m Breaststroke Qadınlar 200 metr bras

Heats

seçmə yarışlar



Results Summary

EVENT NUMBER 16

	Record		Splits		Name	NOC Code	Location	Date
WR	2:19.11	31.80	1:07.27	1:42.89	MOELLER - PEDERSE	DEN	Barcelona (ESP)	1 AUG 2013
ER	2:19.11	31.80	1:07.27	1:42.89	MOELLER - PEDERSE	DEN	Barcelona (ESP)	1 AUG 2013
WJ	2:23.12				Target Time			31 AUG 2013

Heats

Rank	Heat	Lane	Name	Date of Birth	NOC Code	R.T.	50m	100m	150m	Time	Time Behind
1	4	4	ASTASHKINA Maria	5 APR	RUS	0.69	33.48	1:10.93 G		2:25.54	GR
2	4	5	BLACK Layla	1999 2 AUG 2000	GBR	0.69	34.38	37.45 1:12.84 38.46	37.21 1:51.11 38.27	37.40 2:28.71 37.60	q 3.17 q
3	4	3	COATES Georgia	19 FEB 1999	GBR	0.79	34.15	1:11.78 37.63	1:49.75 37.97	2:28.75 39.00	3.21 q
4	2	4	CHIKUNOVA Daria	12 APR 1999	RUS	0.71	33.06	1:11.27 G 38.21		2:28.94 39.01	3.40 q
5	2	5	WOOD Abbie	2 MAR 1999	GBR	0.77	34.09	1:11.88 37.79	1:50.38 38.50	2:29.03 38.65	3.49
6	3	5	CAIN Emma	8 AUG 1999	GBR	0.66	34.78	1:12.49 37.71	1:51.12 38.63	2:29.82 38.70	4.28
7	3	4	VERONA Giulia	22 JAN 1999	ITA	0.74	33.85	1:11.23 G 37.38	1:50.64 39.41	2:30.28 39.64	4.74 q
8	3	1	BRAATHEN Ariel	28 MAY 1999	NOR	0.64	34.21	1:13.17 38.96	1:52.98 39.81	2:32.66 39.68	7.12 q
9	3		SCHWAIGER Annabelle	11 NOV 1999	AUT	0.75	34.80	1:13.82 39.02	1:53.43 39.61	2:33.36 39.93	7.82 q
10	2		KLANCAR Neza	19 FEB 2000	SLO	0.78	35.77	1:14.78 39.01	1:54.34 39.56	2:34.23 39.89	8.69 q
11	3		MICHELS Lise	3 APR 1999	BEL	0.75	34.66	1:14.13 39.47	1:54.32 40.19	2:34.99 40.67	9.45 q
12	3		PEREIRA Raquel	6 JAN 2000	POR	0.77	34.97	1:14.83 39.86	1:55.59 40.76	2:35.51 39.92	9.97 q
13	2		WALLBERG Sara	15 AUG 1999	SWE	0.85	34.63	1:14.39 39.76	1:54.21 39.82	2:36.11 41.90	10.57 q
14	3		KONTOGEORGOU Eleni	9 JUL 2000	GRE	0.68	35.68	1:15.14 39.46	1:55.41	2:36.30 40.89	10.76 q
15	1		PEDERSEN Josefine	17 MAY 1999	DEN	0.68	34.66	1:13.99 G 39.33	40.70	2:36.54 41.85	11.00 q
16	4		VOVK Tara	15 FEB 2000	SLO	0.74	35.09	1:14.51 39.42	1:55.02 40.51	2:36.67 41.65	11.13 q
17	4		FRANCESCHI Sara	1 FEB 1999	ITA	0.84	35.46	1:14.75 39.29	1:55.35 40.60	2:36.68 41.33	11.14 q
18	2		LILLMAN Essi-maria	30 MAY 2000	FIN	0.77	36.39	1:16.02 39.63 1:14.13	1:56.29 40.27	2:37.53 41.24	11.99 q
19	3		McSHARRY Mona	21 AUG 2000	IRL	0.70	33.89	40.24 1:13.36	1:55.59 41.46 1:54.79	2:37.87 42.28	12.33
20	4		RANGE Phillis	25 DEC 1999	GER	0.76	34.26 35.89	39.10	41.43 1:57.16	2:37.99 43.20	12.45
21			MIKHALAP Viktoryia	9 MAR 1999	BLR	0.75		1:16.46 40.57	40.70	2:38.00 40.84	12.46
22	4		MEDIC Mila	25 JAN 2000	SRB	0.71	35.32	1:14.89 39.57	1:56.19 41.30	2:39.15 42.96	13.61
23	2		KUDAKO Tetiana	22 MAR 2000	UKR	0.79	35.75	1:16.68 40.93	1:57.15 40.47	2:39.24 42.09	13.70
24	1		PAVLIKOVSKA Zuzana	6 SEP 1999	SVK	0.80	35.36	1:15.35 39.99	1:56.86 41.51	2:39.25 42.39	13.71
25	3	9	LEITNER Zsofia	25 OCT 2000	HUN	0.75	35.20	1:14.70 39.50	1:56.73 42.03	2:39.55 42.82	14.01





















WED 24 JUN 2015 10:29

Swimming Üzgüçülük

Women's 200m Breaststroke

Qadınlar 200 metr bras

Heats

seçmə yarışlar



Results Summary

EVENT NUMBER 16

Heats

Rank	Heat	Lane	Name	Date of Birth	NOC Code	R.T.	50m	100m	150m	Time	Time Behind	
26	2	0	KOIVU Sini	29 JUL	FIN	0.72	35.26	1:15.32	1:56.95	2:39.66	14.12	
				1999				40.06	41.63	42.71		
27	3	0	GNIDENKO Yuliya	17 OCT	UKR	0.73	36.11	1:16.13	1:58.01	2:40.22	14.68	
				2000				40.02	41.88	42.21		
28	4	0	KILGALLEN Niamh	2 APR	IRL	0.76	36.49	1:18.31	2:00.42	2:41.17	15.63	
				1999				41.82	42.11	40.75		
29	2	7	VINICENCO Alexandra	18 JAN	MDA	0.76	35.34	1:16.47	1:58.98	2:42.03	16.49	
				2000				41.13	42.51	43.05		
30	4	8	GRAF Marie	30 MAR	GER	0.72	36.37	1:16.94	1:59.31	2:42.20	16.66	
				1999				40.57	42.37	42.89		
31	4	1	KOSKI Moona	8 JAN	FIN	0.79	37.19	1:18.93	2:00.95	2:43.23	17.69	
				1999				41.74	42.02	42.28		
32	1	3	HJELM Asbjorg	8 JUL	LEN	0.75	38.56	1:21.91	2:06.37	2:50.90	25.36	
			-	1999				43.35	44.46	44.53		

LEGEND

ER European record R.T. Reaction time

WJ World Junior record

GR European Games Record

WR World record

Qualified for the next phase









G













WED 24 JUN 2015 10:46

Swimming

Üzgüçülük

Men's 200m Individual Medley

Kişilər 200 metr Individual Medley

Heats

seçmə yarışlar



Results Summary

EVENT NUMBER 17

	Record		Splits		Name	NOC Code	Location	Date
WR	1:54.00	24.89	53.48	1:26.51	LOCHTE Ryan	USA	Shanghai (CHN)	28 JUL 2011
ER	1:55.18	24.72	53.78	1:27.40	CSEH Laszlo	HUN	Rome (ITA)	29 JUL 2009
WJ	1:59.19	25.72	57.67	1:31.28	BENTZ Gunnar	USA	Irvine (USA)	10 AUG 2014

Heats

Rank	Heat	Lane	Name	Date of Birth	NOC Code	R.T.	50m	100m	150m	Time	Time Behind
1	3	3	STEFFAN Sebastian	1 JAN	AUT	0.66	26.00	57.87	1:32.82	2:01.75	GR
•	0	0	LODEO Octobel	1997	DOD	0.74	00.00	31.87	34.95	28.93	q
2	3	2	LOPES Gabriel	15 MAY 1997	POR	0.71	26.39	56.68 30.29	1:31.98 35.30	2:02.72 30.74	0.97 q
3	5	6	CHUPKOV Anton	22 FEB	RUS	0.67	26.93	58.95	1:32.50	2:02.85	1.10 q
				1997				32.02	33.55	30.35	•
4	5	4	GLESSI Lorenzo	11 JAN	ITA	0.74	26.40	57.61	1:34.11	2:03.53	1.78 q
_	_			1998			00.00	31.21	36.50	29.42	4.00
5	5	3	SOS Daniel	10 AUG 1998	HUN	0.69	26.90	57.74 30.84	1:34.26 36.52	2:03.58 29.32	1.83 q
6	5	2	BERRY Theo	21 SEP	FRA	0.71	26.91	59.16	1:34.41	2:03.59	1.84 q
·	3		BERRY THEO	1997	TIVA	0.71	20.0.	32.25	35.25	29.18	1.0 + 4
7	4	3	WALTON Martyn	17 AUG	GBR	0.69	26.49	57.10	1:34.10	2:04.01	2.26 q
				1997				30.61	37.00	29.91	
8	3	5	SOKOLOV Nikolay	15 SEP	RUS	0.63	26.78	58.14	1:34.14	2:04.03	2.28 q
_	_	_		1997			00.55	31.36	36.00	29.89	
9	5	/	OSINA Marek	4 JUN 1998	CZE	0.72	26.55	57.58 31.03	1:33.42 35.84	2:04.16 30.74	2.41 q
10	3	6	ZBUTOWICZ Karol	13 FEB	POL	0.68	27.24	58.46	1:34.44	2:04.42	2.67 q
10	3	O	2B010Wi02 Raioi	1998	I OL	0.00		31.22	35.98	29.98	2.07 q
11	3	7	HENTSCHEL Paul	3 JUN	GER	0.74	26.77	59.50	1:36.31	2:04.44	2.69 q
				1997				32.73	36.81	28.13	•
12	4	4	PARKINSON Jarvis	20 AUG	GBR	0.65	26.60	59.05	1:35.57	2:04.62	2.87 q
		_		1998			00.05	32.45	36.52	29.05	
12	4	6	BALYBERDIN Igor	7 FEB 1997	RUS	0.64	26.65	58.12	1:34.44	2:04.62	2.87
14	4	2	BERTOLDI Matteo	3 AUG	ITA	0.67	26.99	31.47 58.92	36.32 1:34.66	30.18 2:05.04	3.29 q
1-4	4	2	BERTOLDI Matteo	1997	ПА	0.07	20.00	31.93	35.74	30.38	3.29 q
15	3	4	CASANOVAS SKOUBO Joan	24 JAN	ESP	0.63	26.52	57.90	1:35.03	2:05.16	3.41 q
				1997				31.38	37.13	30.13	•
16	5	8	ERIKSSON Oskar	8 FEB	SWE	0.64	26.93	58.19	1:35.98	2:05.99	4.24 q
47	4	-	LACUEED Language	1997	0111	0.00	07.05	31.26	37.79	30.01	4.00
17	4	/	LAEUFFER Jacques	4 DEC 1997	SUI	0.69	27.05	59.63 32.58	1:35.02 35.39	2:06.37 31.35	4.62 q
18	4	8	BROWN James	11 MAR	IRL	0.74	27.57	59.96	1:36.19	2:06.55	4.80
	-	O	Divovii danies	1997	11 (12	0.14		32.39	36.23	30.36	4.00
19	2	7	HAKAN Batuhan	22 JUL	TUR	0.76	27.53	1:00.25	1:36.68	2:06.61	4.86
				1998				32.72	36.43	29.93	
20	3	8	PERNER Nico	22 AUG	GER	0.71	27.42	1:01.35	1:37.01	2:07.06	5.31
24	5	E	HULME Joe	1998	CDD	0.76	26.81	33.93 56.75	35.66 1:35.25	30.05	F 24
21	5	5	HULINE JOE	13 JUN 1997	GBR	0.76	20.01	29.94	38.50	2:07.09 31.84	5.34
22	4	1	FREDRIKSSON Petter	24 FEB	SWE	0.78	27.44	57.78	1:35.77	2:07.19	5.44
				1997		5.70		30.34	37.99	31.42	····
23	5	1	LUCEV Ante	13 JUN	CRO	0.70	26.73	58.63	1:35.78	2:07.36	5.61
				1997				31.90	37.15	31.58	
24	3	1	FORSTENHAEUSLER Maximilian	7 FEB	GER	0.71	26.86	59.06	1:37.68	2:07.41	5.66
25	4	0	ALKAN Samet	1997 20 JAN	TUR	0.74	27.01	32.20 59.69	38.62 1:36.52	29.73 2:07.44	5.69
23	4	Э	ALIMIN Salliet	20 JAN 1998	IUK	0.74	۱ .0 ۱	32.68	36.83	30.92	3.03
				1000				02.00	55.55	30.02	





SWM052900_74A 1.0

















WED 24 JUN 2015 10:46

Swimming

Üzgüçülük

Men's 200m Individual Medley

Kişilər 200 metr Individual Medley

Heats

seçmə yarışlar



Results Summary

EVENT NUMBER 17

Heats

Rank	Heat	Lane	Namo	Date of	NOC	R.T.	50m	100m	150m	Time	Time
Naiik	пеас	Lane	Name	Birth	Code	κ.ι.	30111	100111	130111	Tille	Behind
26	5	9	NIESTROY Tobias	25 APR	GER	0.73	26.48	59.10	1:37.57	2:07.98	6.23
				1997				32.62	38.47	30.41	
27	2	3	DOYLE Benjamin	21 SEP	IRL	0.64	27.15	59.49	1:37.02	2:08.10	6.35
	0	0	ODIO AL IUNIA O Desellos	1997		0.00	26.00	32.34	37.53	31.08	0.00
28	2	9	GRIGALIUNAS Paulius	9 JUN 1997	LTU	0.66	26.89	1:01.69 34.80	1:36.71 35.02	2:08.41 31.70	6.66
29	2	6	BASHURA Pavel	12 AUG	BLR	0.66	27.15	59.39	1:38.00	2:08.57	6.82
23	2	O	BAOHORA Lavel	1997	DLIX	0.00	27.10	32.24	38.61	30.57	0.02
30	3	0	DAL Thomas	13 JUL	BEL	0.78	27.68	1:00.81	1:36.96	2:08.72	6.97
				1997				33.13	36.15	31.76	
31	2	2	VITAL Joao	13 JUN	POR	0.71	27.88	59.29	1:37.81	2:08.74	6.99
				1998				31.41	38.52	30.93	
32	4	5	CARINI Giacomo	2 JUL	ITA	0.70	26.43	1:00.62	1:38.52	2:08.78	7.03
				1997				34.19	37.90	30.26	
33	2	1	HEIN Silver	9 MAY	EST	0.73	27.98	1:00.77	1:37.22	2:09.64	7.89
0.4	0	0	MOORE As design	1997	IDI	0.00	07.00	32.79	36.45	32.42	0.04
34	3	9	MOORE Andrew	10 JAN 1998	IRL	0.69	27.06	1:00.81 33.75	1:39.52 38.71	2:09.79 30.27	8.04
35	1	5	MAKELA Niko	27 DEC	FIN	0.63	27.01	1:00.50	1:39.39	2:10.12	8.37
33	· ·	3	WARLEA NIKO	1998	1 111	0.03	27.01	33.49	38.89	30.73	0.57
36	1	4	ULATOWSKI Wojciech Artur	7 NOV	POL	0.77	27.20	1:00.07	1:38.83	2:10.33	8.58
	•			1998	. 0_	•		32.87	38.76	31.50	0.00
37	4	0	PIETRZAK Dawid Piotr	16 JUN	POL	0.74	27.37	59.92	1:39.06	2:10.60	8.85
				1997				32.55	39.14	31.54	
38	2	5	CORBY Alan	25 MAR	IRL	0.67	27.17	1:00.34	1:38.45	2:10.75	9.00
				1997				33.17	38.11	32.30	
39	2	4	DRORI Tomer	23 FEB	ISR	0.73	28.28	59.66	1:39.43	2:11.29	9.54
40			001101101111	1998	145.4	0.74	07.40	31.38 1:01.25	39.77	31.86	0.50
40	1	6	CONONOV Vlas	22 SEP 1997	MDA	0.74	27.12	34.13	1:39.29 38.04	2:11.31 32.02	9.56
41	5	0	PIDVALNYI IIIia	10 DEC	UKR	0.70	27.03	1:01.04	1:39.50	2:11.74	9.99
71	0	O	I IDVALINI I IIIId	1997	OIXIX	0.70	200	34.01	38.46	32.24	3.33
42	2	0	NIKOLOV Kaloyan	19 FEB	BUL	0.67	27.90	1:01.28	1:40.47	2:11.87	10.12
				1998				33.38	39.19	31.40	
43	2	8	PAPA ADAMS Kyriacos Andrea	2 MAR	CYP	0.76	28.69	1:03.62	1:41.79	2:11.94	10.19
				1997				34.93	38.17	30.15	
44	1	2	NEGRU Adrian	25 OCT	MDA	0.63	27.68	1:01.87	1:41.18	2:13.12	11.37
		_		1998				34.19	39.31	31.94	
45	1	3	SELI Karel	2 FEB	EST	0.66	27.74	1:02.49	1:43.06	2:16.58	14.83
				1998				34.75	40.57	33.52	

LEGEND

ER European recordWJ World Junior record

GR European Games RecordWR World record

q Qualified for the next phase

R.T. Reaction time



SWM052900_74A 1.0

















WED 24 JUN 2015 11:05

Swimming

Üzgüçülük

Mixed 4 x 100m Freestyle Relay

Qarışıq 4 x 100m sərbəst üsulla estafet yarışı



seçmə yarışlar




Results Summary

EVENT NUMBER 18

	Record		Splits		NOC (Relay)	Location	Date
WR	3:23.29	49.65	1:42.48	2:27.77	AUS - Australia	Perth (AUS)	1 FEB 2014
ER	3:25.02	48.78	1:36.79	2:30.62	ITA - Italy	Berlin (GER)	22 AUG 2014
WJ	3:27.02	50.94	1:44.98	2:33.59	CHN - China	Nanjing (CHN)	17 AUG 2014

Heats

Rank	Heat	Lane	NOC / Name	R.T.	50m	100m	Time	Time Behind
1	2	7	GER - Germany				3:36.08	GR
			LOHMAR Alexander (M)	0.78	24.49	51.03	51.03	q
			GOTTWALD Katrin (W)	0.25	26.98	56.33	1:47.36	
			van LOOCK Hana (W)	0.19	26.85	56.71	2:44.07	
			WALTER Konstantin (M)	0.30	24.51	52.01	3:36.08	
2	1	5	RUS - Russian Federation				3:36.36	0.28 q
			SHADRIN Igor (M)	0.72	24.85	51.00	51.00	
			BRIANSKII Aleksei (M)	0.27	24.80	50.57	1:41.57	
			BUINAIA Vasilissa (W)	0.49	26.90	57.20	2:38.77	
			CHERNIATINA Olesia (W)	0.38	27.21	57.59	3:36.36	
3	2	5	ITA - Italy				3:37.88	1.80 q
			FRIGO Manuel (M)	0.72	25.09	51.34	51.34	•
			PROIETTI COLONNA Alessio (M)	0.13	24.11	50.26	1:41.60	
			CUSINATO Ilaria (W)	0.43	27.59	57.76	2:39.36	
			TINELLI Camilla (W)	0.41	28.48	58.52	3:37.88	
4	1	7	GBR - Great Britain				3:38.66	2.58 q
		·	KURLE Cameron (M)	0.72	25.08	51.64	51.64	1
			CROMPTON Madeleine (W)	0.46	27.92	58.61	1:50.25	
			SPEERS Daniel (M)	0.28	24.25	51.82	2:42.07	
			FEATHERSTONE Hannah (W)	0.40	27.17	56.59	3:38.66	
5	2	3	FRA - France				3:39.23	3.15 q
ŭ	_	Ü	GARZOTTO Guillaume (M)	0.62	24.92	51.42	51.42	0.10 4
			CADIAT Maxime (M)	0.01	23.94	50.98	1:42.40	
			MAHIEU Pauline (W)	0.30	26.99	57.63	2:40.03	
			MARCHAL Lea (W)	0.41	28.33	59.20	3:39.23	
6	1	3	POL - Poland				3:39.53	3.45 q
U	'	3	BRZUS Michal (M)	0.69	25.09	51.64	51.64	3.43 q
			ROMAN Magdalena Paula (W)	0.30	27.48	58.31	1:49.95	
			NIEWIADOMSKA Adrianna Marianna (W)	0.23	27.54	58.79	2:48.74	
			CHUDY Michal (M)	0.08	23.97	50.79	3:39.53	
7	1	e	EST - Estonia	0.00	_0.07	55.10	3:39.83	3.75 q
,	ı	0	ZAITSEV Daniel (M)	0.64	24.26	50.71	50.71	3.75 q
			SIIM Cevin (M)	0.64	24.26	50.71	1:42.46	
			MARKVARDT Margaret (W)	0.26	27.53	58.92	2:41.38	
			ALNEK Kertu Ly (W)	0.41	27.87	58.45	3:39.83	
۰	1	4		0.00	21.01	00.40		462 =
8	1	1	TUR - Turkey	0.70	24.77	E4 60	3:40.70	4.62 q
			GEZMIS Erge (M)	0.70	24.77	51.68	51.68	
			OZCAN Kaan (M)	0.45	25.57	52.47 57.70	1:44.15	
			ELIGUL Sezin (W)	0.29 0.53	27.19	57.70 58.85	2:41.85	
_			ODABASI Zeynep (W)	0.53	28.42	58.85	3:40.70	E 40
9	1	4	AUT - Austria	0.70	04.07	FO 40	3:41.18	5.10
			MILCEVIC Filip (M)	0.72	24.97	52.19	52.19	
			OPATRIL Lena (W)	0.32	28.27	58.66	1:50.85	
			HECHENBICHLER Caroline (W)	0.35	28.33	59.24	2:50.09	
			GRUENBERGER Robin Michael (M)	0.18	24.60	51.09	3:41.18	





SWX411900_74B 1.0

















WED 24 JUN 2015 11:05

Swimming

Üzgüçülük

Mixed 4 x 100m Freestyle Relay

Qarışıq 4 x 100m sərbəst üsulla estafet yarışı

Heats

seçmə yarışlar



Results Summary

EVENT NUMBER 18

Heats

Rank	Heat	Lane	NOC / Name	R.T.	50m	100m	Time	Time Behind
10	2	2	UKR - Ukraine				3:42.88	6.80
			DENYSENKO Ivan (M)	0.66	25.28	52.34	52.34	
			TIMCHENKO Valeriia (W)	0.49	28.37	59.54	1:51.88	
			BOKAN Margaryta (W)	0.70	28.35	59.98	2:51.86	
			OHNOV Viacheslav (M)	0.35	24.53	51.02	3:42.88	
11	2	4	SUI - Switzerland				3:43.58	7.50
			LEUTHARD Manuel (M)	0.69	25.58	52.10	52.10	
			PETIGNAT Olivier (M)	0.37	25.04	52.44	1:44.54	
			PREISIG Zoe (W)	0.27	27.68	58.31	2:42.85	
			PETO Rebecca (W)	0.49	28.39	1:00.73	3:43.58	
12	2	6	HUN - Hungary				3:44.25	8.17
			LAVOTHA Oszkar (M)	0.64	25.15	52.49	52.49	
			JUHASZ Janka (W)	0.72	29.25	1:00.18	1:52.67	
			LEITNER Zsofia (W)	0.59	28.90	1:00.64	2:53.31	
			REMENYI Armin (M)	0.44	24.47	50.94	3:44.25	
13	2	1	AZE - Azerbaijan				3:53.39	17.31
			FAZEKAS Dorian (M)	0.64	25.46	54.07	54.07	
			BAYRAMOVA Alsu (W)	0.38	29.93	1:02.80	1:56.87	
			MANCHENKOVA Anna (W)	0.45	30.16	1:04.16	3:01.03	
			ANDRIANOV Ivan (M)	0.51	25.17	52.36	3:53.39	
	1	2	GRE - Greece				DNS	

LEGEND

DNS Did not startR.T. Reaction time

ER European record
WJ World Junior record

GR European Games RecordWR World record

Qualified for the next phase



















WED 24 JUN 2015 11:13

Swimming

Üzgüçülük

Men's 100m Freestyle

Kişilər 100 metr sərbəst üsul



Ilkin Dövrə Yarışları - Bərabərliyə görə keçirilən əlavə yarışlar 1



Results

EVENT NUMBER 13

	Record	Split	Name	NOC Code	Location	Date
WR	46.91	22.17	CIELO Cesar	BRA	Rome (ITA)	30 JUL 2009
ER	47.12	22.22	BERNARD Alain	FRA	Rome (ITA)	30 JUL 2009
WJ	48.25	23.34	PAULO DE SANTANA M	BRA	Nanjing (CHN)	22 AUG 2014
GR	49.46	23.98	SCOTT Duncan	GBR	Baku (AZE)	23 JUN 2015

Swim-Off 1

Rank	Lane	Name	NOC Code	R.T.	50m	Time	Time Behind
1	5	BORISAVLJEVIC Alexis	BEL	0.66	(2) 24.56	50.59 26.03	
2	4	BLASKOVIC Bruno	CRO	0.71	(1) 24.01	50.80	0.21

LEGEND

ER European record
WR World record

GR European Games Record

R.T. Reaction time

WJ World Junior record



SWM011951_73A1 1.0

















WED 24 JUN 2015 17:30

Swimming

Üzgüçülük

Men's 100m Backstroke

Kişilər 100 metr arxası üstə üzmə

Final

final yarışı



Results

EVENT NUMBER 6

	Record	Split	Name	NOC Code	Location	Date
WR	51.94	25.35	PEIRSOL Aaron	USA	Indianapolis (USA)	8 JUL 2009
ER	52.11	25.43	LACOURT Camille	FRA	Budapest (HUN)	10 AUG 2010
WJ	54.03	26.17	CHRISTOU Apostolos	GRE	Dordrecht (NED)	10 JUL 2014
GR	54.65	26.66	GREENBANK Luke	GBR	Baku (AZE)	23 JUN 2015

Final

Rank	Lane	Name	NOC Code	R.T.	50m	Time	Time Behind
1	4	GREENBANK Luke	GBR	0.67	(3) 26.54	54.76 28.22	
2	3	SHOPIN Filipp	RUS	0.56	(1) 26.20 G	54.81 28.61	0.05
3	5	ULRICH Marek	GER	0.62	(6) 26.76	55.35 28.59	0.59
4	2	HULME Joe	GBR	0.74	(7) 27.14	55.37 28.23	0.61
5	1	SOFIANIDIS Nikolaos	GRE	0.57	(5) 26.74	55.43 28.69	0.67
6	7	SKIERKA Jakub Daniel	POL	0.64	(8) 27.16	55.62 28.46	0.86
7	8	GLINTA Robert	ROU	0.63	(2) 26.48	55.91 29.43	1.15
8	6	TSMYH Mikita	BLR	0.70	(3) 26.54	56.00 29.46	1.24

LEGEND

ER European record WJ

World Junior record

G Gender WR World record GR European Games Record

R.T. Reaction time



















WED 24 JUN 2015 17:34

Swimming

Üzgüçülük

Women's 400m Freestyle

Qadınlar 400 metr sərbəst üsul





Results

EVENT NUMBER 14

	Record		Splits		Name	NOC Code	Location	Date
WR	3:58.37	57.87	1:58.30	2:58.74	LEDECKY Kathleen	USA	Gold Coast (AUS)	23 AUG 2014
ER	3:59.15	58.66	1:59.42	2:59.93	PELLEGRINI Federica	ITA	Rome (ITA)	26 JUL 2009
WJ	3:58.37	57.87	1:58.30	2:58.74	LEDECKY Kathleen	USA	Gold Coast (AUS)	23 AUG 2014
GR	4:14.95	1:02.16	2:06.37	3:11.66	OPENYSHEVA Arina	RUS	Baku (AZE)	24 JUN 2015

Final

Rank La	ne Name			NOC Code		R.T.	Time	Time Behind
1	4 OPENYSHE	VA Arina		RUS		0.65	4:08.81	GR
50m (1) 29.07	100m (1) 59.96 30.89	150m (1) 1:31.69 31.73	200m (1) 2:03.49 31.80	G250m (1) 2:35.16 31.67	300m (1) 3:07.13 31.97	350m (1) 3:38.70 31.57	30.11	
2	2 KULLMANN	l Leonie		GER		0.77	4:12.16	3.35
50m (2) 29.20	100m (2) 1:01.01 31.81	150m (2) 1:32.99 31.98	200m (2) 2:05.08 32.09	250m (2) 2:36.87 31.79	300m (2) 3:09.11 32.24	350m (2) 3:41.06 31.95	31.10	
3	5 KIRPICHNII	KOVA Anastasiia		RUS		0.82	4:13.13	4.32
50m (4) 29.79	100m (3) 1:01.55 31.76	150m (3) 1:33.62 32.07	200m (3) 2:05.97 32.35	250m (4) 2:38.48 32.51	300m (3) 3:10.64 32.16	350m (4) 3:43.10 32.46	30.03	
4	6 HIBBOTT H	olly		GBR		0.78	4:13.17	4.36
50m (5) 29.82	100m (5) 1:01.75 31.93	150m (4) 1:33.88 32.13	200m (4) 2:06.15 32.27	250m (3) 2:38.46 32.31	300m (4) 3:11.00 32.54	350m (3) 3:42.94 31.94	30.23	
5	3 la CAVA Gi	ovanna		ITA		0.79	4:17.99	9.18
50m (8) 30.44	100m (7) 1:02.14 31.70	150m (6) 1:34.67 32.53	200m (5) 2:07.39 32.72	250m (5) 2:40.41 33.02	300m (5) 3:13.65 33.24	350m (5) 3:46.68 33.03	31.31	
6	7 MARCHAL	Lea		FRA		0.65	4:19.67	10.86
50m (6) 29.98	100m (6) 1:01.98 32.00	150m (7) 1:34.93 32.95	200m (6) 2:07.83 32.90	250m (7) 2:41.44 33.61	300m (6) 3:14.58 33.14	350m (7) 3:48.08 33.50	31.59	
7	8 SCHIAZZAN	NO Sveva		ITA		0.70	4:19.70	10.89
50m (7) 30.40	100m (8) 1:02.77 32.37	150m (8) 1:35.44 32.67	200m (8) 2:08.41 32.97	250m (7) 2:41.44 33.03	300m (7) 3:14.74 33.30	350m (6) 3:47.85 33.11	31.85	
8	1 RUIZ BRAV	O Paula		ESP		0.79	4:22.22	13.41
50m (3) 29.36	100m (4) 1:01.70 32.34	150m (5) 1:34.43 32.73	200m (7) 2:08.03 33.60	250m (6) 2:41.33 33.30	300m (8) 3:15.18 33.85	350m (8) 3:49.05 33.87	33.17	

LEGEND

ER European record WJ

World Junior record

G Gender WR World record GR European Games Record

R.T. Reaction time



















WED 24 JUN 2015 17:42

Swimming Üzgüçülük

Men's 100m Freestyle

Kişilər 100 metr sərbəst üsul

Semifinals

yarımfinal yarışları



Results Summary

EVENT NUMBER 13

	Record	Split	Name	NOC Code	Location	Date
WR	46.91	22.17	CIELO Cesar	BRA	Rome (ITA)	30 JUL 2009
ER	47.12	22.22	BERNARD Alain	FRA	Rome (ITA)	30 JUL 2009
WJ	48.25	23.34	PAULO DE SANTANA M	BRA	Nanjing (CHN)	22 AUG 2014
GR	49.46	23.98	SCOTT Duncan	GBR	Baku (AZE)	23 JUN 2015

Semifinals

Rank	Heat	Lane	Name	Date of Birth	NOC Code	R.T.	50m	Time	Time Behind	
1	2	6	MIRESSI Alessandro	2 OCT 1998	ITA	0.74	24.26	49.80 25.54		Q
2	2	4	SCOTT Duncan	6 MAY 1997	GBR	0.71	23.97	49.81 25.84	0.01	Q
3	2	5	BORI Alessandro	5 FEB 1997	ITA	0.64	24.21	50.04 25.83	0.24	q
4	1	2	KOZLOV Vladislav	15 MAR 1997	RUS	0.67	24.29	50.33 26.04	0.53	Q
5	1	4	BARNA Andrej	6 MAR 1998	SRB	0.63	24.40	50.54 26.14	0.74	Q
5	2	3	SHEVTSOV Serhii	29 JUN 1998	UKR	0.70	24.20	50.54 26.34	0.74	q
7	1	5	KALONTAROV Ziv	15 JAN 1997	ISR	0.61	24.68	50.61 25.93	0.81	q
8	2	2	BRIANSKII Aleksei	14 SEP 1997	RUS	0.75	24.56	50.70 26.14	0.90	q
9	1	3	SAKCI Emre	15 NOV 1997	TUR	0.61	24.10	50.74 26.64	0.94	
10	1	7	OHNOV Viacheslav	29 JAN 1998	UKR	0.67	24.79	51.03 26.24	1.23	
11	1	6	WALTER Konstantin	21 MAR 1997	GER	0.70	24.92	51.06 26.14	1.26	
12	2	8	MOSER Josef	21 JUL 1997	CZE	0.83	25.27	51.09 25.82	1.29	
13	1	8	BORISAVLJEVIC Alexis	2 MAY 1997	BEL	0.65	24.55	51.15 26.60	1.35	
14	2	1	FORNDAL Daniel	23 MAR 1997	SWE	0.63	24.59	51.22 26.63	1.42	
15	2	7	ULRICH Marek	12 JAN 1997	GER	0.69	25.90	53.10 27.20	3.30	
16	1	1	WALTON Martyn	17 AUG 1997	GBR	0.70	25.46	53.21 27.75	3.41	

LEGEND

ER European record R.T. Reaction time

GR European Games RecordWJ World Junior record

q Qualified for the next phase

WR World record

Q Qualified for the next phase



SWM011200_74A 1.0

















WED 24 JUN 2015 17:58

Swimming Üzgüçülük

Women's 200m Butterfly

Qadınlar 200 metr batterflay

Final final yarışı



Results

EVENT NUMBER 5

	Record		Splits		Name	NOC Code	Location	Date
WR	2:01.81	27.19	58.08	1:30.20	LIU Zige	CHN	Ji Nan (CHN)	21 OCT 2009
ER	2:04.27	28.71	1:00.71	1:32.78	HOSSZU Katinka	HUN	Rome (ITA)	29 JUL 2009
WJ	2:07.08	28.73	1:01.39	1:34.23	MCLAUGHLIN Katie A	USA	Gold Coast (AUS)	21 AUG 2014
GR	2:11.52	30.02	1:03.57	1:37.09	BALBUENA HEREDIA C	ESP	Baku (AZE)	23 JUN 2015

Final

Rank	Lane	Name	NOC Code	R.T.	50m	100m	150m	Time	Time Behind
1	5	MROZINSKI Julia	GER	0.66	(1) 29.36	(2) 1:03.24 33.88	(3) 1:37.38 34.14	2:11.19 33.81	GR
2	1	SCARPA VIDAL Elisa	ITA	0.79	(5) 29.65	(3) 1:03.39 33.74	(2) 1:37.30 33.91	2:12.27 34.97	1.08
3	6	BONECZ Boglarka	HUN	0.71	(8) 30.34	(7) 1:04.13 33.79	(6) 1:38.39 34.26	2:12.42 34.03	1.23
4	4	BALBUENA HEREDIA Carmen	ESP	0.66	(2) 29.52	(1) 1:02.50 32.98	(1) 1:36.65 34.15	2:12.43 35.78	1.24
5	8	LUPERI Marina	ITA	0.79	(7) 30.15	(6) 1:03.93 33.78	(4) 1:38.00 34.07	2:12.56 34.56	1.37
6	2	CLYNES Amelia	GBR	0.73	(4) 29.63	(5) 1:03.61 33.98	(5) 1:38.25 34.64	2:12.82 34.57	1.63
7	3	BOKROS Blanka	HUN	0.76	(3) 29.58	(4) 1:03.46 33.88	(7) 1:38.76 35.30	2:14.56 35.80	3.37
8	7	HIBBOTT Holly	GBR	0.77	(6) 30.12	(8) 1:04.86 34.74	(8) 1:40.22 35.36	2:15.66 35.44	4.47

LEGEND

ER European record WR World record

GR European Games Record

R.T. Reaction time

WJ World Junior record



















WED 24 JUN 2015 18:04

Swimming Üzgüçülük

Men's 200m Individual Medley Kişilər 200 metr Individual Medley

Semifinals

yarımfinal yarışları



Results Summary

EVENT NUMBER 17

	Record		Splits		Name	NOC Code	Location	Date
WR	1:54.00	24.89	53.48	1:26.51	LOCHTE Ryan	USA	Shanghai (CHN)	28 JUL 2011
ER	1:55.18	24.72	53.78	1:27.40	CSEH Laszlo	HUN	Rome (ITA)	29 JUL 2009
WJ	1:59.19	25.72	57.67	1:31.28	BENTZ Gunnar	USA	Irvine (USA)	10 AUG 2014
GR	2:01.75	26.00	57.87	1:32.82	STEFFAN Sebastian	AUT	Baku (AZE)	24 JUN 2015

Semifinals

Rank	Heat	Lane	Name	Date of Birth	NOC Code	R.T.	50m	100m	150m	Time	Time Behind
1	2	4	STEFFAN Sebastian	1 JAN	AUT	0.65	26.04	57.58	1:32.83	2:01.92	Q
				1997				31.54	35.25	29.09	
2	2	5	GLESSI Lorenzo	11 JAN	ITA	0.77	26.58	57.62	1:33.81	2:02.23	0.31 Q
				1998				31.04	36.19	28.42	
3	2	3	BERRY Theo	21 SEP	FRA	0.72	26.48	58.20	1:33.50	2:02.58	0.66 q
				1997				31.72	35.30	29.08	
4	1	5	SOS Daniel	10 AUG	HUN	0.70	27.09	57.73	1:33.93	2:02.65	0.73 Q
				1998				30.64	36.20	28.72	
5	1	3	WALTON Martyn	17 AUG	GBR	0.75	26.32	57.10	1:34.72	2:03.17	1.25 Q
				1997				30.78	37.62	28.45	
6	1	6	OSINA Marek	4 JUN	CZE	0.73	26.56	57.29	1:33.10	2:03.33	1.41 q
				1998				30.73	35.81	30.23	
7	1	4	LOPES Gabriel	15 MAY	POR	0.67	26.36	56.44	1:33.01	2:03.43	1.51 q
				1997				30.08	36.57	30.42	
8	2	7	PARKINSON Jarvis	20 AUG	GBR	0.64	26.64	58.54	1:33.98	2:03.53	1.61 q
				1998				31.90	35.44	29.55	
9	2	1	CASANOVAS SKOUBO Joan	24 JAN	ESP	0.60	26.45	57.56	1:34.09	2:03.84	1.92
				1997				31.11	36.53	29.75	
10	2	2	ZBUTOWICZ Karol	13 FEB	POL	0.70	27.01	58.47	1:34.03	2:03.95	2.03
				1998				31.46	35.56	29.92	
11	2	6	SOKOLOV Nikolay	15 SEP	RUS	0.66	26.39	57.64	1:34.36	2:04.27	2.35
				1997				31.25	36.72	29.91	
12	1	2	HENTSCHEL Paul	3 JUN	GER	0.76	26.55	58.67	1:36.04	2:04.58	2.66
				1997				32.12	37.37	28.54	
13	1	7	BERTOLDI Matteo	3 AUG	ITA	0.67	26.82	58.58	1:34.49	2:05.48	3.56
				1997				31.76	35.91	30.99	
14	2	8	LAEUFFER Jacques	4 DEC	SUI	0.69	26.82	59.27	1:34.24	2:05.51	3.59
				1997				32.45	34.97	31.27	
15	1	1	ERIKSSON Oskar	8 FEB	SWE	0.63	26.80	58.53	1:36.44	2:05.72	3.80
				1997				31.73	37.91	29.28	
16	1	8	BROWN James	11 MAR	IRL	0.75	27.51	1:00.42	1:37.25	2:07.15	5.23
				1997				32.91	36.83	29.90	

LEGEND

ER European record

European Games Record

Qualified for the next phase

Qualified for the next phase

R.T. Reaction time

GR WJ World Junior record

WR World record



SWM052200_74A 1.0

















WED 24 JUN 2015 18:22

Swimming

Üzgüçülük

Women's 100m Freestyle

Qadınlar 100 metr sərbəst üsul





Results

EVENT NUMBER 3

	Record	Split	Name	NOC Code	Location	Date
WR	52.07	25.46	STEFFEN Britta	GER	Rome (ITA)	31 JUL 2009
ER	52.07	25.46	STEFFEN Britta	GER	Rome (ITA)	31 JUL 2009
WJ	53.84	26.40	SHEN Duo	CHN	Nanjing (CHN)	19 AUG 2014
GR	53.97	25.95	STEENBERGEN Marrit	NED	Baku (AZE)	23 JUN 2015

Final

Rank	Lane	Name	NOC Code	R.T.	50m	Time	Time Behind
1	4	STEENBERGEN Marrit	NED	0.87	(1) 26.28	53.97 27.69	=GR
2	5	OPENYSHEVA Arina	RUS	0.66	(3) 26.74	54.45 27.71	0.48
3	3	KAMENEVA Mariia	RUS	0.69	(2) 26.70	55.19 28.49	1.22
4	2	SEEMANOVA Barbora	CZE	0.65	(4) 26.83	56.85 30.02	2.88
5	1	DEAKIN Darcy	GBR	0.76	(5) 27.41	56.94 29.53	2.97
6	6	GORIS Lotte	BEL	0.67	(6) 27.65	57.12 29.47	3.15
7	8	SAN NICOLAS MARTINEZ Carmen	ESP	0.68	(7) 27.78	57.57 29.79	3.60
8	7	KULLMANN Leonie	GER	0.71	(8) 28.04	57.64 29.60	3.67

LEGEND

ER European record WR World record

GR European Games Record

Equal record

R.T. Reaction time

WJ World Junior record



SWW011101_73A1 1.0

















WED 24 JUN 2015 18:27

Swimming

Üzgüçülük

Men's 200m Breaststroke

Kişilər 200 metr bras

Final final yarışı



Results

EVENT NUMBER 8

	Record		Splits		Name	NOC Code	Location	Date
WR	2:07.01	29.16	1:01.72	1:34.78	YAMAGUCHI Akihiro	JPN	Gifu (JPN)	15 SEP 2012
ER	2:07.23	29.35	1:02.54	1:34.87	GYURTA Daniel	HUN	Barcelona (ESP)	2 AUG 2013
WJ	2:10.23				WATANABE Ippei	JPN	Tokyo (JPN)	22 JUN 2014
GR	2:10.69	30.31	1:03.35	1:36.91	CHUPKOV Anton	RUS	Baku (AZE)	23 JUN 2015

Final

Rank	Lane	Name	NOC Code	R.T.	50m	100m	150m	Time	Time Behind
1	4	CHUPKOV Anton	RUS	0.67	(4) 30.36	(1) 1:03.41 33.05	(1) 1:36.55 33.14	2:10.85 34.30	
2	5	MORDASHEV Kirill	RUS	0.65	(5) 30.54	(3) 1:04.12 33.58	(2) 1:38.25 34.13	2:12.94 34.69	2.09
3	3	DAVIES Luke	GBR	0.74	(3) 30.20	(5) 1:04.38 34.18	(3) 1:38.32 33.94	2:13.45 35.13	2.60
4	7	ATTWOOD Charlie	GBR	0.80	(2) 30.18	(2) 1:03.97 33.79	(4) 1:38.48 34.51	2:13.62 35.14	2.77
5	6	ARENTEWICZ Jacek Janusz	POL	0.73	(7) 30.64	(4) 1:04.31 33.67	(5) 1:38.53 34.22	2:14.12 35.59	3.27
6	2	CAERTS Basten	BEL	0.68	(1) 30.10	(6) 1:04.47 34.37	(6) 1:39.16 34.69	2:14.20 35.04	3.35
7	8	BOBROVS Daniils	LAT	0.68	(8) 31.00	(7) 1:05.19 34.19	(7) 1:39.93 34.74	2:14.29 34.36	3.44
8	1	MERETSOLIAS Konstantinos	GRE	0.70	(6) 30.61	(8) 1:05.45 34.84	(8) 1:40.77 35.32	2:16.36 35.59	5.51

LEGEND

ER European record WR World record

GR European Games Record

R.T. Reaction time

WJ World Junior record



SWM032101_73A1 1.0

















WED 24 JUN 2015 18:41

Swimming

Üzgüçülük

Women's 200m Backstroke

Qadınlar 200 metr arxası üstə üzmə





Results

EVENT NUMBER 9

	Record		Splits		Name	NOC Code	Location	Date
WR	2:04.06	29.53	1:00.50	1:32.16	FRANKLIN Melissa	USA	London (GBR)	3 AUG 2012
ER	2:04.94	30.23	1:02.21	1:33.58	ZUEVA Anastasia	RUS	Rome (ITA)	1 AUG 2009
WJ	2:07.29	30.12	1:02.13	1:34.52	USTINOVA Daria	RUS	Moscow (RUS)	20 APR 2015
GR	2:11.93	30.70	1:03.86	1:37.80	WOLTERS Maxine	GER	Baku (AZE)	23 JUN 2015

Final

Rank	Lane	Name	NOC Code	R.T.	50m	100m	150m	Time	Time Behind
1	3	EGOROVA Polina	RUS	0.71	(1) 30.45 G	(1) 1:03.15 G	(1) 1:37.48	2:11.23	GF
						32.70	34.33	33.75	
2	5	WOLTERS Maxine	GER	0.70	(2) 31.09	(2) 1:03.91	(2) 1:37.69	2:11.38	0.15
						32.82	33.78	33.69	
3	6	KOLESNYKOVA Maryna	UKR	0.67	(4) 31.41	(3) 1:05.14	(3) 1:38.98	2:11.91	0.68
		•				33.73	33.84	32.93	
4	4	ROSSI Martina	ITA	0.68	(6) 31.69	(4) 1:05.45	(4) 1:39.41	2:13.17	1.94
						33.76	33.96	33.76	
5	2	RAMATELLI Giulia	ITA	0.67	(7) 31.82	(5) 1:05.52	(5) 1:39.63	2:13.55	2.32
						33.70	34.11	33.92	
6	8	MATYASOVSZKY Dalma	HUN	0.78	(5) 31.68	(6) 1:05.71	(6) 1:40.47	2:15.12	3.89
						34.03	34.76	34.65	
7	7	SHERWIN Rebecca	GBR	0.67	(8) 32.05	(8) 1:06.11	(7) 1:41.40	2:17.00	5.77
						34.06	35.29	35.60	
8	1	SACHA Ioanna	GRE	0.71	(3) 31.38	(7) 1:05.79	(8) 1:41.91	2:18.75	7.52
						34.41	36.12	36.84	

LEGEND

ER European recordWJ World Junior record

G GenderWR World record

GR European Games Record

R.T. Reaction time



SWW042101_73A1 1.0

















WED 24 JUN 2015 18:47

Swimming Üzgüçülük

Men's 200m Butterfly Kişilər 200 metr batterflay

Semifinals

yarımfinal yarışları



Results Summary

EVENT NUMBER 15

	Record		Splits		Name	NOC Code	Location	Date
WR	1:51.51	24.76	52.88	1:21.93	PHELPS Michael	USA	Rome (ITA)	29 JUL 2009
ER	1:52.70	25.58	54.59	1:23.39	CSEH Laszlo	HUN	Beijing (CHN)	13 AUG 2008
WJ	1:55.92	26.62	55.97	1:25.23	SELISKAR Andrew	USA	Kihei, Maui (USA)	27 AUG 2014
GR	1:58.99	26.16	55.69	1:26.72	CARINI Giacomo	ITA	Baku (AZE)	24 JUN 2015

Semifinals

Rank	Heat	Lane	Name	Date of Birth	NOC Code	R.T.	50m	100m	150m	Time	Time Behind
1	1	4	PAKHOMOV Daniil	5 AUG	RUS	0.66	26.18	55.98	1:26.43	1:57.74	GR
				1998				29.80	30.45	31.31	Q
2	2	4	CARINI Giacomo	2 JUL	ITA	0.65	26.04	56.08	1:26.74	1:57.80	0.06 Q
				1997				30.04	30.66	31.06	
3	1	5	MARSAU Matthias	25 NOV	FRA	0.75	26.83	56.98	1:28.12	1:59.07	1.33 Q
				1997				30.15	31.14	30.95	
4	2	5	ANTIPOV Daniil	2 JUL	RUS	0.67	26.06	57.41	1:28.60	1:59.67	1.93 Q
				1997				31.35	31.19	31.07	
5	1	3	ADAMCZYK Patryk Piotr	18 APR	POL	0.72	26.87	57.90	1:29.15	2:00.12	2.38 q
				1997				31.03	31.25	30.97	
6	1	7	KYNIGAKIS Athanasios Charalan	•	GRE	0.70	26.91	57.53	1:28.84	2:00.23	2.49 q
				1998				30.62	31.31	31.39	
7	1	2	TEKAUER Mark	5 FEB	HUN	0.66	27.24	58.33	1:29.77	2:00.31	2.57 q
				1998				31.09	31.44	30.54	
8	1	6	CHRZANOWSKI Damian Arkadius		POL	0.64	27.16	57.86	1:29.05	2:00.60	2.86 q
				1998				30.70	31.19	31.55	
9	2	6	BRANDT Moritz	13 AUG	GER	0.77	27.08	58.29	1:29.23	2:00.78	3.04
				1998				31.21	30.94	31.55	
10	2	7	TESCH Johannes	2 JAN	GER	0.65	26.03	56.43	1:28.11	2:00.82	3.08
				1997				30.40	31.68	32.71	
11	2	3	OZCAN Kaan	18 AUG	TUR	0.75	27.33	58.16	1:29.65	2:01.39	3.65
				1998				30.83	31.49	31.74	
12	2	8	CHISHOLM Kyle	4 DEC	GBR	0.64	26.72	57.44	1:29.55	2:02.32	4.58
				1997				30.72	32.11	32.77	
13	2	1	LITCHFIELD Joe	8 JUL	GBR	0.61	27.06	57.88	1:30.05	2:02.59	4.85
				1998				30.82	32.17	32.54	
14	1	1	MALM Markus	7 APR	SWE	0.71	27.66	59.19	1:30.86	2:03.36	5.62
				1997				31.53	31.67	32.50	
15	1	8	MILCEVIC Filip	25 JUL	AUT	0.70	26.10	56.99	1:29.41	2:03.70	5.96
				1997				30.89	32.42	34.29	
16	2	2	FERRARO Christian	13 NOV	ITA	0.72	27.53	59.00	1:31.36	2:04.09	6.35
				1997				31.47	32.36	32.73	

ER European record

GR European Games Record Qualified for the next phase

Qualified for the next phase

R.T. Reaction time

WJ World Junior record

WR World record



SWM022200_74A 1.0

















WED 24 JUN 2015 19:05

Swimming Üzgüçülük

Women's 200m Breaststroke

Qadınlar 200 metr bras

Semifinals

yarımfinal yarışları



Results Summary

EVENT NUMBER 16

	Record		Splits		Name	NOC Code	Location	Date
WR	2:19.11	31.80	1:07.27	1:42.89	MOELLER - PEDERSE	DEN	Barcelona (ESP)	1 AUG 2013
ER	2:19.11	31.80	1:07.27	1:42.89	MOELLER - PEDERSE	DEN	Barcelona (ESP)	1 AUG 2013
WJ	2:23.12				Target Time			31 AUG 2013
GR	2:25.54	33.48	1:10.93	1:48.14	ASTASHKINA Maria	RUS	Baku (AZE)	24 JUN 2015

Semifinals

Rank	Heat	Lane	Name	Date of Birth	NOC Code	R.T.	50m	100m	150m	Time	Time Behind
1	2	4	ASTASHKINA Maria	5 APR	RUS	0.68	33.02	1:09.86 G	1:46.98	2:23.88	GR
				1999				36.84	37.12	36.90	Q
2	1	4	BLACK Layla	2 AUG	GBR	0.72	34.47	1:12.32	1:50.81	2:27.09	3.21 Q
				2000				37.85	38.49	36.28	
3	1	5	CHIKUNOVA Daria	12 APR	RUS	0.77	33.36	1:11.46	1:50.02	2:28.01	4.13 Q
				1999				38.10	38.56	37.99	
4	2	3	VERONA Giulia	22 JAN	ITA	0.71	33.83	1:11.35	1:49.72	2:29.00	5.12 Q
				1999				37.52	38.37	39.28	
5	2	5	COATES Georgia	19 FEB	GBR	0.82	34.53	1:12.40	1:51.25	2:30.41	6.53 q
				1999				37.87	38.85	39.16	
6	1	3	BRAATHEN Ariel	28 MAY	NOR	0.63	33.84	1:12.59	1:52.75	2:32.82	8.94 q
				1999				38.75	40.16	40.07	
7	1	6	KLANCAR Neza	19 FEB	SLO	0.77	35.89	1:14.96	1:53.99	2:33.11	9.23 q
				2000				39.07	39.03	39.12	
8	1	2	PEREIRA Raquel	6 JAN	POR	0.76	34.71	1:14.33	1:54.73	2:34.64	10.76 q
				2000				39.62	40.40	39.91	
9	1	1	VOVK Tara	15 FEB	SLO	0.72	34.63	1:14.18	1:55.01	2:34.80	10.92
				2000				39.55	40.83	39.79	
10	2	2	MICHELS Lise	3 APR	BEL	0.75	34.91	1:14.54	1:54.92	2:35.25	11.37
				1999				39.63	40.38	40.33	
11	2	8	FRANCESCHI Sara	1 FEB	ITA	0.79	34.95	1:13.99	1:54.55	2:35.73	11.85
				1999				39.04	40.56	41.18	
12	1	7	KONTOGEORGOU Eleni	9 JUL	GRE	0.65	35.11	1:14.90	1:55.04	2:35.74	11.86
				2000				39.79	40.14	40.70	
13	1	8	LILLMAN Essi-maria	30 MAY	FIN	0.79	35.56	1:14.77	1:54.79	2:35.86	11.98
				2000				39.21	40.02	41.07	
14	2	7	WALLBERG Sara	15 AUG	SWE	0.88	35.62	1:14.96	1:55.10	2:36.59	12.71
				1999				39.34	40.14	41.49	
15	2	1	PEDERSEN Josefine	17 MAY	DEN	0.69	34.35	1:14.02	1:55.11	2:36.92	13.04
				1999				39.67	41.09	41.81	
	2	6	SCHWAIGER Annabelle	11 NOV 1999	AUT					DSQ	

LEGEND

DSQ Disqualified Qualified for the next phase ER European record Q Qualified for the next phase G Gender R.T. Reaction time

GR European Games Record WJ World Junior record

WR World record



SWW032200_74A 1.0

















WED 24 JUN 2015 19:16

Swimming Üzgüçülük

Men's 1500m Freestyle Kişilər 1500 metr sərbəst üsul

Final

final yarışı



Results Summary

EVENT NUMBER 19

	Record		Spl	lits		Name	NOC Code	Location	Date
WR	14:31.02	55.80	1:54.31	3:51.50	7:45.45	SUN Yang	CHN	London (GBR)	4 AUG 2012
ER	14:39.93	55.54	1:53.76	3:51.31	7:47.44	PALTRINIERI Gregorio	ITA	Berlin (GER)	20 AUG 2014
WJ	14:48.76	56.70	1:55.57	3:54.13	7:51.66	HORTON Mack	AUS	Glasgow (GBR)	29 JUL 2014
GR	15:28.13	58.32	2:00.06	4:02.19	8:11.34	RASOVSZKY Kristof	HUN	Baku (AZE)	24 JUN 2015

Rank Heat	Lane Name			Date of Birth	NOC Code	R.T.	Time	Time Behind	
1 3	3 D'ORI	ANO Nicolas		5 MAY 1997	FRA	0.69	15:13.31		GR
50m 27.84	100m 58.17	150m 1:28.62	200m 1:59.36	250m 2:29.93	300m 3:00.96	350m 3:31.50	400m 4:02.49		
	30.33	30.45	30.74	30.57	31.03	30.54	30.99		
450m 4:33.08	500m 5:03.90	550m 5:34.56	600m 6:05.55	650m 6:36.17	700m 7:07.16	750m 7:37.92	800m 8:09.16		
30.59	30.82	30.66	30.99	30.62	30.99	30.76	31.24		
850m 8:39.83	900m 9:10.91	950m 9:41.79	1000m 10:12.65	1050m 10:43.20	1100m 11:14.05	1150m 11:44.28	1200m 12:14.79		
30.67 1250m 12:44.99	31.08 1300m 13:15.56	30.88 1350m 13:45.60	30.86 1400m 14:16.03	30.55 1450m 14:45.38	30.85	30.23	30.51		
30.20	30.57	30.04	30.43	29.35	27.93				
2 3		UMOV Ernest		2 JAN 1997		0.79	15:13.90	0.59	
50m 27.59	100m 57.71	150m 1:27.94	200m 1:58.60	2 JAN 1997 250m 2:29.24	300m 2:59.92	350m 3:30.56	400m 4:01.38	0.59	
50111 27.59	30.12	30.23	30.66	30.64	30.68	30.64	30.82		
450m 4:32.18	500m 5:03.08	550m 5:33.99	600m 6:04.96	650m 6:35.70		750m 7:37.35	800m 8:08.53	G	
30.80	30.90	30.91	30.97	30.74	30.79	30.86	31.18		
850m 8:39.46	900m 9:10.55	950m 9:41.44	1000m 10:12.10	1050m 10:42.85		1150m 11:44.38	1200m 12:15.21		
30.93	31.09	30.89	30.66	30.75	30.76	30.77	30.83		
1250m 12:45.47	1300m 13:16.16	1350m 13:46.36	1400m 14:16.95	1450m 14:46.45					
30.26	30.69	30.20	30.59	29.50	27.45				
3 3	7 HINAV	VI Marc		12 APR 1997	ISR	0.72	15:25.63	12.32	
50m 27.85	100m 57.97	150m 1:28.43	200m 1:58.81	250m 2:29.45	300m 3:00.14	350m 3:30.79	400m 4:01.63		
	30.12	30.46	30.38	30.64	30.69	30.65	30.84		
450m 4:32.44	500m 5:03.45	550m 5:34.32	600m 6:05.43	650m 6:36.05	700m 7:07.02	750m 7:37.73	800m 8:09.08		
30.81	31.01	30.87	31.11	30.62		30.71	31.35		
850m 8:40.05	900m 9:11.04	950m 9:42.35	1000m 10:13.40	1050m 10:44.45	1100m 11:16.20	1150m 11:47.56	1200m 12:19.16		
30.97	30.99	31.31	31.05	31.05	31.75	31.36	31.60		
1250m 12:50.57 31.41	1300m 13:22.12 31.55	1350m 13:53.69 31.57	1400m 14:25.52 31.83	1450m 14:56.57 31.05	29.06				
			31.03			0.75	45.00.00	40.00	
4 3				23 APR 1998	RUS	0.75	15:26.33	13.02	
50m 27.34	100m 57.75	150m 1:27.76	200m 1:58.79	250m 2:29.48		350m 3:31.59	400m 4:02.86		
450m 4.22 55	30.41	30.01	31.03	30.69	31.29	30.82	31.27		
450m 4:33.55 30.69	500m 5:04.72 31.17	550m 5:35.75 31.03	600m 6:06.78 31.03	650m 6:38.03 31.25	700m 7:09.27 31.24	750m 7:40.47 31.20	800m 8:12.24 31.77		
850m 8:43.33	900m 9:14.91	950m 9:45.83	1000m 10:17.37	1050m 10:48.67	1100m 11:20.18	1150m 11:51.25	1200m 12:22.58		
31.09	31.58	30.92	31.54	31.30		31.07	31.33		
1250m 12:53.47	1300m 13:24.84	1350m 13:56.09	1400m 14:27.47	1450m 14:57.59					
30.89	31.37	31.25	31.38	30.12	28.74				
5 2	5 RASO	VSZKY Kristof		27 MAR 1997	HUN	0.75	15:28.13	14.82	
50m 28.09	100m 58.32	150m 1:29.48	200m 2:00.06	250m 2:30.63		350m 3:31.44	400m 4:02.19		
	30.23	31.16	30.58	30.57	30.43	30.38	30.75		
450m 4:33.01	500m 5:03.99	550m 5:35.30	600m 6:06.41	650m 6:37.71	700m 7:08.99	750m 7:40.35	800m 8:11.34	G	
30.82	30.98	31.31	31.11	31.30	31.28	31.36	30.99		
850m 8:42.61	900m 9:13.61	950m 9:45.13	1000m 10:16.21	1050m 10:47.96		1150m 11:50.87	1200m 12:22.33		
31.27	31.00	31.52	31.08	31.75	31.23	31.68	31.46		
1250m 12:54.18	1300m 13:25.58	1350m 13:57.32	1400m 14:28.83	1450m 14:59.87	00.00				
31.85	31.40	31.74	31.51	31.04	28.26				
6 3		LLEITNER Henr	•	15 JUL 1997		0.74	15:32.05	18.74	
50m 28.15	100m 58.36	150m 1:28.62	200m 1:59.25	250m 2:30.28		350m 3:32.23	400m 4:03.37		
450m 4:24.24	30.21	30.26	30.63	31.03		30.81	31.14		
450m 4:34.21 30.84	500m 5:04.79 30.58	550m 5:35.85 31.06	600m 6:07.16 31.31	650m 6:38.38 31.22		750m 7:41.48 31.68	800m 8:13.03 31.55		
850m 8:44.33	900m 9:15.47	950m 9:46.92	1000m 10:17.48	1050m 10:49.26		1150m 11:52.69	1200m 12:24.25		
31.30	31.14	31.45	30.56	31.78		31.46	31.56		
1250m 12:56.00	1300m 13:27.70	1350m 13:58.92	1400m 14:30.44	1450m 15:01.92		370	000		
31.75	31.70	31.22	31.52	31.48	30.13				





SWM015100_74A 1.0

















WED 24 JUN 2015 19:16 **Swimming** Üzgüçülük

Men's 1500m Freestyle

Kişilər 1500 metr sərbəst üsul

Final final yarışı



Results Summary

EVENT NUMBER 19

					NOC			Time
Rank Heat	Lane Name			Date of Birth	Code	R.T.	Time	Time Behind
7 2	2 4 RODF	RIGUEZ MESA Ma	ircos	12 FEB 1997	ESP	0.67	15:32.09	18.78
50m 27.74	100m 58.11	150m 1:29.31	200m 2:00.42	250m 2:31.07	300m 3:02.18	350m 3:33.11	400m 4:04.17	
	30.37	31.20	31.11	30.65		30.93	31.06	
450m 4:35.31	500m 5:06.79	550m 5:37.97	600m 6:09.48	650m 6:40.77	700m 7:12.22	750m 7:43.82	800m 8:15.23	
31.14	31.48	31.18	31.51	31.29	31.45	31.60	31.41	
850m 8:46.54 31.31	900m 9:18.29 31.75	950m 9:49.80 31.51	1000m 10:21.41 31.61	1050m 10:52.79 31.38	1100m 11:24.48 31.69	1150m 11:55.80 31.32	1200m 12:27.40 31.60	
1250m 12:58.64	1300m 13:30.14	1350m 14:01.29	1400m 14:32.44	1450m 15:03.14	01.00	01.02	01.00	
31.24	31.50	31.15	31.15	30.70	28.95			
8 3	5 DERB	YSHIRE Tom		13 MAY 1998	GBR	0.73	15:39.19	25.88
50m 27.99	100m 58.29	150m 1:29.01	200m 1:59.79	250m 2:30.83	300m 3:01.89	350m 3:33.28	400m 4:04.43	20.00
	30.30	30.72	30.78	31.04	31.06	31.39	31.15	
450m 4:35.93	500m 5:07.46	550m 5:39.03	600m 6:10.59	650m 6:42.30	700m 7:13.78	750m 7:45.71	800m 8:17.45	
31.50	31.53	31.57	31.56	31.71	31.48	31.93	31.74	
850m 8:49.41	900m 9:21.07	950m 9:52.83	1000m 10:24.52	1050m 10:56.35		1150m 11:59.73	1200m 12:30.94	
31.96 1250m 13:02.72	31.66 1300m 13:34.44	31.76 1350m 14:06.00	31.69 1400m 14:37.53	31.83 1450m 15:08.85	31.40	31.98	31.21	
31.78	31.72	31.56	31.53	31.32				
9 3		IEL Thore	300	17 JUN 1998		0.76	15:43.12	29.81
50m 27.73	100m 58.05	150m 1:28.52	200m 1:59.36	250m 2:29.99	300m 3:00.87	350m 3:31.83	400m 4:02.71	25.01
30111 27.73	30.32	30.47	30.84	30.63		30.96	30.88	
450m 4:33.91	500m 5:05.06	550m 5:36.21	600m 6:07.42	650m 6:38.96		750m 7:42.54	800m 8:14.42	
31.20	31.15	31.15	31.21	31.54	31.73	31.85	31.88	
850m 8:46.25	900m 9:18.32	950m 9:50.50	1000m 10:22.60	1050m 10:54.81	1100m 11:26.96	1150m 11:59.34	1200m 12:31.53	
31.83	32.07	32.18	32.10	32.21	32.15	32.38	32.19	
1250m 13:03.50	1300m 13:35.73	1350m 14:07.91	1400m 14:40.36	1450m 15:12.50	20.00			
31.97	32.23	32.18	32.45	32.14	30.62			
10 3		ROS Lukas		4 APR 1997		0.79	15:43.26	29.95
50m 28.67	100m 59.85	150m 1:30.32	200m 2:01.34	250m 2:32.23	300m 3:03.48	350m 3:34.49	400m 4:05.57	
450m 4:36.59	31.18 500m 5:08.02	30.47 550m 5:38.97	31.02 600m 6:10.25	30.89 650m 6:41.81	31.25 700m 7:12.88	31.01 750m 7:44.56	31.08 800m 8:16.04	
31.02	31.43	30.95	31.28	31.56	31.07	31.68	31.48	
850m 8:48.11	900m 9:19.75	950m 9:51.82	1000m 10:23.50	1050m 10:55.61	1100m 11:27.12	1150m 11:59.46	1200m 12:31.20	
32.07	31.64	32.07	31.68	32.11	31.51	32.34	31.74	
1250m 13:03.50	1300m 13:35.44	1350m 14:07.91	1400m 14:40.03	1450m 15:13.13				
32.30	31.94	32.47	32.12	33.10	30.13			
11 2	2 1 SCAR	LAT Bogdan		8 OCT 1997	ROU	0.74	15:45.90	32.59
50m 28.09	100m 58.71	150m 1:29.56	200m 2:00.53	250m 2:31.44	300m 3:02.25	350m 3:33.08	400m 4:04.13	
450 40500	30.62	30.85	30.97	30.91	30.81	30.83	31.05	
450m 4:35.29 31.16	500m 5:06.47 31.18	550m 5:37.46 30.99	600m 6:08.95 31.49	650m 6:40.11 31.16	700m 7:11.54 31.43	750m 7:43.06 31.52	800m 8:14.72 31.66	
850m 8:46.07	900m 9:18.28	950m 9:50.05	1000m 10:22.38	1050m 10:54.57	1100m 11:27.18	1150m 11:59.44	1200m 12:32.34	
31.35	32.21	31.77	32.33	32.19	32.61	32.26	32.90	
1250m 13:04.98	1300m 13:38.08	1350m 14:11.01	1400m 14:44.09	1450m 15:16.49				
32.64	33.10	32.93	33.08	32.40	29.41			
12 2	3 JASZ	CZAK Wiktor Gab	oriel	10 AUG 1997	POL	0.79	15:45.92	32.61
50m 28.57	100m 59.55	150m 1:30.54	200m 2:01.96	250m 2:33.24	300m 3:04.76	350m 3:36.36	400m 4:07.95	
	30.98	30.99	31.42	31.28		31.60	31.59	
450m 4:39.65	500m 5:11.50	550m 5:43.22	600m 6:15.29	650m 6:47.02		750m 7:50.94	800m 8:22.95	
31.70 850m 8:54.58	31.85 900m 9:26.65	31.72 950m 9:58.40	32.07 1000m 10:30.30	31.73 1050m 11:02.01		31.75 1150m 12:05.27	32.01 1200m 12:37.29	
31.63	32.07	31.75	31.90	31.71	31.76	31.50	32.02	
1250m 13:09.13	1300m 13:41.29	1350m 14:13.07	1400m 14:45.27	1450m 15:16.48				
31.84	32.16	31.78	32.20	31.21	29.44			
13 2	6 COUT	INHO Alexandre		26 MAY 1997	POR	0.72	15:46.58	33.27
50m 28.52	100m 58.70	150m 1:29.59	200m 2:00.89	250m 2:31.66	300m 3:03.18	350m 3:34.23	400m 4:06.02	
	30.18	30.89	31.30	30.77	31.52	31.05	31.79	
450m 4:37.49	500m 5:09.16	550m 5:40.60	600m 6:12.53	650m 6:43.87	700m 7:15.73	750m 7:47.40	800m 8:19.37	
31.47	31.67	31.44	31.93	31.34	31.86	31.67	31.97	
850m 8:50.90	900m 9:22.60	950m 9:54.37	1000m 10:26.51	1050m 10:58.40	1100m 11:30.56	1150m 12:02.23	1200m 12:34.34	
31.53 1250m 13:06.47	31.70 1300m 13:38.85	31.77 1350m 14:11.03	32.14 1400m 14:43.34	31.89 1450m 15:15.40	32.16	31.67	32.11	
32.13	32.38	32.18	32.31	32.06	31.18			





















WED 24 JUN 2015 19:16 **Swimming** Üzgüçülük

Men's 1500m Freestyle

Kişilər 1500 metr sərbəst üsul

Final final yarışı



Results Summary

EVENT NUMBER 19

					NOC			Time
Rank Heat	Lane Name			Date of Birth	Code	R.T.	Time	Time Behind
14 2	8 PINA (Guilherme		21 JUL 1998	POR	0.76	15:49.04	35.73
50m 28.73	100m 59.63	150m 1:30.51	200m 2:01.64	250m 2:33.03	300m 3:04.38	350m 3:35.91	400m 4:07.54	
	30.90	30.88	31.13	31.39		31.53	31.63	
450m 4:39.27	500m 5:11.00	550m 5:42.81	600m 6:14.73	650m 6:46.72		750m 7:50.50	800m 8:22.38	
31.73	31.73	31.81	31.92	31.99		31.94	31.88	
850m 8:54.43 32.05	900m 9:26.12 31.69	950m 9:58.25 32.13	1000m 10:30.14 31.89	1050m 11:02.16 32.02		1150m 12:06.34 32.09	1200m 12:38.25 31.91	
1250m 13:10.48	1300m 13:42.62	1350m 14:14.96	1400m 14:46.98	1450m 15:18.61	32.03	32.03	31.31	
32.23	32.14	32.34	32.02	31.63	30.43			
15 2		KEHAUG Erik		27 JAN 1997		0.83	15:52.85	39.54
50m 29.24	100m 1:00.56	150m 1:32.31	200m 2:04.32	250m 2:36.69	300m 3:08.81	350m 3:41.02	400m 4:13.08	33.34
00 20.21	31.32	31.75	32.01	32.37	32.12	32.21	32.06	
450m 4:45.68	500m 5:17.72	550m 5:50.00	600m 6:21.74	650m 6:53.83	700m 7:25.62	750m 7:57.53	800m 8:29.34	
32.60	32.04	32.28	31.74	32.09	31.79	31.91	31.81	
850m 9:01.33	900m 9:33.36	950m 10:05.47	1000m 10:37.09	1050m 11:08.83		1150m 12:12.61	1200m 12:44.56	
31.99	32.03	32.11	31.62	31.74	31.73	32.05	31.95	
1250m 13:16.60	1300m 13:48.21	1350m 14:20.25	1400m 14:52.07	1450m 15:23.94	20.04			
32.04	31.61	32.04	31.82	31.87	28.91			
16 2		ISZEWSKI Adam		23 OCT 1997		0.72	15:57.61	44.30
50m 28.84	100m 1:00.51	150m 1:32.42	200m 2:04.17	250m 2:36.02		350m 3:40.30	400m 4:12.46	
450 4:45 44	31.67	31.91	31.75	31.85		32.37	32.16	
450m 4:45.14 32.68	500m 5:17.67 32.53	550m 5:49.69 32.02	600m 6:21.50 31.81	650m 6:52.95 31.45		750m 7:56.00 31.47	800m 8:27.64 31.64	
850m 8:59.52	900m 9:31.48	950m 10:03.77	1000m 10:35.71	1050m 11:08.30		1150m 12:12.86	1200m 12:45.39	
31.88	31.96	32.29	31.94	32.59	32.11	32.45	32.53	
1250m 13:17.66	1300m 13:49.83	1350m 14:22.42	1400m 14:54.54	1450m 15:26.99				
32.27	32.17	32.59	32.12	32.45	30.62			
17 1	5 JESSI	EN Frederik		20 FEB 1998	DEN	0.66	15:58.35	45.04
50m 28.97	100m 1:00.67	150m 1:32.95	200m 2:05.36	250m 2:37.37	300m 3:09.61	350m 3:41.88	400m 4:14.09	
	31.70	32.28	32.41	32.01	32.24	32.27	32.21	
450m 4:46.28	500m 5:18.74	550m 5:50.89	600m 6:23.35	650m 6:55.56	700m 7:27.88	750m 7:59.50	800m 8:31.36	G
32.19	32.46	32.15	32.46	32.21	32.32	31.62	31.86	
850m 9:03.01	900m 9:34.93	950m 10:06.74	1000m 10:38.77	1050m 11:10.63	1100m 11:42.60	1150m 12:14.69	1200m 12:46.90	
31.65 1250m 13:19.00	31.92 1300m 13:51.04	31.81 1350m 14:23.38	32.03 1400m 14:55.97	31.86 1450m 15:27.65		32.09	32.21	
32.10	32.04	32.34	32.59	31.68	30.70			
			02.00			0.70	46.02.06	40 7E
18 2 50m 28.35	100m 59.04	VIC Grega 150m 1:29.95	200m 2:01.48	5 NOV 1997 250m 2:32.95		0.72 350m 3:36.05	16:02.06 400m 4:07.89	48.75
50111 26.35	30.69	30.91	31.53	25011 2:32.95	300m 3:04.52 31.57	31.53	31.84	
450m 4:39.63	500m 5:11.88	550m 5:44.02	600m 6:16.56	650m 6:48.80		750m 7:53.69	800m 8:26.27	
31.74	32.25	32.14	32.54	32.24		32.42	32.58	
850m 8:58.74	900m 9:31.66	950m 10:03.98	1000m 10:36.99	1050m 11:09.17	1100m 11:42.14	1150m 12:15.02	1200m 12:47.81	
32.47	32.92	32.32	33.01	32.18		32.88	32.79	
1250m 13:20.69	1300m 13:53.85	1350m 14:26.62	1400m 14:59.00	1450m 15:31.55				
32.88	33.16	32.77	32.38	32.55	30.51			
19 2	2 JOHA	NSSON Victor		13 SEP 1998	SWE	0.69	16:03.41	50.10
50m 28.85	100m 1:00.12	150m 1:31.92	200m 2:03.95	250m 2:36.25	300m 3:08.49	350m 3:40.79	400m 4:12.92	
	31.27	31.80	32.03	32.30		32.30	32.13	
450m 4:45.26	500m 5:17.45	550m 5:49.88	600m 6:21.97	650m 6:54.47		750m 7:59.29	800m 8:31.71	
32.34 850m 9:04.49	32.19 900m 9:36.80	32.43 950m 10:09.41	32.09 1000m 10:41.74	32.50 1050m 11:14.50		32.40 1150m 12:19.74	32.42 1200m 12:52.34	
32.78	32.31	32.61	32.33	32.76		32.64	32.60	
1250m 13:25.09	1300m 13:57.40	1350m 14:29.82	1400m 15:02.03	1450m 15:33.55		JZ.J4	52.50	
32.75	32.31	32.42	32.21	31.52				
20 1		E Bogdan		15 JAN 1997		0.76	16:07.83	54.52
50m 29.00	100m 1:00.90	150m 1:33.06	200m 2:05.09	250m 2:37.03	300m 3:09.41	350m 3:41.46	400m 4:13.85	07.02
JUII 25.00	31.90	32.16	32.03	31.94	32.38	32.05	32.39	
450m 4:46.09	500m 5:18.70	550m 5:50.93	600m 6:23.54	650m 6:55.71	700m 7:28.18	750m 8:00.29	800m 8:33.05	
32.24	32.61	32.23	32.61	32.17	32.47	32.11	32.76	
850m 9:05.61	900m 9:38.20	950m 10:10.91	1000m 10:43.34	1050m 11:15.96		1150m 12:20.96	1200m 12:53.60	
32.56	32.59	32.71	32.43	32.62	32.55	32.45	32.64	
1250m 13:26.47	1300m 13:59.25	1350m 14:31.94	1400m 15:04.55	1450m 15:36.61	24.55			
32.87	32.78	32.69	32.61	32.06	31.22			





SWM015100_74A 1.0















Page 3 of 4



WED 24 JUN 2015 19:16

Swimming Üzgüçülük

Men's 1500m Freestyle

Kişilər 1500 metr sərbəst üsul

Final

final yarışı



Results Summary

EVENT NUMBER 19

Rank Heat	Lane Name			Date of Birth	NOC Code	R.T.	Time	Time Behind
21 1	2 GARD	SHODN Marius		21 JUL 1998	LEN	0.68	16:17.70	1:04.39
50m 29.50	100m 1:01.72	150m 1:33.76	200m 2:06.25	250m 2:38.58	300m 3:11.33	350m 3:44.18	400m 4:16.98	
	32.22	32.04	32.49	32.33	32.75	32.85	32.80	
450m 4:49.79	500m 5:22.44	550m 5:54.93	600m 6:27.72	650m 7:00.63	700m 7:33.44	750m 8:05.98	800m 8:38.93	
32.81	32.65	32.49	32.79	32.91	32.81	32.54	32.95	
850m 9:11.68	900m 9:44.79	950m 10:17.29	1000m 10:50.40	1050m 11:23.25	1100m 11:56.40	1150m 12:29.21	1200m 13:02.22	
32.75	33.11	32.50	33.11	32.85	33.15	32.81	33.01	
1250m 13:35.04	1300m 14:07.89	1350m 14:41.02	1400m 15:13.67	1450m 15:45.89				
32.82	32.85	33.13	32.65	32.22	31.81			
22 1	3 GRON	BLOM Juho		14 FEB 1998	FIN	0.65	16:25.13	1:11.82
50m 29.59	100m 1:02.06	150m 1:34.87	200m 2:07.97	250m 2:40.54	300m 3:13.79	350m 3:46.59	400m 4:19.82	
	32.47	32.81	33.10	32.57	33.25	32.80	33.23	
450m 4:52.75	500m 5:26.02	550m 5:58.48	600m 6:31.69	650m 7:04.56	700m 7:37.97	750m 8:10.94	800m 8:44.20	
32.93	33.27	32.46	33.21	32.87	33.41	32.97	33.26	
850m 9:17.26	900m 9:50.54	950m 10:23.58	1000m 10:56.98	1050m 11:30.08	1100m 12:03.39	1150m 12:36.50	1200m 13:10.05	
33.06	33.28	33.04	33.40	33.10	33.31	33.11	33.55	
1250m 13:42.92	1300m 14:16.23	1350m 14:48.80	1400m 15:21.95	1450m 15:54.15				
32.87	33.31	32.57	33.15	32.20	30.98			
23 1	6 BJELL	AND Eivind		14 NOV 1998	NOR	0.75	16:28.40	1:15.09
50m 29.41	100m 1:01.41	150m 1:33.46	200m 2:06.18	250m 2:38.50	300m 3:11.07	350m 3:43.80	400m 4:16.45	
	32.00	32.05	32.72	32.32	32.57	32.73	32.65	
450m 4:49.95	500m 5:22.89	550m 5:55.88	600m 6:29.38	650m 7:02.64	700m 7:35.82	750m 8:08.81	800m 8:42.31	
33.50	32.94	32.99	33.50	33.26	33.18	32.99	33.50	
850m 9:15.38	900m 9:48.60	950m 10:21.92	1000m 10:55.18	1050m 11:28.37	1100m 12:01.85	1150m 12:35.38	1200m 13:08.72	
33.07	33.22	33.32	33.26	33.19	33.48	33.53	33.34	
1250m 13:42.40	1300m 14:15.87	1350m 14:49.39	1400m 15:22.89	1450m 15:56.17				
33.68	33.47	33.52	33.50	33.28	32.23			

LEGEND

ER European record WJ World Junior record G Gender WR World record GR European Games Record

R.T. Reaction time



















WED 24 JUN 2015 19:52

Swimming Üzgüçülük

Mixed 4 x 100m Freestyle Relay

Qarışıq 4 x 100m sərbəst üsulla estafet yarışı





Results

EVENT NUMBER 18

	Record		Splits		NOC (Relay)	Location	Date
WR	3:23.29	49.65	1:42.48	2:27.77	AUS - Australia	Perth (AUS)	1 FEB 2014
ER	3:25.02	48.78	1:36.79	2:30.62	ITA - Italy	Berlin (GER)	22 AUG 2014
WJ	3:27.02	50.94	1:44.98	2:33.59	CHN - China	Nanjing (CHN)	17 AUG 2014
GR	3:36.08	51.03	1:47.36	2:44.07	GER - Germany	Baku (AZE)	24 JUN 2015

Rank	Lane	NOC / Name	R.T.	50m	100m	Time	Time Behind
1	5	RUS - Russian Federation				3:30.30	GR
		KOZLOV Vladislav (M)	0.68	24.33	50.07	(2) 50.07	
		STEPANOV Elisei (M)	0.36	23.58	50.25	(2) 1:40.32	
		KAMENEVA Mariia (W)	0.33	26.06	55.07	(1) 2:35.39	
		OPENYSHEVA Arina (W)	0.52	26.68	54.91	(1) 3:30.30	
2	6	GBR - Great Britain				3:32.65	2.35
		SCOTT Duncan (M)	0.68	24.21	49.59	(1) 49.59	
		WALTON Martyn (M)	0.38	24.06	50.37	(1) 1:39.96	
		DEAKIN Darcy (W)	0.33	26.83	56.51	(2) 2:36.47	
		COATES Georgia (W)	0.39	27.38	56.18	(2) 3:32.65	
3	4	GER - Germany				3:33.74	3.44
		LOHMAR Alexander (M)	0.72	24.48	51.23	(5) 51.23	
		KULLMANN Leonie (W)	0.31	27.34	56.39	(7) 1:47.62	
		GOTTWALD Katrin (W)	0.29	26.76	55.77	(7) 2:43.39	
		WALTER Konstantin (M)	0.38	24.01	50.35	(3) 3:33.74	
4	3	ITA - Italy				3:35.64	5.34
		BORI Alessandro (M)	0.66	24.60	50.77	(3) 50.77	
		MIRESSI Alessandro (M)	0.38	23.82	49.62	(3) 1:40.39	
		TINELLI Camilla (W)	0.15	27.47	57.92	(3) 2:38.31	
		CUSINATO Ilaria (W)	0.18	27.31	57.33	(4) 3:35.64	
5	2	FRA - France				3:37.59	7.29
		GARZOTTO Guillaume (M)	0.63	25.07	51.43	(6) 51.43	
		CADIAT Maxime (M)	0.33	23.92	50.34	(4) 1:41.77	
		MAHIEU Pauline (W)	0.34	27.16	57.34	(4) 2:39.11	
		MARCHAL Lea (W)	0.44	28.14	58.48	(5) 3:37.59	
6	1	EST - Estonia				3:38.32	8.02
		ZAITSEV Daniel (M)	0.60	23.99	50.80	(4) 50.80	
		SIIM Cevin (M)	0.28	24.32	51.23	(5) 1:42.03	
		MARKVARDT Margaret (W)	0.40	27.54	58.55	(6) 2:40.58	
		ALNEK Kertu Ly (W)	0.25	27.57	57.74	(6) 3:38.32	
7	8	TUR - Turkey				3:38.74	8.44
		GEZMIS Erge (M)	0.70	24.70	51.49	(7) 51.49	
		OZCAN Kaan (M)	0.25	24.57	51.67	(6) 1:43.16	
		ELIGUL Sezin (W)	0.20	26.88	57.23	(5) 2:40.39	
		ODABASI Zeynep (W)	0.43	27.86	58.35	(7) 3:38.74	
	7	POL - Poland				DSQ	
		BRZUS Michal (M)	0.64	24.47	51.58	(8) 51.58	
		ROMAN Magdalena Paula (W)	0.28	27.19	57.58	(8) 1:49.16	
		NIEWIADOMSKA Adrianna Marianna (W)	0.12	27.42	58.27	(8) 2:47.43	
		SENDYK Pawel (M)	-0.08				

LEGEND

DSQ Disqualified

WJ World Junior record

ER European record
WR World record

GR European Games Record

R.T. Reaction time

SWX411101_73B1 1.0

















THU 25 JUN 2015 09:30

Swimming

Üzgüçülük

Women's 50m Backstroke

Qadınlar 50 metr arxası üstə üzmə

Heats

seçmə yarışlar



Results Summary

EVENT NUMBER 20

	Record	Name	NOC Code	Location	Date
WR	27.06	ZHAO Jing	CHN	Rome (ITA)	30 JUL 2009
ER	27.23	SAMULSKI Daniela	GER	Rome (ITA)	30 JUL 2009
WJ	28.14	Target Time			29 AUG 2013
GR	30.45	EGOROVA Polina	RUS	Baku (AZE)	24 JUN 2015

Heats

пеаіз					NOC			Time	
Rank	Heat	Lane	Name	Date of Birth	Code	R.T.	Time	Behind	
1	4	3	MAHIEU Pauline	13 MAR 1999	FRA	0.90	28.69	q GF	1
2	4	4	PILHATSCH Caroline	1 MAR 1999	AUT	0.65	28.80	0.11 q	
3	5	4	KAMENEVA Mariia	27 MAY 1999	RUS	0.58	28.96	0.27 q	
4	3	5	JENSEN Julie	3 JAN 2000	DEN	0.77	29.04	0.35 q	
5	5	5	EGOROVA Polina	25 FEB 2000	RUS	0.78	29.08	0.39 q	
6	3	3	QUAGLIERI Tania	4 DEC 2000	ITA	0.86	29.24	0.55 q	
7	4	6	WOLTERS Maxine	25 MAY 1999	GER	0.66	29.35	0.66 q	
8	3	4	MENOTTI Martina	13 DEC 1999	ITA	0.62	29.41	0.72 q	
9	3	2	KOLESNYKOVA Maryna	15 FEB 2000	UKR	0.73	29.83	1.14 q	
9	4	5	SCHOLLMAYER Ava	8 MAY 1999	SLO	0.84	29.83	1.14 q	
11	2	8	JANICKOVA Barbora	1 MAY 2000	CZE	0.73	30.00	1.31 q	
12	3	8	TOMOVA Boyana	9 FEB 1999	BUL	0.79	30.08	1.39 q	
12	5	9	BOKAN Margaryta	1 APR 2000	UKR	0.82	30.08	1.39 q	
14	3	1	NEUBERT Lia	24 FEB 2000	GER	0.58	30.10	1.41 q	
15	5	1	BIERRE Victoria	23 AUG 2000	DEN	0.64	30.17	1.48 q	
16	5	6	TJONK Iris	13 APR 2000	NED	0.68	30.22	1.53 ?	
16	5	2	SHERWIN Rebecca	14 JUN 2000	GBR	0.64	30.22	1.53 ?	
18	4	1	GUS Julia Zuzanna	11 OCT 1999	POL	0.75	30.24	1.55	
18	5	8	TAMIR Or	8 AUG 1999	ISR	0.62	30.24	1.55	
20	5	0	ROTT Cornelia	4 AUG 1999	AUT	0.56	30.25	1.56	
21	4	0	HILL Danielle	27 SEP 1999	IRL	0.65	30.26	1.57	
22	5	7	ELIGUL Sezin	29 MAY 1999	TUR	0.64	30.34	1.65	
23	5	3	MARKVARDT Margaret	1 APR 2000	EST	0.83	30.40	1.71	
24	2	2	van LOOCK Hana	25 APR 1999	GER	0.65	30.43	1.74	
25	3	6	AUGENSTEIN Jana	16 JUN 1999	GER	0.73	30.45	1.76	
26	4	2	ANDERSSON Lova	16 FEB 2000	SWE	0.76	30.46	1.77	
27	2	6	AYARCI Melek	21 FEB 1999	FIN	0.66	30.60	1.91	
28	4	8	HAYES Iseult	2 JUN 1999	IRL	0.71	30.61	1.92	
29	4	7	BAIKOVA Arina	21 SEP 2000	LAT	0.69	30.62	1.93	
30	3	9	KULBACIAUSKAITE Meda	17 JAN 2000	LTU	0.83	30.72	2.03	
31	1	7	SACHA Ioanna	22 JUN 1999	GRE	0.75	30.78	2.09	
31	2	4	TRNKOVA Michaela	13 JUL 1999	CZE	0.57	30.78	2.09	
33	3	7	MORT Roosa	27 MAR 1999	FIN	0.75	30.81	2.12	
34	1	5	RAMATELLI Giulia	9 SEP 2000	ITA	0.83	30.92	2.23	
35	4	9	MAZNYTSKA Vladyslava	24 JAN 2000	UKR	0.82	30.95	2.26	
36	2	7	van den BOSSCHE Eline	10 JUN 1999	LUX	0.61	30.96	2.27	
37	2	5	BERNAT Gabriela	17 AUG 1999	POL	0.90	30.98	2.29	
38	3	0	MATYASOVSZKY Dalma	23 MAR 1999	HUN	0.76	30.99	2.30	
39	2	1	DOBOS Dorottya	14 JUL 2000	HUN	0.70	31.00	2.31	
40	2	3	KALLIO Eveliina	10 JAN 1999	FIN	0.83	31.19	2.50	
41	2	9	JOENSEN Signhild	14 NOV 2000	LEN	0.88	31.42	2.73	
42	1	3	HEINOLA Nea-amanda	16 OCT 2000	FIN	0.89	31.46	2.77	
43	1	4	ANTOFT Maria	4 DEC 2000	LEN	0.62	31.78	3.09	
44	2	0	DOUHAL Darya	15 AUG 2000	BLR	0.68	31.81	3.12	
			-						





SWW040900_74A 1.0

















THU 25 JUN 2015 09:30

Swimming

Üzgüçülük

Women's 50m Backstroke

Qadınlar 50 metr arxası üstə üzmə

Heats

seçmə yarışlar



Results Summary

EVENT NUMBER 20

Heats

Rank	Heat	Lane	Name	Date of Birth	NOC Code	R.T.	Time	Time Behind	
45	1	6	STISYUK Yuliya	11 SEP 2000	AZE	0.68	33.05	4.36	
46	1	2	PRUTHI Flaka	30 JUN 1999	KOS	0.79	33.49	4.80	
47	1	1	SERAFIMOVSKA Jana	5 APR 2000	MKD	0.72	34.40	5.71	

LEGEND

ER European record WJ World Junior record

GR European Games Record WR World record

q Qualified for the next phase

Involved in swim-off

R.T. Reaction time

SWW040900_74A 1.0

















THU 25 JUN 2015 09:40

Swimming Üzgüçülük

Men's 50m Breaststroke

Kişilər 50 metr bras

Heats

seçmə yarışlar




Results Summary

EVENT NUMBER 21

	Record	Name	NOC Code	Location	Date
WR	26.62	PEATY Adam	GBR	Berlin (GER)	22 AUG 2014
ER	26.62	PEATY Adam	GBR	Berlin (GER)	22 AUG 2014
WJ	27.74	Target Time			30 AUG 2013
GR	29.88	CAERTS Basten	BEL	Baku (AZE)	23 JUN 2015

Heats

Rank	Heat	Lane	Name	Date of Birth	NOC Code	R.T.	Time	Time Behind	
1	5	3	GREVE Philip	4 APR 1998	DEN	0.69	28.00		q GR
2	3	4	SIDLAUSKAS Andrius	6 APR 1997	LTU	0.72	28.05	0.05	q
3	4	6	SAKCI Emre	15 NOV 1997	TUR	0.65	28.11	0.11	q
4	5	4	OBROVAC Nikola	18 JUN 1998	CRO	0.65	28.17	0.17	q
5	5	2	BJERG Tobias	21 APR 1998	DEN	0.63	28.30	0.30	q
6	4	3	SUCHKOV Egor	3 JUN 1997	RUS	0.66	28.43	0.43	q
7	4	5	CHUPKOV Anton	22 FEB 1997	RUS	0.66	28.44	0.44	q
8	5	6	ATTWOOD Charlie	16 AUG 1997	GBR	0.81	28.62	0.62	q
9	1	2	KURKIN Yevgen	4 JAN 1998	UKR	0.67	28.65	0.65	
10	5	7	POGGIO Federico	24 APR 1998	ITA	0.71	28.82	0.82	
11	3	2	PRAKOPAU Anton	10 DEC 1997	BLR	0.71	28.84	0.84	q
12	4	7	GRIGOREV Arkadii	21 JUN 1998	RUS	0.69	28.85	0.85	
13	5	5	KOMARS Deniss	24 APR 1997	LAT	0.70	28.89	0.89	q
14	4	2	HAVIV Amir	19 FEB 1997	ISR	0.67	29.02	1.02	q
15	3	3	SOLA GIL Pau	15 JAN 1997	ESP	0.69	29.05	1.05	q
16	5	9	BREZINA Jakub	15 MAY 1997	CZE	0.73	29.16	1.16	
17	3	1	SCHMIDT Leo	15 SEP 1997	GER	0.68	29.18	1.18	q
18	4	8	DURISIN Peter	19 MAY 1998	SVK	0.63	29.20	1.20	
19	4	4	JELTYAKOV Anton	6 NOV 1997	AZE	0.68	29.21	1.21	
20	3	6	BALDISSERI Alex	8 SEP 1997	ITA	0.70	29.29	1.29	
21	3	7	GRIGALIUNAS Paulius	9 JUN 1997	LTU	0.67	29.31	1.31	
21	5	8	ARENTEWICZ Jacek Janusz	25 JAN 1997	POL	0.75	29.31	1.31	
23	3	5	KULLA Werner-erich	10 MAY 1997	EST	0.61	29.32	1.32	
23	5	1	MORDASHEV Kirill	8 MAY 1998	RUS	0.69	29.32	1.32	
25	4	1	FRAGKOUDAKIS Georgios	5 MAY 1997	GRE	0.69	29.34	1.34	
26	4	0	ROTHBAUER Christopher	29 JAN 1998	AUT	0.73	29.44	1.44	
27	3	9	WIDERBERG Teodor	8 JUL 1998	SWE	0.73	29.52	1.52	
28	4	9	PERNER Nico	22 AUG 1998	GER	0.68	29.57	1.57	
29	3	8	DAVIES Luke	14 JAN 1997	GBR	0.74	29.59	1.59	
30	5	0	STEINLAND Mads Henry	15 JAN 1997	NOR	0.66	29.64	1.64	
31	2	4	TSENKOV Matthew	15 MAY 1997	BUL	0.67	29.65	1.65	
32	3	0	SPAHN Nico	15 JAN 1997	SUI	0.67	29.66	1.66	
33	2	6	MAZINTAS Edvinas	23 JUL 1997	LTU	0.68	30.02	2.02	
34	2	0	BOEEN Sigurd	18 MAR 1997	NOR	0.69	30.04	2.04	
35	2	3	CORBY Alan	25 MAR 1997	IRL	0.66	30.32	2.32	
36	2	2	PROSKURA Ihor	27 APR 1997	UKR	0.73	30.33	2.33	
37	2	5	SELI Karel	2 FEB 1998	EST	0.64	30.34	2.34	
38	1	3	BARON Kirill	6 JAN 1997	ISR	0.66	30.42	2.42	
39	2	1	FANNON Thomas	20 MAY 1998	GBR	0.68	30.58	2.58	
40	2	8	MAURER Thomas	5 OCT 1997	SUI	0.72	31.03	3.03	
41	2	7	MIKSI Richard	12 APR 1998	HUN	0.69	31.10	3.10	
42	1	4	MOORE Andrew	10 JAN 1998	IRL	0.70	31.17	3.17	
43	2	9	KUTASI Mate	14 JUL 1998	HUN	0.67	31.38	3.38	
44	1	6	FERNANDEZ MALVAR Eric	16 JUN 1998	AND	0.76	32.62	4.62	





















THU 25 JUN 2015 09:40

Swimming Üzgüçülük

Men's 50m Breaststroke

Kişilər 50 metr bras

Heats

seçmə yarışlar



Results Summary

EVENT NUMBER 21

Heats

Rank	Heat	Lane	Name	Date of Birth	NOC Code	R.T.	Time	Time Behind	
45	1	5	AYHAN Murat	3 OCT 1997	AZE	0.66	34.02	6.02	

LEGEND

ER European record WJ

World Junior record

GR European Games Record

WR World record

Qualified for the next phase

R.T. Reaction time



















THU 25 JUN 2015 09:50

Swimming

Üzgüçülük

Women's 200m Freestyle

Qadınlar 200 metr sərbəst üsul

Heats

seçmə yarışlar




Results Summary

EVENT NUMBER 22

	Record		Splits		Name	NOC Code	Location	Date
WR	1:52.98	27.34	55.60	1:24.38	PELLEGRINI Federica	ITA	Rome (ITA)	29 JUL 2009
ER	1:52.98	27.34	55.60	1:24.38	PELLEGRINI Federica	ITA	Rome (ITA)	29 JUL 2009
WJ	1:55.16	27.66	56.64	1:26.22	LEDECKY Kathleen	USA	Irvine (USA)	7 AUG 2014
GR	2:03.49	29.07	59.96	1:31.69	OPENYSHEVA Arina	RUS	Baku (AZE)	24 JUN 2015

Heats

				Date of	NOC			40-	4.5.		Time
Rank	Heat	Lane	Name	Birth	Code	R.T.	50m	100m	150m	Time	Behind
1	6	4	OPENYSHEVA Arina	24 MAR	RUS	0.71	28.95	1:00.02	1:31.22	2:02.06	GR
				1999				31.07	31.20	30.84	q
2	6	5	HIBBOTT Holly	13 DEC	GBR	0.76	28.97	1:00.26	1:31.83	2:02.24	0.18 q
•	_	4	OTEFNDEDOEN Marris	1999	NED	0.07	07.00	31.29	31.57	30.41	0.44
3	5	4	STEENBERGEN Marrit	11 JAN 2000	NED	0.87	27.90	58.57 30.67	1:30.36 31.79	2:02.47 32.11	0.41 q
4	4	3	FEATHERSTONE Hannah	3 FEB	GBR	0.72	29.19	59.83	1:31.18	2:02.68	0.62 q
7	7	3	TEATHEROTORE Haiman	1999	OBIX	0.72	200	30.64	31.35	31.50	0.02 4
5	5	3	DEAKIN Darcy	2 JAN	GBR	0.77	29.11	1:00.28	1:31.78	2:03.44	1.38
			•	1999				31.17	31.50	31.66	
6	5	2	van ENGELEN Laura	4 OCT	NED	0.88	28.26	59.15	1:31.34	2:03.47	1.41 q
				2000				30.89	32.19	32.13	
7	6	6	GOTTWALD Katrin	23 JAN	GER	0.77	28.86	1:00.35	1:32.55	2:03.61	1.55 q
				1999				31.49	32.20	31.06	
8	5	5	KIRPICHNIKOVA Anastasiia	24 JUN	RUS	0.84	29.33	59.71	1:31.35	2:03.69	1.63 q
				2000				30.38	31.64	32.34	
9	4	5	CANO MINARRO Marta	20 JAN	ESP	0.67	29.22	1:01.28	1:33.15	2:03.85	1.79 q
				2000				32.06	31.87	30.70	
10	4	7	LOEVBERG Marte	30 APR	NOR	0.74	29.60	1:01.17	1:32.91	2:04.14	2.08 q
				1999				31.57	31.74	31.23	
11	4	4	KULLMANN Leonie	26 AUG	GER	0.71	29.32	1:00.64	1:32.73	2:04.27	2.21 q
				1999				31.32	32.09	31.54	
12	6	7	TIENSTRA Marieke	3 MAY	NED	0.77	28.92	1:00.17	1:32.57	2:04.55	2.49
				1999				31.25	32.40	31.98	
13	5	6	SEEMANOVA Barbora	1 APR	CZE	0.68	28.03	58.94	1:31.63	2:04.67	2.61 q
				2000				30.91	32.69	33.04	
14	5	7	JANSSEN Frederique	21 DEC	NED	0.81	28.76	59.90	1:32.24	2:04.73	2.67
				1999				31.14	32.34	32.49	
15	6	2	CHERNIATINA Olesia	9 DEC	RUS	0.83	28.45	1:01.15	1:32.84	2:04.74	2.68
				1999				32.70	31.69	31.90	
16	6	0	NEUBERT Lia	24 FEB	GER	0.71	29.00	1:00.39	1:32.79	2:04.90	2.84
	_			2000	D		00.00	31.39	32.40	32.11	
17	5	1	KRIVONOGOVA Irina	3 MAY	RUS	0.66	28.30	59.64	1:32.50	2:05.05	2.99
	_	_		2000	0.00	0 =0	00.05	31.34	32.86	32.55	0.00
18	6	3	CROMPTON Madeleine	1 APR	GBR	0.70	29.05	1:00.73	1:32.82	2:05.08	3.02
40		_	DETUEL Desired	2000	IDI	0.75	00.00	31.68	32.09	32.26	0.04
19	4	6	BETHEL Rachel	29 MAR	IRL	0.75	29.22	1:00.99	1:33.17	2:05.37	3.31 q
-	4	^	CCADDA VIDAL EU-	2000	IT A	0.70	20.20	31.77	32.18	32.20	0.00
20	1	3	SCARPA VIDAL Elisa	11 SEP	ITA	0.79	29.28	1:01.07	1:33.29	2:05.42	3.36 q
00	_	^	BBO Simo	1999	חבני	0.70	20.07	31.79	32.22	32.13	0.00
20	5	0	BRO Signe	5 MAR	DEN	0.78	28.87	1:00.38	1:33.03	2:05.42	3.36 q
20	0	_	SUMA ISTORCIC Mada	1999	CDO	0.00	29.70	31.51	32.65	32.39	2 EE
22	2	5	SUMAJSTORCIC Matea	5 APR	CRO	0.83	28.79	59.86	1:32.42	2:05.61	3.55 q
22	4	4	SAN NICOLAS MADTINEZ COMO	1999	ECD	0.60	20.40	31.07	32.56	33.19	2.62 ~
23	4	1	SAN NICOLAS MARTINEZ Carmen		ESP	0.69	29.40	1:01.13	1:33.42 32.29	2:05.68	3.62 q
24	0	_	la CAVA Ciavanna	1999	IΤΛ	0.76	20.04	31.73		32.26	2.67
	3	5	la CAVA Giovanna	15 OCT	ITA	0.76	29.81	1:01.28	1:34.03	2:05.73	3.67





SWW012900_74A 1.0

















THU 25 JUN 2015 09:50

Swimming Üzgüçülük

Women's 200m Freestyle Qadınlar 200 metr sərbəst üsul

Heats

seçmə yarışlar




Results Summary

EVENT NUMBER 22

Heats

Tieats												
Rank	Heat	Lane	Name	Date of Birth	NOC Code	R.T.	50m	100m	150m	Time	Time Behind	
25	5	8	HOLM Josephine	17 FEB 1999	DEN	0.74	29.06	1:00.59 31.53	1:33.07 32.48	2:05.95 32.88	3.89	
26	3	6	PREISIG Zoe	14 APR 1999	SUI	0.69	29.30	1:01.41 32.11	1:33.93 32.52	2:06.22 32.29	4.16	
27	6	8	RUIZ BRAVO Paula	16 FEB 1999	ESP	0.78	29.26	1:00.90 31.64	1:33.82 32.92	2:06.23 32.41	4.17	
28	5	9	PIROVANO Anna	8 OCT 2000	ITA	0.69	29.40	1:01.03 31.63	1:33.27 32.24	2:06.26 32.99	4.20	
29	4	9	OPATRIL Lena	7 JUN 1999	AUT	0.73	29.21	1:01.51 32.30	1:34.40 32.89	2:06.48 32.08	4.42	
30	3	4	HUETE CARRASCO Esther	4 FEB 2000	ESP	0.78	29.58	1:01.45 31.87	1:34.46 33.01	2:06.72 32.26	4.66	
31	3	9	SCHIAZZANO Sveva	8 OCT 1999	ITA	0.71	30.52	1:02.96 32.44	1:35.63 32.67	2:07.61 31.98	5.55	
32	3		GANTRIIS Emily	29 MAY 1999	DEN	0.71	28.68	1:00.55 31.87	1:34.19 33.64	2:07.73 33.54	5.67	
33	6		MROZINSKI Julia	16 FEB 2000	GER	0.72	29.28	1:02.26 32.98	1:35.13 32.87	2:07.86 32.73	5.80	
34	2		GIOVANNINI Elena	22 SEP 1999	SMR	0.67	29.82	1:01.43	1:34.34	2:07.88 33.54	5.82	
35	2		GATAVECKAITE Greta	18 NOV 2000	LTU	0.79	30.01	1:02.58	1:35.17	2:08.20 33.03	6.14	
36	4		OTAVA Aino	19 MAR 1999	FIN	0.62	29.10	1:00.97	1:34.17	2:08.31 34.14	6.25	
37	6		SIMOVICOVA Lucia	15 OCT 1999	SVK	0.70	29.25	1:01.38	1:34.86	2:08.38 33.52	6.32	
38	3		ODABASI Zeynep	25 FEB 1999 14 SEP	TUR	0.70	29.32 29.44	1:01.58 32.26 1:01.52	1:34.81 33.23 1:34.82	2:08.55 33.74 2:08.59	6.49 6.53	
39 40	3		ALNEK Kertu Ly ROMAN Magdalena Paula	1999 21 DEC	POL	0.71 0.79	28.72	32.08 1:00.46	33.30 1:33.90	33.77 2:08.60	6.54	
41	3		FRIDRIKSDOTTIR Sunneva	1999 19 SEP	ISL	0.73	30.14	31.74 1:02.50	33.44 1:35.87	34.70 2:08.69	6.63	
42	3		FRANCISCA CABRAL Maria	1999 9 AUG	POR	0.85	30.05	32.36 1:02.68	33.37 1:35.49	32.82 2:08.91	6.85	
43	3		FARIA Ana Rita	2000 16 JUN	POR	0.85	29.69	32.63 1:02.35	32.81 1:35.98	33.42 2:09.03	6.97	
44	2		SZTANKOVICS Dora	2000 8 MAR	HUN	0.82	29.33	32.66 1:01.22	33.63 1:35.26	33.05 2:09.19	7.13	
45	2		BENESOVA Anna-Marie	1999 27 DEC	CZE	0.90	30.64	31.89 1:03.01	34.04 1:36.54	33.93 2:09.68	7.62	
46	2	6	ERIKSSON Hanna	1999 4 DEC	SWE	0.79	29.76	32.37 1:02.56	33.53 1:36.26	33.14 2:09.74	7.68	
47	2	9	BRUNEAU Julia	1999 25 NOV	FIN	0.73	29.81	32.80 1:02.75	33.70 1:36.35	33.48 2:09.77	7.71	
48	2	7	KLONOWSKA Julia Alicja	1999 11 DEC	POL	0.76	30.13	32.94 1:03.75	33.60 1:37.79	33.42 2:10.51	8.45	
49	2	8	HILL Danielle	2000 27 SEP	IRL	0.70	29.80	33.62 1:03.02	34.04 1:37.46	32.72 2:10.74	8.68	
50	4	0	TIMCHENKO Valeriia	1999 5 MAR	UKR	0.73	29.94	33.22 1:03.14	34.44 1:37.62	33.28 2:11.03	8.97	
51	1	5	MEDOSEVIC Lamija	1999 14 OCT	ВІН	0.75	29.59	33.20 1:02.37	34.48 1:37.08	33.41 2:12.41	10.35	
52	2	1	AKHAPKINA Safiya	2000 28 OCT 1999	BLR	0.72	30.15	32.78 1:03.54 33.39	34.71 1:39.48 35.94	35.33 2:16.83 37.35	14.77	





SWW012900_74A 1.0

















THU 25 JUN 2015 09:50

Swimming

Üzgüçülük

Women's 200m Freestyle Qadınlar 200 metr sərbəst üsul

Heats seçmə yarışlar



Results Summary

EVENT NUMBER 22

Heats

Rank	Heat	Lane	Name	Date of Birth	NOC Code	R.T.	50m	100m	150m	Time	Time Behind	
53	1	4	BASHO Diana	5 DEC	ALB	0.70	32.36	1:08.19	1:45.47	2:21.66	19.60	
				2000				35.83	37.28	36.19		

LEGEND

ER European record WJ

World Junior record

GR European Games Record

WR World record

Qualified for the next phase

R.T. Reaction time

SWW012900_74A 1.0

















THU 25 JUN 2015 10:11

Swimming

Üzgüçülük

Men's 200m Backstroke

Kişilər 200 metr arxası üstə üzmə

Heats

seçmə yarışlar



Results Summary

EVENT NUMBER 23

	Record		Splits		Name	NOC Code	Location	Date
WR	1:51.92	26.52	54.90	1:23.30	PEIRSOL Aaron	USA	Rome (ITA)	31 JUL 2009
ER	1:54.24	27.87	56.39	1:25.36	KAWECKI Radoslaw	POL	Barcelona (ESP)	2 AUG 2013
WJ	1:56.94	27.72	57.76	1:27.42	LI Guangyuan	CHN	Nanjing (CHN)	22 AUG 2014

Heats

1 4 4 GREENBANK Luke 17 SEP GR 0.64 27.40 57.34 1:28.38 1:59.06 GR 1997 2 4 5 LARIN Roman 18 MAR RUS 0.66 27.56 68.49 1:20.10 1.94 q 1.94 q 1.99	Rank	Heat	Lane	Name	Date of Birth	NOC Code	R.T.	50m	100m	150m	Time	Time Behind
1997 1998 31,04 30,08 q 1998 31,04 30,08 q 1998 31,04 30,08 q 1998 31,04 31,02 31,24	1	4	4	GREENBANK Luke			0.64	27.40	57.34	1:28.38	1:59.06	
2									29.94	31.04		
14 APR	2	4	5	LARIN Roman		RUS	0.66	27.96				
1998	3	3	5	BIETTI Jacopo		ΙΤΔ	0.77	28 73				1 97 a
4 3	·	Ü	Ü	2.2111 040000			0.77					1.07 4
1997	4	3	4	HULME Joe		GBR	0.75	28.16	58.25	1:29.72	2:01.11	2.05 q
1998									30.09	31.47		•
Facility Facility	5	3	3	SKIERKA Jakub Daniel	4 OCT	POL	0.62	28.88	59.18	1:30.33	2:01.13	2.07 q
1998 31.19 30.67 31.33 32.02 31.92 32.02.08 3.02					1998				30.30	31.15	30.80	
7	6	2	2	FRANTA Tomas		CZE	0.63	28.45	59.64	1:30.31		2.58 q
1997 30.56 31.00 31.71 2.00.27 3.21 q 1998 31.71 2.00.27 3.21 q 1998 31.12 31.44 31.06 31.01 31.14 31.06 31.01 31.14 31.06 31.01 31.14 31.06 31.01 31.14 31.06 31.01 3											31.33	
8 4 2 SZUCSIK Bence 24 JUN HUN 198 0.66 198 28.65 59.77 131.21 13.14 31.04 31.06 3.2.1 q 9 2 4 TSMYH Mikita 15 APR 1997 BLR 0.68 27.49 58.18 13.017 202.69 32.52 3.63 q 10 4 6 PACIOLLA Luigi 12 AUG 174 1988 A 0.66 29.33 10.07 6 31.99 32.52 32.52 27 93.73 q 11 4 3 SOFIANIDIS Nikolaos 25 APR 1988 GRE 0.62 28.74 59.68 131.95 202.79 37.3 q 3.73 q 12 2 8 ERIKSSON Oskar 8 FEB 1997 SWE 0.58 28.73 100.45 132.70 22.03.67 4.61 q 30.29 20.30 30.97 31.23 30.97 4.61 q 13 2 7 LITCHFIELD Joe 1998 8 JUL 6BR 0.56 28.67 59.82 132.51 20.37.1 4.65 31.99 31.50 30.97 31.75 31.20 30.97 31.75 31.20 31.32 31.	7	2	3	FREDRIKSSON Petter		SWE	0.70	28.51				3.02 q
1988 15 APR BLR 0.78 27.49 58.18 131.47 202.69 3.63 q 1997 30.69 31.99 32.52 30.63 q 31.90 32.62 30.63 q 31.90 32.62 30.63 q 31.90 32.62 30.63 q 31.90 31.90 32.62 30.63 q 31.90 32.62 30.63 q 31.90 32.62 30.63 q 31.90 32.62 31.23 31.20 30.89 31.90 32.77 31.22 31.23 31.20 30.89 31.20 31.20 30.89 31.20 3												
9 2 4 TSMYH Mikita	8	4	2	SZUCSIK Bence		HUN	0.66	28.65				3.21 q
1997 1998								07.40				
10	9	2	4	TSMYH Mikita		BLR	0.78	27.49				3.63 q
1988 1988 1988 1988 1988 1988 1988 1998	40		•	5.00		1	0.00	00.00				0.70
11	10	4	6	PACIOLLA Luigi		IIA	0.66	29.33				3.73 q
198	44	4	2	SOFIANIDIS Nikalaaa		CDE	0.60	20.74				4.10
12 2 8 ERIKSSON Oskar 8 FEB 1997	- 11	4	3	SOFIANIDIS NIKOIAOS		GRE	0.62	20.74				4.12 q
1997 13 2 7 LITCHFIELD Joe	12	2	Ω	EDIKSSON Oskar		SWE	0.58	28 73				4.61 a
13	12	2	O	ENINGSON OSKai		SVVL	0.50	20.70				4.01 q
1998	13	2	7	LITCHFIELD Joe		GBR	0.56	28.67				4 65
14 2 5 TITOV Kirill 4 OCT 1997 RUS 1997 0.64 29.27 (31.91) 1:32.62 (31.44) 2:04.03 (31.44) 4.97 q 15 3 6 FREDRIKSON Christoffer 11 APR 1997 FIN 1997 0.61 28.50 59.20 1:31.38 (2:04.19) 5.13 q 16 3 7 MUELLER Franz 1 JUL 1997 GER 0.69 29.21 1:00.33 1:32.11 2:04.36 32.81 32.81 32.81 53.0 q 17 2 0 MORA Lorenzo 30 SEP 17A 1998 0.64 28.79 59.40 1:31.52 2:04.49 5.43 32.97 30.61 32.12 32.97 53.0 q 18 4 1 VARGA Dominik 25 SEP HUN 0.63 29.01 1:00.60 1:32.97 32.97 31.88 32.97 31.88 32.97 31.88 5.79 q 19 3 8 VITAL Joao 13 JUN POR 0.67 29.31 1:00.75 1:32.78 2:05.28 6.22 32.05.28 6.22 32.05.28 32.05 3		_	•	2.101.1.1225 000		OBIT	0.00					1.00
1997 31.91 31.44 31.41 31.41 15 3 6 FREDRIKSON Christoffer 11 APR FIN 0.61 28.50 59.20 1:31.38 2:04.19 5.13 q 1997 30.70 32.18 32.81 32.95 31.91 31.42 31.78 32.25 32.97 31.12 31.78 32.25 32.97 31.12 31.78 32.25 32.97 31.12 31.78 32.25 32.97 31.12 31.78 32.25 32.97 31.12 31.78 32.25 32.97 31.12 31.78 32.25 32.97 31.12 31.78 32.25 32.97 31.12 31.78 32.25 32.97 31.12 31.78 32.25 32.97 31.12 31.78 32.25 32.97 31.88 32.97 31.89 32.37 31.88 32.97 31.89 32.37 31.88 32.97 31.89 32.37 31.88 32.97 31.89 32.37 31.88 32.97 31.89 32.37 31.88 32.97 31.89 32.37 31.88 32.97 31.89 32.37 31.88 32.97 31.89 32.37 32.96 31.33 32.33	14	2	5	TITOV Kirill		RUS	0.64	29.27				4.97 a
1997 30.70 32.18 32.81									31.91	31.44		
16 3 7 MUELLER Franz 1 JUL 1997 GER 1997 0.69 29.21 1:00.33 1:32.11 2:04.36 32.25 5.30 q 17 2 0 MORA Lorenzo 30 SEP 1TA 1998 0.64 28.79 59.40 1:31.52 2:04.49 30.61 32.12 32.97 5.43 30.61 32.12 32.97 5.43 30.61 32.12 32.97 5.43 30.61 32.12 32.97 5.79 q 5.70 q 5.70 q 5.70 q 5.70 q 5.70 q 5.70 q<	15	3	6	FREDRIKSON Christoffer	11 APR	FIN	0.61	28.50	59.20	1:31.38	2:04.19	5.13 q
1997					1997				30.70	32.18	32.81	
17 2 0 MORA Lorenzo 30 SEP 1998 ITA 1998 0.64 28.79 59.40 1:31.52 32.97 2:04.49 32.97 5.43 18 4 1 VARGA Dominik 25 SEP 1997 HUN 1997 0.63 29.01 1:00.60 1:32.97 2:04.85 32.97 5.79 q 19 3 8 VITAL Joao 13 JUN 1998 POR 0.67 29.31 1:00.75 1:32.78 2:05.28 6.22 6.22 105.28 6.22 20 4 9 BRAUNSCHWEIG Ole 15 NOV GER 1997 0.72 29.25 1:01.63 1:33.55 2:05.40 6.34 6.34 33.85 2:05.40 6.34 21 4 8 McEVOY Rory 19 MAR 1998 IRL 0.60 29.09 1:00.99 1:33.40 2:05.49 6.43 6.43 32.09 32.41 32.09 32.94 22 3 2 WALASCHEWSKI Moritz 1998 3 MAY GER 0.74 29.47 1:00.75 1:32.76 2:05.72 6.66 32.99 32.98 32.01 32.96 6.66 32.99 32.	16	3	7	MUELLER Franz	1 JUL	GER	0.69	29.21	1:00.33	1:32.11	2:04.36	5.30 q
1998 30.61 32.12 32.97 32.97 31.88 31.59 32.37 31.88 31.59 32.37 31.88 31.59 32.37 31.88 31.59 32.37 31.88 31.59 32.37 31.88 31.59 32.37 31.88 31.59 32.37 31.88 31.59 32.37 31.88 31.59 32.37 31.88 31.59 32.37 31.88 31.59 32.37 31.88 31.59 32.37 31.88 31.59 32.37 31.88 32.50 32.50 31.44 32.03 32.50									31.12	31.78		
18 4 1 VARGA Dominik 25 SEP 1997 HUN 1997 0.63 29.01 1:00.60 1:32.97 2:04.85 31.88 5.79 q 19 3 8 VITAL Joao 13 JUN 1998 POR 1998 0.67 29.31 1:00.75 1:32.78 2:05.28 2:05.28 2:05.28 6.22 20 4 9 BRAUNSCHWEIG Ole 15 NOV 1997 GER 1997 0.72 29.25 1:01.63 1:33.55 2:05.40 3:3.85 2:05.40 6:34 3:3.85 6.34 21 4 8 McEVOY Rory 19 MAR 1998 1998 IRL 0.60 29.09 1:00.99 1:33.40 2:05.49 3:2.09 3:2.04 3:2.09 6.43 3:0.9 3:2.41 3:2.09 3:2.04 3:2.09 3:2.04 3:2.09 3:2.04 3:2.09 3:2.04 3:2.05 6.66 3:0.00 3:0.00 3:2.06 3	17	2	0	MORA Lorenzo		ITA	0.64	28.79				5.43
1997 31.59 32.37 31.88 1998 0.67 29.31 1:00.75 1:32.78 2:05.28 6.22 1998 31.44 32.03 32.50 20 4 9 BRAUNSCHWEIG Ole 15 NOV GER 1.997 32.38 31.92 31.85 21 4 8 McEVOY Rory 19 MAR IRL 0.60 29.09 1:00.99 1:33.40 2:05.49 6.43 1998 0.74 29.47 1:00.75 1:32.76 2:05.72 6.66 22 3 2 WALASCHEWSKI Moritz 3 MAY GER 0.74 29.47 1:00.75 1:32.76 2:05.72 6.66 23 3 1 VODENIK Vito 25 MAR SLO 0.66 29.61 1:01.44 1:33.47 2:05.83 6.77 1998 31.89 32.03 32.36 24 3 0 KAPLAN Daniel 12 JAN ISR 0.68 29.59 1:01.48 1:33.60 2:06.27 7.21 1998 31.89 32.12 32.67 25 1 2 GUSSEV Andrei 11 JUL EST 0.72 29.12 1:00.83 1:33.73 2:07.06 8.00												
19 3 8 VITAL Joao 13 JUN 1998 POR 1998 0.67 29.31 1:00.75 1:32.78 2:05.28 32.00 32.50 6.22 20 4 9 BRAUNSCHWEIG Ole 15 NOV 1997 GER 1997 0.72 29.25 1:01.63 31.35 2:05.40 32.38 31.92 31.85 6.34 21 4 8 McEVOY Rory 19 MAR 1998 1998 1998 1998 1998 1998 1998 199	18	4	1	VARGA Dominik		HUN	0.63	29.01				5.79 q
1998 31.44 32.03 32.50 20 4 9 BRAUNSCHWEIG Ole 15 NOV GER 1997 29.25 1:01.63 1:33.55 2:05.40 6.34 1997 29.25 1:01.63 1:33.55 2:05.40 6.34 1998 31.92 31.85 21 4 8 McEVOY Rory 19 MAR IRL 0.60 29.09 1:00.99 1:33.40 2:05.49 6.43 1998 31.90 32.41 32.09 22 3 2 WALASCHEWSKI Moritz 3 MAY GER 0.74 29.47 1:00.75 1:32.76 2:05.72 6.66 1998 31.28 32.01 32.96 23 3 1 VODENIK Vito 25 MAR SLO 0.66 29.61 1:01.44 1:33.47 2:05.83 6.77 1998 31.83 32.03 32.36 24 3 0 KAPLAN Daniel 12 JAN ISR 0.68 29.59 1:01.48 1:33.60 2:06.27 7.21 1998 31.89 32.12 32.67 25 1 2 GUSSEV Andrei 11 JUL EST 0.72 29.12 1:00.83 1:33.73 2:07.06 8.00	40		•			DOD	0.07	00.04				0.00
20 4 9 BRAUNSCHWEIG Ole 15 NOV 1997 GER 1997 0.72 29.25 1:01.63 1:33.55 2:05.40 3:1.85 6.34 21 4 8 McEVOY Rory 19 MAR 198 1998 IRL 1998 1998 0.60 29.09 1:00.99 1:33.40 2:05.49 3:2.09 6.43 22 3 2 WALASCHEWSKI Moritz 3 MAY 1998 1998 1998 1998 1998 1998 1998 199	19	3	8	VITAL Joao		POR	0.67	29.31				6.22
1997 32.38 31.92 31.85 31.85 31.92 31.85 31.85 31.85 31.85 31.85 31.85 31.85 31.85 31.85 31.85 31.85 31.85 31.85 31.85	20	4	0	PRATINGCHWEIC OL		CED	0.70	20.25				6.24
21 4 8 McEVOY Rory 19 MAR 1998 IRL 1998 0.60 29.09 1:00.99 31.90 1:33.40 32.09 32.41 2:05.49 32.09 32.96 6.43 22 3 2 WALASCHEWSKI Moritz 3 MAY 1998 GER 1998 0.74 29.47 1:00.75 31.28 32.01 1:32.76 32.05 205.72 32.96 6.66 23 3 1 VODENIK Vito 25 MAR 1998 SLO 1998 31.83 32.03 32.33 32.03 32.36 32.36 6.77 24 3 0 KAPLAN Daniel 12 JAN 1SR 1998 0.68 29.59 1:01.48 1:33.60 2:06.27 7.21 32.67 7.21 32.67 25 1 2 GUSSEV Andrei 11 JUL EST 0.72 29.12 1:00.83 1:33.73 2:07.06 8.00	20	4	9	BRAUNSCHWEIG OIE		GER	0.72	29.23				0.34
1998 31.90 32.41 32.09 22 3 2 WALASCHEWSKI Moritz 3 MAY GER 0.74 29.47 1:00.75 1:32.76 2:05.72 6.66 1998 SLO 0.66 29.61 1:01.44 1:33.47 2:05.83 6.77 1998 SLO 0.66 29.61 1:01.44 1:33.47 2:05.83 6.77 1998 SLO 0.68 29.59 1:01.48 1:33.60 2:06.27 7.21 1998 31.89 32.12 32.67 25 1 2 GUSSEV Andrei 11 JUL EST 0.72 29.12 1:00.83 1:33.73 2:07.06 8.00	21	1	Ω	McEVOY Porv		IDI	0.60	29.09				6.43
22 3 2 WALASCHEWSKI Moritz 3 MAY 1998 GER 1998 0.74 29.47 1:00.75 1:32.76 31.28 32.01 32.96 32.96 31.28 32.01 32.96 31.28 32.01 32.96 31.28 32.01 32.96 31.28 32.01 32.96 31.28 32.01 32.96 31.28 32.01 32.96 31.28 32.01 32.96 31.28 32.01 32.96 31.28 32.01 32.96 31.28 32.01 32.36 32	41	4	0	morto i noiy		II VL	0.00	20.00				0.40
1998 31.28 32.01 32.96	22	3	2	WAI ASCHEWSKI Moritz		GFR	0.74	29.47				6 66
23 3 1 VODENIK Vito 25 MAR SLO 1998 0.66 29.61 1:01.44 1:33.47 2:05.83 6.77 24 3 0 KAPLAN Daniel 12 JAN ISR 0.68 29.59 1:01.48 1:33.60 2:06.27 7.21 1998 31.89 32.12 32.67 25 1 2 GUSSEV Andrei 11 JUL EST 0.72 29.12 1:00.83 1:33.73 2:07.06 8.00		O	_			J	0.7 1					5.00
1998 31.83 32.03 32.36 24 3 0 KAPLAN Daniel 12 JAN ISR 0.68 29.59 1:01.48 1:33.60 2:06.27 7.21 1998 31.89 32.12 32.67 25 1 2 GUSSEV Andrei 11 JUL EST 0.72 29.12 1:00.83 1:33.73 2:07.06 8.00	23	3	1	VODENIK Vito		SLO	0.66	29.61				6.77
1998 31.89 32.12 32.67 25 1 2 GUSSEV Andrei 11 JUL EST 0.72 29.12 1:00.83 1:33.73 2:07.06 8.00												
1998 31.89 32.12 32.67 25 1 2 GUSSEV Andrei 11 JUL EST 0.72 29.12 1:00.83 1:33.73 2:07.06 8.00	24	3	0	KAPLAN Daniel	12 JAN	ISR	0.68	29.59	1:01.48	1:33.60	2:06.27	7.21
									31.89	32.12	32.67	
1997 31.71 32.90 33.33	25	1	2	GUSSEV Andrei		EST	0.72	29.12				8.00
					1997				31.71	32.90	33.33	





SWM042900_74A 1.0

















THU 25 JUN 2015 10:11

Swimming

Üzgüçülük

Men's 200m Backstroke

Kişilər 200 metr arxası üstə üzmə

Heats

seçmə yarışlar



Results Summary

EVENT NUMBER 23

Heats

Rank	Heat	Lane	Name	Date of Birth	NOC Code	R.T.	50m	100m	150m	Time	Time Behind	
26	4	0	OZKUL Berk	30 JUN	TUR	0.71	29.11	1:00.63	1:33.98	2:07.08	8.02	
				1998				31.52	33.35	33.10		
27	2	1	DRORI Tomer	23 FEB	ISR	0.76	29.41	1:01.01	1:33.86	2:07.27	8.21	
				1998				31.60	32.85	33.41		
28	1	4	MANNES Max	19 NOV	LUX	0.66	30.22	1:02.41	1:35.50	2:07.58	8.52	
				1997				32.19	33.09	32.08		
29	2	6	GLINTA Robert	18 APR	ROU	0.64	29.20	1:01.62	1:34.64	2:07.98	8.92	
		_		1997				32.42	33.02	33.34		
30	1	5	SVETLIK Alexander	19 JAN	SVK	0.63	29.97	1:02.57	1:36.31	2:09.43	10.37	
		-		1998		0.74	00.40	32.60	33.74	33.12	40.00	
31	1	/	KALMINSKIY Qriqoriy	2 NOV 1998	AZE	0.71	29.46	1:02.02	1:35.80	2:09.69	10.63	
20	3	0	COD Desire		TUD	0.04	28.94	32.56 1:01.26	33.78 1:35.26	33.89	10.72	
32	3	9	GOR Rasim	19 OCT 1998	TUR	0.64	20.94	32.32	34.00	2:09.78 34.52	10.72	
33	1	Ω	HALLSSON Bragi	4 AUG	ISL	0.64	30.07	1:02.28	1:36.01	2:10.31	11.25	
33	'	O	TIALLOSON Bragi	1997	IOL	0.04	00.07	32.21	33.73	34.30	11.20	
34	1	6	SCHLATTER Timothy	15 APR	SUI	0.57	29.54	1:01.86	1:35.96	2:10.65	11.59	
0.	•	Ü	5511271 1211 1	1998	001	0.01		32.32	34.10	34.69	11.00	
35	1	3	CORBY Alan	25 MAR	IRL	0.67	29.84	1:02.83	1:36.71	2:10.94	11.88	
				1997				32.99	33.88	34.23		
36	4	7	GLESSI Lorenzo	11 JAN	ITA	0.79	30.15	1:03.12	1:37.46	2:11.91	12.85	
				1998				32.97	34.34	34.45		
37	2	9	MARTYNIUK Denys	11 FEB	UKR	0.74	30.26	1:03.77	1:38.70	2:14.19	15.13	
				1998				33.51	34.93	35.49		
38	1	0	NEGRU Adrian	25 OCT	MDA	0.62	29.86	1:03.69	1:39.50	2:16.08	17.02	
				1998				33.83	35.81	36.58		
39	1	1	HOCH Tarik	24 AUG	LIE	0.83	31.53	1:06.26	1:42.88	2:20.24	21.18	
				1997				34.73	36.62	37.36		

LEGEND

ER European recordWJ World Junior record

GR European Games RecordWR World record

q Qualified for the next phase

R.T. Reaction time



SWM042900_74A 1.0

















THU 25 JUN 2015 10:26

Swimming Üzgüçülük

Women's 100m Butterfly

Qadınlar 100 metr batterflay

Heats

seçmə yarışlar



Results Summary

EVENT NUMBER 24

	Record	Split	Name	NOC Code	Location	Date
WR	55.98	26.39	VOLLMER Dana	USA	London (GBR)	29 JUL 2012
ER	56.06	26.94	SJOESTROEM Sarah	SWE	Rome (ITA)	27 JUL 2009
WJ	56.61	26.81	CHEN Xinyi	CHN	Incheon (KOR)	23 SEP 2014
GR	1:01.82	29.45	WOOD Abbie	GBR	Baku (AZE)	23 JUN 2015

Heats

Rank	Heat	Lane	Name	Date of Birth	NOC Code	R.T.	50m	Time	Time Behind	
1	2	4	EGOROVA Polina	25 FEB 2000	RUS	0.72	27.97 G	1:00.36		GR
2	3	4	BALBUENA HEREDIA Carmen	1 MAR 1999	ESP	0.64	28.62	32.39 1:00.89	0.53	q
	3		DALBOLIVA FILICIDIA Garmen	T WAR 1555	LOI	0.04	20.02	32.27	0.00	ч
3	4	4	CLYNES Amelia	6 AUG 1999	GBR	0.70	28.66	1:00.93 32.27	0.57	q
4	2	5	STEPHENS Laura	2 JUN 1999	GBR	0.74	28.67	1:01.09 32.42	0.73	q
5	4	5	CHESNOKOVA Alexandra	4 SEP 1999	RUS	0.73	28.84	1:01.13 32.29	0.77	q
6	2	3	LEBL llektra Varvara	12 FEB 1999	GRE	0.75	28.33	1:01.18 32.85	0.82	q
7	3	5	ZINNECKER Jana	26 JAN 1999	GER	0.66	28.59	1:01.24 32.65	0.88	q
8	3	3	CUSINATO Ilaria	5 OCT 1999	ITA	0.75	28.79	1:01.66 32.87	1.30	q
9	4	6	HECHENBICHLER Caroline	11 AUG 2000	AUT	0.68	28.54	1:01.98 33.44	1.62	q
10	4	7	NENONEN Sohvi	19 JUN 1999	FIN	0.70	28.69	1:02.12 33.43	1.76	q
11	3	7	ROSVALL Hanna	10 FEB 2000	SWE	0.73	28.82	1:02.24 33.42	1.88	q
12	4	2	JENSEN Merete	11 OCT 1999	DEN	0.63	29.21	1:02.30 33.09	1.94	
13	4	8	CHRAPAVA Edita	3 APR 1999	CZE	0.69	28.88	1:02.33 33.45	1.97	
14	2	7	KJOENGERSKOV Trine	14 FEB 2000	DEN	0.66	29.53	1:02.43 32.90	2.07	
15	4	1	REID Emma	13 APR 1999	IRL	0.65	29.32	1:02.66 33.34	2.30	
16	2	2	MELENDO ROMERO Andrea	26 JUL 2000	ESP	0.75	29.16	1: 02.70 33.54	2.34	q
17	3	9	GERZOVA Dominika	6 JAN 1999	CZE	0.68	28.85	1:02.76 33.91	2.40	
18	2	6	BONECZ Boglarka	9 APR 2000	HUN	0.73	29.86	1:02.86 33.00	2.50	
19	2	1	NAGLIC Diana	22 JAN 1999	SLO	0.70	29.33	1: 02.90 33.57	2.54	
20	2	8	BALANT MARIN Kaja	27 JUL 1999	SLO	0.67	29.62	1:03.00 33.38	2.64	
21	1	3	BOKROS Blanka	29 JUN 2000	HUN	0.81	29.45	1:03.07 33.62	2.71	
22	3	2	BRANDAUER Thea	23 SEP 1999	GER	0.76	28.91	1: 03.20 34.29	2.84	
23	3	6	QUAGLIERI Tania	4 DEC 2000	ITA	0.64	29.35	1:03.36 34.01	3.00	
24	1	1	OZKAN Deniz	27 JUL 1999	TUR	0.69	28.82	1:03.59 34.77	3.23	





SWW021900_74A 1.0















THU 25 JUN 2015 10:26

Swimming Üzgüçülük



Qadınlar 100 metr batterflay

Heats

seçmə yarışlar



Results Summary

EVENT NUMBER 24

Heats

Rank	Heat	Lane	Name	Date of Birth	NOC Code	R.T.	50m	Time	Time Behind
25	1	4	SARAPAITE Bena	5 JUN 1999	LTU	0.66	29.28	1:03.73 34.45	3.37
26	4	0	JANICKOVA Barbora	1 MAY 2000	CZE	0.76	29.39	1:03.81 34.42	3.45
27	3	1	LUPERI Marina	3 NOV 1999	ITA	0.74	29.52	1:04.04 34.52	3.68
28	2	0	MARKVARDT Margaret	1 APR 2000	EST	0.71	29.61	1:04.09 34.48	3.73
29	3	8	ELIGUL Sezin	29 MAY 1999	TUR	0.69	29.21	1:04.12 34.91	3.76
30	1	5	OLSEN Eva	12 SEP 2000	DEN	0.68	29.93	1:04.22 34.29	3.86
31	1	2	LUMIO Alma	25 JAN 1999	FIN	0.69	28.49 G	1:04.47 35.98	4.11
32	4	9	SINDICO Olivia	20 MAR 2000	SUI	0.72	29.59	1:04.78 35.19	4.42
33	2	9	BACH Helena	12 JUN 2000	DEN	0.83	30.53	1:05.03 34.50	4.67
34	1	7	HEINOLA Nea-amanda	16 OCT 2000	FIN	0.80	30.52	1:05.45 34.93	5.09
35	3	0	MILANEZ Izabela	25 JUN 1999	SLO	0.75	30.58	1:05.52 34.94	5.16
36	1	6	BAYRAMOVA Alsu	29 DEC 2000	AZE	0.73	31.30	1:06.20 34.90	5.84
	4	3	HIBBOTT Holly	13 DEC 1999	GBR			DNS	

LEGEND

DNS Did not start

Qualified for the next phase

ER European record R.T. Reaction time

G WJ World Junior record GR European Games Record

WR World record

SWW021900_74A 1.0

















THU 25 JUN 2015 10:36

Swimming Üzgüçülük

Ozguçuluk

Men's 4 x 200m Freestyle Relay Kişilərin 4 x 200m sərbəst üsulla estafet yarışı

Heats

seçmə yarışlar



Results Summary

EVENT NUMBER 25

	Record		Splits		NOC (Relay)	Location	Date
WR	6:58.55	1:44.49	3:28.62	5:14.09	USA - United States	Rome (ITA)	31 JUL 2009
ER	6:59.15	1:45.10	3:30.52	5:15.00	RUS - Russian Federation	Rome (ITA)	31 JUL 2009
MJ	7:15.36				Target Time		31 MAR 2014

Heats

ank	Heat	Lane	NOC / Name	R.T.	50m	100m	150m	200m	Time	Time Behind	
1	2	2	RUS - Russian Federation						7:25.47		GR
			SHADRIN Igor	0.72	26.17	54.99	1:24.49	1:53.26	1:53.26		q
			MAKSUMOV Ernest	0.42	25.44	53.94	1:22.53	1:50.64	3:43.90		
			SNEGIREV Nikolay	0.39	25.06	53.01	1:20.87	1:48.87	5:32.77		
			ANTIPOV Daniil	0.27	25.77	55.17	1:24.60	1:52.70	7:25.47		
2	1	4	GBR - Great Britain						7:25.91	0.44	q
			SCOTT Duncan	0.67	26.50	55.58	1:24.04	1:52.45	1:52.45		
			WALTON Martyn	0.47	25.95	54.07	1:22.48	1:51.81	3:44.26		
			CHISHOLM Kyle	0.32	25.95	54.18	1:22.81	1:50.90	5:35.16		
			KURLE Cameron	0.35	25.88	53.93	1:22.09	1:50.75	7:25.91		
3	2	4	ESP - Spain						7:26.18	0.71	q
			PUJOL BELMONTE Guillem	0.69	26.04	53.95	1:22.68	1:50.97 G	1:50.97		
			VIVAS EGEA Marc	0.24	26.19	54.33	1:22.81	1:51.14	3:42.11		
			ROSALES RODRIGUEZ Ricardo	0.19	26.08	54.60	1:23.07	1:51.94	5:34.05		
			RODRIGUEZ MESA Marcos	0.39	26.45	55.48	1:24.16	1:52.13	7:26.18		
4	1	5	SWE - Sweden						7:28.15	2.68	а
-7		3	DAHLMAN Gustaf	0.78	26.52	55.49	1:24.71	1:53.51	1:53.51	2.00	ч
			FORNDAL Daniel	0.18	25.22	53.48	1:22.80	1:52.69	3:46.20		
			GRIMBERG Filip	0.08	25.38	53.58	1:22.26	1:50.56	5:36.76		
			JOHANSSON Victor	0.16	25.85	53.79	1:22.34	1:51.39	7:28.15		
5	1	2		00	20.00	000			7:28.37	2.00	~
3	'	2	PROIETTI COLONNA Alessio	0.61	26.04	54.89	1:23.62	1:52.54	1:52.54	2.90	ч
			MEGLI Filippo	0.61	25.15	52.84	1:23.62	1:52.54	3:43.12		
			BERTOLACCINI Sauro	0.19	26.39	54.77	1:23.68	1:52.65	5:35.77		
			CINQUINO Matteo	0.54	25.67	53.82	1:23.00	1:52.60	7:28.37		
				0.01	23.07	33.02	1.23.11	1.52.60			
6	1	1	BEL - Belgium	0.05	00.40	5.4.70	4 00 00	4 50 00 0	7:29.91	4.44	q
			THIJS Thomas	0.65	26.13	54.78	1:23.26	1:52.08 G	1:52.08		
			BORISAVLJEVIC Valentin	0.32	26.08	53.71	1:22.40	1:51.73	3:43.81		
			BORISAVLJEVIC Alexis	0.22	26.05	54.27	1:23.19	1:52.32	5:36.13		
			TRAP Alexander	0.30	25.78	53.90	1:23.32	1:53.78	7:29.91		
7	1	6	GER - Germany						7:30.09	4.62	q
			LOHMAR Alexander	0.72	25.66	54.33	1:24.00	1:53.30	1:53.30		
			BERMEL Thore	0.33	25.35	53.72	1:23.87	1:54.54	3:47.84		
			WALTER Konstantin	0.24	25.02	53.32	1:22.33	1:51.32	5:39.16		
			BRANDT Moritz	0.25	25.37	53.72	1:22.59	1:50.93	7:30.09		
8	2	5	TUR - Turkey						7:35.13	9.66	q
			GEZMIS Erge	0.74	26.09	54.30	1:22.62	1:51.20	1:51.20		
			HAKAN Batuhan	0.45	26.25	55.06	1:24.28	1:53.92	3:45.12		
			ALKAN Samet	0.41	25.62	54.63	1:25.05	1:57.76	5:42.88		
			OZCAN Kaan	0.24	25.88	54.24	1:23.41	1:52.25	7:35.13		
9	1	7	POL - Poland						7:35.39	9.92	
			ZBUTOWICZ Karol	0.65	26.45	55.49	1:25.02	1:54.21	1:54.21		
			GOSIENIECKI Juliusz	0.31	25.64	55.05	1:24.84	1:54.95	3:49.16		
			STANISZEWSKI Adam Stanislaw	0.18	25.47	54.38	1:24.39	1:54.27	5:43.43		
			ARNDT Mateusz Michal	0.23	25.44	53.71	1:22.98	1:51.96	7:35.39		





SWM412900_74B 1.0

















THU 25 JUN 2015 10:36

Swimming

Üzgüçülük

Men's 4 x 200m Freestyle Relay

Kişilərin 4 x 200m sərbəst üsulla estafet yarışı

Heats

seçmə yarışlar



Results Summary

EVENT NUMBER 25

Heats

Rank	Heat	Lane	NOC / Name	R.T.	50m	100m	150m	200m	Time	Time Behind
10	1	3	SUI - Switzerland						7:40.84	15.37
			REMUND Cla	0.74	27.05	55.77	1:24.87	1:54.49	1:54.49	
			MOZZINI VELLEN Andrea	0.21	25.29	53.87	1:23.45	1:52.99	3:47.48	
			LEUTHARD Manuel	0.19	26.86	56.46	1:26.24	1:55.91	5:43.39	
			PETIGNAT Olivier	0.34	25.45	54.64	1:25.46	1:57.45	7:40.84	
11	2	1	UKR - Ukraine						7:44.67	19.20
			GARASHCHENKO Kyrylo	0.80	26.45	55.28	1:23.55	1:52.37	1:52.37	
			PEREPELYTSIA Vladyslav	0.50	26.23	56.31	1:27.45	1:58.76	3:51.13	
			PIDVALNYI Illia	0.03	27.18	57.56	1:27.93	1:57.97	5:49.10	
			OHNOV Viacheslav	0.71	26.20	55.36	1:25.16	1:55.57	7:44.67	
12	2	7	AUT - Austria						7:48.42	22.95
			MILCEVIC Filip	0.69	25.73	54.59	1:24.57	1:55.18	1:55.18	
			GRUENBERGER Robin Michael	0.20	26.17	55.39	1:25.10	1:54.50	3:49.68	
			AMBROS Lukas	0.44	26.87	56.66	1:28.43	1:59.07	5:48.75	
			STEFFAN Sebastian	0.28	26.33	56.42	1:27.85	1:59.67	7:48.42	
13	2	3	ROU - Romania						7:57.37	31.90
			GLINTA Robert	0.70	26.58	55.92	1:27.01	1:58.32	1:58.32	
			PETRE Bogdan	0.47	27.56	58.31	1:29.59	1:59.83	3:58.15	
			SONOC Gabriel	0.35	26.22	56.72	1:28.76	1:59.46	5:57.61	
			SCARLAT Bogdan	0.51	26.54	56.97	1:28.43	1:59.76	7:57.37	
	2	6	NOR - Norway						DSQ	
			GIDSKEHAUG Erik	0.75	26.99	55.29	1:24.24	1:53.41	1:53.41	
			BOEEN Sigurd	-0.06						
			BJELLAND Eivind							
			FLOEGSTAD Ole-mikal							

LEGEND

DSQ Disqualified

Qualified for the next phase

ER European recordR.T. Reaction time

G Gender

WJ World Junior record

GR European Games Record

WR World record

Timing and Results provided by Tasta Tissot



















THU 25 JUN 2015 10:56

Swimming Üzgüçülük

Women's 4x100m Medley Relay

Qadınların 4 x 100m hibrid üsulu ilə estafet yarışı



seçmə yarışlar



Results Summary

EVENT NUMBER 26

	Record		Splits		NOC (Relay)	Location	Date
WR	3:52.05	58.50	2:03.32	2:58.80	USA - United States	London (GBR)	4 AUG 2012
ER	3:55.62	1:00.37	2:06.44	3:02.59	DEN - Denmark	Berlin (GER)	24 AUG 2014
WJ	4:03.44	1:01.52	2:09.55	3:08.68	USA - United States	Kihei, Maui (USA)	30 AUG 2014

Heats

Rank	Heat	Lane	NOC / Name	R.T.	50m	100m	Time	Time Behind
1	2	5	RUS - Russian Federation				4:09.96	GR
			EGOROVA Polina	0.71	30.90	1:02.01 G	1:02.01	q
			CHIKUNOVA Daria	0.56	32.30	1:09.44	2:11.45	
			CHESNOKOVA Alexandra	0.34	28.87	1:01.22	3:12.67	
			BUINAIA Vasilissa	0.44	26.85	57.29	4:09.96	
2	1	5	GBR - Great Britain				4:13.43	3.47 q
			SHERWIN Rebecca	0.64	31.15	1:04.00	1:04.00	
			CAIN Emma	0.34	33.11	1:10.63	2:14.63	
			WOOD Abbie	0.44	28.65	1:01.06	3:15.69	
			DEAKIN Darcy	0.44	27.57	57.74	4:13.43	
3	2	7	GER - Germany				4:13.93	3.97 q
			WOLTERS Maxine	0.66	30.88	1:04.03	1:04.03	
			KELSCH Laura	0.22	31.90	1:10.94	2:14.97	
			ZINNECKER Jana	0.15	28.19	1:01.87	3:16.84	
			van LOOCK Hana	0.17	27.11	57.09	4:13.93	
4	2	6	NED - Netherlands				4:16.63	6.67 q
			TIENSTRA Marieke	0.79	31.42	1:05.11	1:05.11	
			SCHOUTEN Tes	0.22	32.68	1:10.98	2:16.09	
			WIJKHUIJS Josien	0.59	29.28	1:03.06	3:19.15	
			JANSSEN Frederique	0.30	27.63	57.48	4:16.63	
5	1	2	TUR - Turkey				4:17.21	7.25 q
			ELIGUL Sezin	0.62	32.04	1:06.76	1:06.76	
			SAMANCI Beste	0.45	32.10	1:09.18	2:15.94	
			OZKAN Deniz	0.56	29.13	1:03.04	3:18.98	
			ODABASI Zeynep	0.41	28.17	58.23	4:17.21	
6	2	0	ITA - Italy				4:17.45	7.49 q
			MENOTTI Martina	0.63	32.10	1:05.07	1:05.07	
			VERONA Giulia	0.30	33.03	1:10.57	2:15.64	
			QUAGLIERI Tania	0.39	29.05	1:02.89	3:18.53	
			TINELLI Camilla	0.37	28.50	58.92	4:17.45	
7	2	1	SLO - Slovenia				4:19.20	9.24 q
			SCHOLLMAYER Ava	0.69	31.59	1:05.01	1:05.01	-
			VOVK Tara	0.36	32.69	1:12.01	2:17.02	
			NAGLIC Diana	0.67	30.12	1:03.55	3:20.57	
			KLANCAR Neza	0.53	27.87	58.63	4:19.20	
8	1	3	IRL - Ireland				4:19.56	9.60 q
			HILL Danielle	0.68	32.12	1:06.29	1:06.29	•
			McSHARRY Mona	0.14	33.39	1:11.55	2:17.84	
			REID Emma	0.10	29.05	1:03.14	3:20.98	
			BETHEL Rachel	0.27	28.26	58.58	4:19.56	
9	2	3	LTU - Lithuania				4:20.17	10.21
			KULBACIAUSKAITE Meda	0.69	31.91	1:06.18	1:06.18	
			SELEIKAITE Agne	0.35	33.14	1:11.26	2:17.44	
			SARAPAITE Bena	0.33	29.93	1:03.85	3:21.29	
			JARUSEVICIUTE Diana	0.30	27.49	58.88	4:20.17	





SWW451900_74B 1.0

















THU 25 JUN 2015 10:56

Swimming

Üzgüçülük

Women's 4x100m Medley Relay

Qadınların 4 x 100m hibrid üsulu ilə estafet yarışı



seçmə yarışlar



Results Summary

EVENT NUMBER 26

Heats

Rank	Heat	Lane	NOC / Name	R.T.	50m	100m	Time	Time Behind
10	1	4	FIN - Finland				4:20.73	10.77
			KALLIO Eveliina	0.64	32.45	1:07.14	1:07.14	
			KOIVU Sini	0.38	33.33	1:12.16	2:19.30	
			NENONEN Sohvi	0.43	28.88	1:02.88	3:22.18	
			MORT Roosa	0.39	27.78	58.55	4:20.73	
11	2	4	SWE - Sweden				4:22.76	12.80
			ANDERSSON Lova	0.71	31.73	1:06.79	1:06.79	
			WALLBERG Sara	0.37	33.46	1:12.42	2:19.21	
			ROSVALL Hanna	0.28	29.59	1:02.70	3:21.91	
			ERIKSSON Hanna	0.25	28.77	1:00.85	4:22.76	
12	1	6	UKR - Ukraine				4:23.97	14.01
			KOLESNYKOVA Maryna	0.64	31.09	1:03.76	1:03.76	
			GNIDENKO Yuliya	0.62	34.51	1:14.51	2:18.27	
			KUDAKO Tetiana	0.48	29.90	1:06.14	3:24.41	
			TIMCHENKO Valeriia	0.48	28.83	59.56	4:23.97	
13	1	1	AUT - Austria				4:25.25	15.29
			PILHATSCH Caroline	0.69	31.95	1:07.42	1:07.42	
			SCHWAIGER Annabelle	0.18	33.65	1:12.77	2:20.19	
			HECHENBICHLER Caroline	0.31	30.60	1:06.47	3:26.66	
			ROTT Cornelia	0.32	27.87	58.59	4:25.25	
14	1	8	BLR - Belarus				4:25.64	15.68
			DOUHAL Darya	0.72	32.94	1:07.94	1:07.94	
			MIKHALAP Viktoryia	0.62	34.09	1:12.35	2:20.29	
			ZELIANKEVICH Vasilisa	0.59	30.00	1:05.01	3:25.30	
			AKHAPKINA Safiya	0.68	29.07	1:00.34	4:25.64	
	1	7	ISL - Iceland				DNS	
	2	2	DEN - Denmark				DSQ	
			BIERRE Victoria	0.66	31.41	1:05.13	1:05.13	
			PEDERSEN Josefine	-0.04				
			JENSEN Merete					
			JENSEN Julie					
	2	8	ESP - Spain				DSQ	
			MAESO VALDES Rosa Maria	0.64	30.73	1:04.52	1:04.52	
			GARCIA ESTRELLA Paula	0.14	32.56	1:10.04	2:14.56	
			MELENDO ROMERO Andrea	0.31	28.98	1:01.97	3:16.53	
			CANO MINARRO Marta	-0.06				

LEGEND

DNS Did not start

GR European Games Record

WR World record

DSQ Disqualified

Qualified for the next phase

ER European record

R.T. Reaction time

G Gender

WJ World Junior record

Timing and Results provided by TISSOT



SWW451900_74B 1.0

















THU 25 JUN 2015 17:30

Swimming Üzgüçülük

Men's 50m Breaststroke

Kişilər 50 metr bras

Semifinals

yarımfinal yarışları



Results Summary

EVENT NUMBER 21

	Record	Name	NOC Code	Location	Date
WR	26.62	PEATY Adam	GBR	Berlin (GER)	22 AUG 2014
ER	26.62	PEATY Adam	GBR	Berlin (GER)	22 AUG 2014
WJ	27.74	Target Time			30 AUG 2013
GR	28.00	GREVE Philip	DEN	Baku (AZE)	25 JUN 2015

Semifinals

Rank	Heat	Lane	Name	Date of Birth	NOC Code	R.T.	Time	Time Behind	
1	1	4	SIDLAUSKAS Andrius	6 APR 1997	LTU	0.73	27.75		Q GR
2	1	5	OBROVAC Nikola	18 JUN 1998	CRO	0.62	28.20	0.45	Q
2	2	3	BJERG Tobias	21 APR 1998	DEN	0.62	28.20	0.45	Q
4	2	6	CHUPKOV Anton	22 FEB 1997	RUS	0.65	28.21	0.46	Q
5	2	4	GREVE Philip	4 APR 1998	DEN	0.69	28.26	0.51	q
6	1	7	KOMARS Deniss	24 APR 1997	LAT	0.70	28.44	0.69	q
7	2	5	SAKCI Emre	15 NOV 1997	TUR	0.64	28.46	0.71	q
8	2	2	KURKIN Yevgen	4 JAN 1998	UKR	0.66	28.53	0.78	q
9	1	6	ATTWOOD Charlie	16 AUG 1997	GBR	0.78	28.55	0.80	
10	2	7	PRAKOPAU Anton	10 DEC 1997	BLR	0.68	28.64	0.89	
11	1	3	SUCHKOV Egor	3 JUN 1997	RUS	0.66	28.67	0.92	
12	2	1	HAVIV Amir	19 FEB 1997	ISR	0.68	28.79	1.04	
13	1	2	POGGIO Federico	24 APR 1998	ITA	0.69	28.88	1.13	
14	1	1	SOLA GIL Pau	15 JAN 1997	ESP	0.68	29.03	1.28	
15	1	8	SCHMIDT Leo	15 SEP 1997	GER	0.72	29.04	1.29	
16	2	8	BREZINA Jakub	15 MAY 1997	CZE	0.68	29.17	1.42	

LEGEND

ER European record R.T. Reaction time

GR European Games Record WJ

World Junior record

Qualified for the next phase

WR World record Qualified for the next phase





















THU 25 JUN 2015 17:37

Swimming

Üzgüçülük

Women's 50m Backstroke Qadınlar 50 metr arxası üstə üzmə

Semifinals yarımfinal yarışları



Results Summary

EVENT NUMBER 20

	Record	Name	NOC Code	Location	Date
WR	27.06	ZHAO Jing	CHN	Rome (ITA)	30 JUL 2009
ER	27.23	SAMULSKI Daniela	GER	Rome (ITA)	30 JUL 2009
WJ	28.14	Target Time			29 AUG 2013
GR	28.69	MAHIEU Pauline	FRA	Baku (AZE)	25 JUN 2015

Semifinals

Heat	Lane	Name	Date of Birth	NOC Code	R.T.	Time	Time Behind	
1	4	PILHATSCH Caroline	1 MAR 1999	AUT	0.63	28.63		Q GR
2	4	MAHIEU Pauline	13 MAR 1999	FRA	0.70	28.74	0.11	Q
2	5	KAMENEVA Mariia	27 MAY 1999	RUS	0.77	28.94	0.31	Q
1	3	QUAGLIERI Tania	4 DEC 2000	ITA	0.86	28.97	0.34	Q
2	6	WOLTERS Maxine	25 MAY 1999	GER	0.65	29.15	0.52	q
1	5	JENSEN Julie	3 JAN 2000	DEN	0.77	29.29	0.66	q
2	3	EGOROVA Polina	25 FEB 2000	RUS	0.83	29.29	0.66	q
1	6	MENOTTI Martina	13 DEC 1999	ITA	0.62	29.37	0.74	q
1	7	TOMOVA Boyana	9 FEB 1999	BUL	0.70	29.66	1.03	
2	2	KOLESNYKOVA Maryna	15 FEB 2000	UKR	0.71	29.72	1.09	
1	2	SCHOLLMAYER Ava	8 MAY 1999	SLO	0.68	29.75	1.12	
2	1	BOKAN Margaryta	1 APR 2000	UKR	0.69	29.75	1.12	
1	8	TJONK Iris	13 APR 2000	NED	0.79	29.80	1.17	
1	1	NEUBERT Lia	24 FEB 2000	GER	0.60	30.00	1.37	
2	7	JANICKOVA Barbora	1 MAY 2000	CZE	0.63	30.09	1.46	
2	8	BIERRE Victoria	23 AUG 2000	DEN	0.75	30.16	1.53	
	1 2 2 1 2 1 2 1 2 1 2 1 2 1 2 1 2 1 2 1	1 4 2 4 2 5 1 3 2 6 1 5 2 3 1 6 1 7 2 2 1 2 2 1 1 8 1 1 8	1 4 PILHATSCH Caroline 2 4 MAHIEU Pauline 2 5 KAMENEVA Mariia 1 3 QUAGLIERI Tania 2 6 WOLTERS Maxine 1 5 JENSEN Julie 2 3 EGOROVA Polina 1 6 MENOTTI Martina 1 7 TOMOVA Boyana 2 2 KOLESNYKOVA Maryna 1 2 SCHOLLMAYER Ava 2 1 BOKAN Margaryta 1 8 TJONK Iris 1 NEUBERT Lia 2 7 JANICKOVA Barbora	1 4 PILHATSCH Caroline 1 MAR 1999 2 4 MAHIEU Pauline 13 MAR 1999 2 5 KAMENEVA Mariia 27 MAY 1999 1 3 QUAGLIERI Tania 4 DEC 2000 2 6 WOLTERS Maxine 25 MAY 1999 1 5 JENSEN Julie 3 JAN 2000 2 3 EGOROVA Polina 25 FEB 2000 1 6 MENOTTI Martina 13 DEC 1999 1 7 TOMOVA Boyana 9 FEB 1999 2 2 KOLESNYKOVA Maryna 15 FEB 2000 1 2 SCHOLLMAYER Ava 8 MAY 1999 2 1 BOKAN Margaryta 1 APR 2000 1 8 TJONK Iris 13 APR 2000 1 NEUBERT Lia 24 FEB 2000 2 7 JANICKOVA Barbora 1 MAY 2000	Heat Lane Name Date of Birth Code 1 4 PILHATSCH Caroline 1 MAR 1999 AUT 2 4 MAHIEU Pauline 13 MAR 1999 FRA 2 5 KAMENEVA Mariia 27 MAY 1999 RUS 1 3 QUAGLIERI Tania 4 DEC 2000 ITA 2 6 WOLTERS Maxine 25 MAY 1999 GER 1 5 JENSEN Julie 3 JAN 2000 DEN 2 3 EGOROVA Polina 25 FEB 2000 RUS 1 6 MENOTTI Martina 13 DEC 1999 ITA 1 7 TOMOVA Boyana 9 FEB 1999 BUL 2 2 KOLESNYKOVA Maryna 15 FEB 2000 UKR 1 2 SCHOLLMAYER Ava 8 MAY 1999 SLO 2 1 BOKAN Margaryta 1 APR 2000 UKR 1 8 TJONK Iris 13 APR 2000 NED 1 1 NEUBERT Lia 24 FEB 2000 <td< td=""><td>Heat Lane Name Date of Birth Code R.I. 1 4 PILHATSCH Caroline 1 MAR 1999 AUT 0.63 2 4 MAHIEU Pauline 13 MAR 1999 FRA 0.70 2 5 KAMENEVA Mariia 27 MAY 1999 RUS 0.77 1 3 QUAGLIERI Tania 4 DEC 2000 ITA 0.86 2 6 WOLTERS Maxine 25 MAY 1999 GER 0.65 1 5 JENSEN Julie 3 JAN 2000 DEN 0.77 2 3 EGOROVA Polina 25 FEB 2000 RUS 0.83 1 6 MENOTTI Martina 13 DEC 1999 ITA 0.62 1 7 TOMOVA Boyana 9 FEB 1999 BUL 0.70 2 2 KOLESNYKOVA Maryna 15 FEB 2000 UKR 0.71 1 2 SCHOLLMAYER Ava 8 MAY 1999 SLO 0.68 2 1 BOKAN Margaryta 1 APR 2000 UKR<td>Heat Lane Name Date of Birth Code R. I. Ilme 1 4 PILHATSCH Caroline 1 MAR 1999 AUT 0.63 28.63 2 4 MAHIEU Pauline 13 MAR 1999 FRA 0.70 28.74 2 5 KAMENEVA Mariia 27 MAY 1999 RUS 0.77 28.94 1 3 QUAGLIERI Tania 4 DEC 2000 ITA 0.86 28.97 2 6 WOLTERS Maxine 25 MAY 1999 GER 0.65 29.15 1 5 JENSEN Julie 3 JAN 2000 DEN 0.77 29.29 2 3 EGOROVA Polina 25 FEB 2000 RUS 0.83 29.29 1 6 MENOTTI Martina 13 DEC 1999 ITA 0.62 29.37 1 7 TOMOVA Boyana 9 FEB 1999 BUL 0.70 29.66 2 2 KOLESNYKOVA Maryna 15 FEB 2000 UKR 0.71 29.72 1</td><td>Heat Lane Name Date of Birth Code R.I. Ilme Behind 1 4 PILHATSCH Caroline 1 MAR 1999 AUT 0.63 28.63 2 4 MAHIEU Pauline 13 MAR 1999 FRA 0.70 28.74 0.11 2 5 KAMENEVA Mariia 27 MAY 1999 RUS 0.77 28.94 0.31 1 3 QUAGLIERI Tania 4 DEC 2000 ITA 0.86 28.97 0.34 2 6 WOLTERS Maxine 25 MAY 1999 GER 0.65 29.15 0.52 1 5 JENSEN Julie 3 JAN 2000 DEN 0.77 29.29 0.66 2 3 EGOROVA Polina 25 FEB 2000 RUS 0.83 29.29 0.66 1 6 MENOTTI Martina 13 DEC 1999 ITA 0.62 29.37 0.74 1 7 TOMOVA Boyana 9 FEB 1999 BUL 0.70 29.66 1.03 2<</td></td></td<>	Heat Lane Name Date of Birth Code R.I. 1 4 PILHATSCH Caroline 1 MAR 1999 AUT 0.63 2 4 MAHIEU Pauline 13 MAR 1999 FRA 0.70 2 5 KAMENEVA Mariia 27 MAY 1999 RUS 0.77 1 3 QUAGLIERI Tania 4 DEC 2000 ITA 0.86 2 6 WOLTERS Maxine 25 MAY 1999 GER 0.65 1 5 JENSEN Julie 3 JAN 2000 DEN 0.77 2 3 EGOROVA Polina 25 FEB 2000 RUS 0.83 1 6 MENOTTI Martina 13 DEC 1999 ITA 0.62 1 7 TOMOVA Boyana 9 FEB 1999 BUL 0.70 2 2 KOLESNYKOVA Maryna 15 FEB 2000 UKR 0.71 1 2 SCHOLLMAYER Ava 8 MAY 1999 SLO 0.68 2 1 BOKAN Margaryta 1 APR 2000 UKR <td>Heat Lane Name Date of Birth Code R. I. Ilme 1 4 PILHATSCH Caroline 1 MAR 1999 AUT 0.63 28.63 2 4 MAHIEU Pauline 13 MAR 1999 FRA 0.70 28.74 2 5 KAMENEVA Mariia 27 MAY 1999 RUS 0.77 28.94 1 3 QUAGLIERI Tania 4 DEC 2000 ITA 0.86 28.97 2 6 WOLTERS Maxine 25 MAY 1999 GER 0.65 29.15 1 5 JENSEN Julie 3 JAN 2000 DEN 0.77 29.29 2 3 EGOROVA Polina 25 FEB 2000 RUS 0.83 29.29 1 6 MENOTTI Martina 13 DEC 1999 ITA 0.62 29.37 1 7 TOMOVA Boyana 9 FEB 1999 BUL 0.70 29.66 2 2 KOLESNYKOVA Maryna 15 FEB 2000 UKR 0.71 29.72 1</td> <td>Heat Lane Name Date of Birth Code R.I. Ilme Behind 1 4 PILHATSCH Caroline 1 MAR 1999 AUT 0.63 28.63 2 4 MAHIEU Pauline 13 MAR 1999 FRA 0.70 28.74 0.11 2 5 KAMENEVA Mariia 27 MAY 1999 RUS 0.77 28.94 0.31 1 3 QUAGLIERI Tania 4 DEC 2000 ITA 0.86 28.97 0.34 2 6 WOLTERS Maxine 25 MAY 1999 GER 0.65 29.15 0.52 1 5 JENSEN Julie 3 JAN 2000 DEN 0.77 29.29 0.66 2 3 EGOROVA Polina 25 FEB 2000 RUS 0.83 29.29 0.66 1 6 MENOTTI Martina 13 DEC 1999 ITA 0.62 29.37 0.74 1 7 TOMOVA Boyana 9 FEB 1999 BUL 0.70 29.66 1.03 2<</td>	Heat Lane Name Date of Birth Code R. I. Ilme 1 4 PILHATSCH Caroline 1 MAR 1999 AUT 0.63 28.63 2 4 MAHIEU Pauline 13 MAR 1999 FRA 0.70 28.74 2 5 KAMENEVA Mariia 27 MAY 1999 RUS 0.77 28.94 1 3 QUAGLIERI Tania 4 DEC 2000 ITA 0.86 28.97 2 6 WOLTERS Maxine 25 MAY 1999 GER 0.65 29.15 1 5 JENSEN Julie 3 JAN 2000 DEN 0.77 29.29 2 3 EGOROVA Polina 25 FEB 2000 RUS 0.83 29.29 1 6 MENOTTI Martina 13 DEC 1999 ITA 0.62 29.37 1 7 TOMOVA Boyana 9 FEB 1999 BUL 0.70 29.66 2 2 KOLESNYKOVA Maryna 15 FEB 2000 UKR 0.71 29.72 1	Heat Lane Name Date of Birth Code R.I. Ilme Behind 1 4 PILHATSCH Caroline 1 MAR 1999 AUT 0.63 28.63 2 4 MAHIEU Pauline 13 MAR 1999 FRA 0.70 28.74 0.11 2 5 KAMENEVA Mariia 27 MAY 1999 RUS 0.77 28.94 0.31 1 3 QUAGLIERI Tania 4 DEC 2000 ITA 0.86 28.97 0.34 2 6 WOLTERS Maxine 25 MAY 1999 GER 0.65 29.15 0.52 1 5 JENSEN Julie 3 JAN 2000 DEN 0.77 29.29 0.66 2 3 EGOROVA Polina 25 FEB 2000 RUS 0.83 29.29 0.66 1 6 MENOTTI Martina 13 DEC 1999 ITA 0.62 29.37 0.74 1 7 TOMOVA Boyana 9 FEB 1999 BUL 0.70 29.66 1.03 2<

LEGEND

ER European record R.T. Reaction time

GR WJ

European Games Record World Junior record

Qualified for the next phase

WR World record Qualified for the next phase





SWW040200_74A 1.0

















THU 25 JUN 2015 17:44

Swimming Üzgüçülük

Ozguçuluk

Men's 200m Butterfly

Kişilər 200 metr batterflay

Final final yarışı



Results

EVENT NUMBER 15

	Record		Splits		Name	NOC Code	Location	Date
WR	1:51.51	24.76	52.88	1:21.93	PHELPS Michael	USA	Rome (ITA)	29 JUL 2009
ER	1:52.70	25.58	54.59	1:23.39	CSEH Laszlo	HUN	Beijing (CHN)	13 AUG 2008
WJ	1:55.92	26.62	55.97	1:25.23	SELISKAR Andrew	USA	Kihei, Maui (USA)	27 AUG 2014
GR	1:57.74	26.18	55.98	1:26.43	PAKHOMOV Daniil	RUS	Baku (AZE)	24 JUN 2015

Final

Rank	Lane	Name	NOC Code	R.T.	50m	100m	150m	Time	Time Behind
1	4	PAKHOMOV Daniil	RUS	0.69	(3) 26.56	(1) 55.98	(1) 1:25.77	1:57.04	GR
2	5	CARINI Giacomo	ITA	0.68	(1) 26.14	29.42 (2) 56.01 29.87	29.79 (2) 1:26.40 30.39	31.27 1:57.46 31.06	0.42
3	3	MARSAU Matthias	FRA	0.73	(5) 26.81	(4) 57.32 30.51	(3) 1:28.25 30.93	1:58.96 30.71	1.92
4	2	ADAMCZYK Patryk Piotr	POL	0.72	(6) 27.05	(6) 58.07 31.02	(5) 1:28.82 30.75	1:59.88 31.06	2.84
4	6	ANTIPOV Daniil	RUS	0.68	(2) 26.16	(3) 57.25	(6) 1:29.01 31.76	1:59.88 30.87	2.84
6	7	KYNIGAKIS Athanasios Charalampos	GRE	0.70	(4) 26.78	(5) 57.59 30.81	(4) 1:28.26 30.67	2:00.26 32.00	3.22
7	8	CHRZANOWSKI Damian Arkadiusz	POL	0.65	(8) 27.12	(8) 58.54 31.42	(7) 1:29.48 30.94	2:00.84 31.36	3.80
8	1	TEKAUER Mark	HUN	0.67	(7) 27.10	(7) 58.18 31.08	(8) 1:29.73 31.55	2:01.23 31.50	4.19

LEGEND

ER European recordWR World record

GR European Games Record

R.T. Reaction time

WJ World Junior record



SWM022101_73A1 1.0

















THU 25 JUN 2015 17:50

Swimming Üzgüçülük

--- - - - -

Women's 200m Freestyle Qadınlar 200 metr sərbəst üsul

Semifinals

yarımfinal yarışları



Results Summary

EVENT NUMBER 22

	Record		Splits		Name	NOC Code	Location	Date
WR	1:52.98	27.34	55.60	1:24.38	PELLEGRINI Federica	ITA	Rome (ITA)	29 JUL 2009
ER	1:52.98	27.34	55.60	1:24.38	PELLEGRINI Federica	ITA	Rome (ITA)	29 JUL 2009
WJ	1:55.16	27.66	56.64	1:26.22	LEDECKY Kathleen	USA	Irvine (USA)	7 AUG 2014
GR	2:02.06	28.95	1:00.02	1:31.22	OPENYSHEVA Arina	RUS	Baku (AZE)	25 JUN 2015

Semifinals

Rank	Heat	Lane	Name	Date of Birth	NOC Code	R.T.	50m	100m	150m	Time	Time Behind
1	2	4	OPENYSHEVA Arina	24 MAR	RUS	0.68	28.38	58.72	1:29.52	1:59.42	GR
				1999				30.34	30.80	29.90	Q
2	2	5	STEENBERGEN Marrit	11 JAN	NED	0.90	28.03	58.60	1:29.74	2:01.60	2.18 Q
				2000				30.57	31.14	31.86	
3	1	6	CANO MINARRO Marta	20 JAN	ESP	0.67	28.96	59.94	1:31.46	2:01.99	2.57 Q
				2000				30.98	31.52	30.53	
4	1	4	HIBBOTT Holly	13 DEC	GBR	0.76	29.01	1:00.05	1:31.24	2:02.02	2.60 Q
				1999				31.04	31.19	30.78	
5	2	6	KIRPICHNIKOVA Anastasiia	24 JUN	RUS	0.80	29.08	59.61	1:31.21	2:02.10	2.68 q
				2000				30.53	31.60	30.89	
6	2	7	SEEMANOVA Barbora	1 APR	CZE	0.74	28.40	59.61	1:31.20	2:02.16	2.74 q
				2000				31.21	31.59	30.96	
7	1	3	GOTTWALD Katrin	23 JAN	GER	0.76	28.56	59.45	1:31.09	2:02.18	2.76 q
				1999				30.89	31.64	31.09	
8	1	2	KULLMANN Leonie	26 AUG	GER	0.73	29.14	1:00.20	1:31.39	2:02.36	2.94 q
				1999				31.06	31.19	30.97	
9	2	3	van ENGELEN Laura	4 OCT	NED	0.90	28.62	59.58	1:30.94	2:02.39	2.97
				2000				30.96	31.36	31.45	
10	2	2	LOEVBERG Marte	30 APR	NOR	0.70	29.34	1:00.62	1:31.82	2:02.85	3.43
				1999				31.28	31.20	31.03	
11	1	5	FEATHERSTONE Hannah	3 FEB	GBR	0.70	28.99	1:00.01	1:31.91	2:03.54	4.12
				1999				31.02	31.90	31.63	
12	1	1	BRO Signe	5 MAR	DEN	0.78	29.37	1:00.95	1:32.70	2:04.00	4.58
				1999				31.58	31.75	31.30	
13	1	8	SAN NICOLAS MARTINEZ Carmen	10 JAN	ESP	0.69	29.30	1:00.85	1:32.75	2:04.88	5.46
				1999				31.55	31.90	32.13	
14	1	7	BETHEL Rachel	29 MAR	IRL	0.77	29.96	1:01.38	1:33.18	2:04.89	5.47
				2000				31.42	31.80	31.71	
15	2	8	SUMAJSTORCIC Matea	5 APR	CRO	0.80	29.00	1:00.51	1:32.82	2:04.94	5.52
				1999				31.51	32.31	32.12	
16	2	1	SCARPA VIDAL Elisa	11 SEP	ITA	0.93	29.36	1:01.11	1:32.88	2:05.48	6.06
				1999				31.75	31.77	32.60	

LEGEND

ER European record

R.T. Reaction time

GR European Games RecordWJ World Junior record

q Qualified for the next phase

WR World record

Q Qualified for the next phase





SWW012200_74A 1.0

















THU 25 JUN 2015 18:00

Swimming

Üzgüçülük

Men's 200m Backstroke

Kişilər 200 metr arxası üstə üzmə

Semifinals

yarımfinal yarışları



Results Summary

EVENT NUMBER 23

	Record		Splits		Name	NOC Code	Location	Date
WR	1:51.92	26.52	54.90	1:23.30	PEIRSOL Aaron	USA	Rome (ITA)	31 JUL 2009
ER	1:54.24	27.87	56.39	1:25.36	KAWECKI Radoslaw	POL	Barcelona (ESP)	2 AUG 2013
WJ	1:56.94	27.72	57.76	1:27.42	LI Guangyuan	CHN	Nanjing (CHN)	22 AUG 2014
GR	1:59.06	27.40	57.34	1:28.38	GREENBANK Luke	GBR	Baku (AZE)	25 JUN 2015

Semifinals

Rank	Heat	Lane	Name	Date of Birth	NOC Code	R.T.	50m	100m	150m	Time	Time Behind
1	2	4	GREENBANK Luke	17 SEP	GBR	0.66	27.46	57.16	1:27.41	1:57.53	GR
				1997				29.70	30.25	30.12	Q
2	2	3	SKIERKA Jakub Daniel	4 OCT	POL	0.62	28.43	58.70	1:29.28	1:59.95	2.42 Q
				1998				30.27	30.58	30.67	
3	1	5	HULME Joe	13 JUN	GBR	0.79	28.66	58.78	1:29.50	2:00.23	2.70 Q
				1997				30.12	30.72	30.73	
4	2	2	TSMYH Mikita	15 APR	BLR	0.74	27.50	57.76	1:29.21	2:00.90	3.37 q
				1997				30.26	31.45	31.69	-
5	1	4	LARIN Roman	18 MAR	RUS	0.66	28.29	59.42	1:30.80	2:01.24	3.71 Q
				1998				31.13	31.38	30.44	
6	1	6	SZUCSIK Bence	24 JUN	HUN	0.63	28.79	59.75	1:31.13	2:01.31	3.78 q
				1998				30.96	31.38	30.18	
7	2	6	FREDRIKSSON Petter	24 FEB	SWE	0.70	28.76	59.34	1:30.71	2:01.51	3.98 q
				1997				30.58	31.37	30.80	
8	2	5	BIETTI Jacopo	14 APR	ITA	0.78	28.71	59.18	1:30.76	2:01.96	4.43 q
				1998				30.47	31.58	31.20	
9	1	3	FRANTA Tomas	18 APR	CZE	0.63	28.56	1:00.69	1:31.85	2:02.36	4.83
				1998				32.13	31.16	30.51	
10	2	7	SOFIANIDIS Nikolaos	25 APR	GRE	0.62	29.04	1:00.16	1:31.63	2:02.54	5.01
				1998				31.12	31.47	30.91	
11	1	2	PACIOLLA Luigi	12 AUG	ITA	0.65	29.28	1:00.87	1:32.02	2:03.05	5.52
				1988				31.59	31.15	31.03	
12	1	1	FREDRIKSON Christoffer	11 APR	FIN	0.61	28.69	59.88	1:31.70	2:03.27	5.74
				1997				31.19	31.82	31.57	
13	1	7	ERIKSSON Oskar	8 FEB	SWE	0.58	29.03	1:00.80	1:32.56	2:03.34	5.81
				1997				31.77	31.76	30.78	
14	2	1	TITOV Kirill	4 OCT	RUS	0.64	28.18	59.44	1:31.27	2:03.43	5.90
				1997				31.26	31.83	32.16	
15	2	8	MUELLER Franz	1 JUL	GER	0.70	29.70	1:01.23	1:33.11	2:04.64	7.11
				1997				31.53	31.88	31.53	
16	1	8	VARGA Dominik	25 SEP	HUN	0.66	29.04	1:00.71	1:33.07	2:05.05	7.52
				1997				31.67	32.36	31.98	

LEGEND

ER European record R.T. Reaction time

GR European Games Record WJ World Junior record

Qualified for the next phase WR World record

Qualified for the next phase

SWM042200_74A 1.0



















THU 25 JUN 2015 18:18

Swimming

Üzgüçülük

Women's 200m Breaststroke

Qadınlar 200 metr bras





Results

EVENT NUMBER 16

	Record		Splits		Name	NOC Code	Location	Date
WR	2:19.11	31.80	1:07.27	1:42.89	MOELLER - PEDERSE	DEN	Barcelona (ESP)	1 AUG 2013
ER	2:19.11	31.80	1:07.27	1:42.89	MOELLER - PEDERSE	DEN	Barcelona (ESP)	1 AUG 2013
WJ	2:23.12				Target Time			31 AUG 2013
GR	2:23.88	33.02	1:09.86	1:46.98	ASTASHKINA Maria	RUS	Baku (AZE)	24 JUN 2015

Final

Rank	Lane	Name	NOC Code	R.T.	50m	100m	150m	Time	Time Behind	
1	4	ASTASHKINA Maria	RUS	0.70	(1) 32.82	(1) 1:08.58 G 35.76	(1) 1:45.46 36.88	2:23.06 37.60	GR	R,W.
2	6	VERONA Giulia	ITA	0.77	(3) 33.33	(3) 1:10.33 37.00	(2) 1:47.79 37.46	2:25.91 38.12	2.85	
3	5	BLACK Layla	GBR	0.73	(4) 34.10	(4) 1:11.94 37.84	(4) 1:50.27 38.33	2:27.61 37.34	4.55	
4	3	CHIKUNOVA Daria	RUS	0.78	(2) 33.03	(2) 1:10.01 36.98	(3) 1:48.94 38.93	2:28.50 39.56	5.44	
5	2	COATES Georgia	GBR	0.77	(5) 34.40	(5) 1:12.41 38.01	(5) 1:51.03 38.62	2:29.93 38.90	6.87	
6	1	KLANCAR Neza	SLO	0.82	(8) 36.19	(8) 1:15.63 39.44	(7) 1:55.36 39.73	2:34.65 39.29	11.59	
7	7	BRAATHEN Ariel	NOR	0.67	(6) 34.58	(6) 1:13.65 39.07	(6) 1:54.07 40.42	2:34.71 40.64	11.65	
8	8	PEREIRA Raquel	POR	0.79	(7) 35.20	(7) 1:15.15 39.95	(8) 1:55.51 40.36	2:34.99 39.48	11.93	

LEGEND

ER European recordWJ World Junior record

G Gender WR World record

GR European Games Record

R.T. Reaction time



SWW032101_73A1 1.0

















THU 25 JUN 2015 18:25

Swimming Üzgüçülük

Men's 100m Freestyle

Kişilər 100 metr sərbəst üsul

Final

final yarışı



Results

EVENT NUMBER 13

	Record	Split	Name	NOC Code	Location	Date
WR	46.91	22.17	CIELO Cesar	BRA	Rome (ITA)	30 JUL 2009
ER	47.12	22.22	BERNARD Alain	FRA	Rome (ITA)	30 JUL 2009
WJ	48.25	23.34	PAULO DE SANTANA M	BRA	Nanjing (CHN)	22 AUG 2014
GR	49.46	23.98	SCOTT Duncan	GBR	Baku (AZE)	23 JUN 2015

Final

Rank	Lane	Name	NOC Code	R.T.	50m	Time	Time Behind
1	5	SCOTT Duncan	GBR	0.69	(3) 24.03	49.43 25.40	GR
2	4	MIRESSI Alessandro	ITA	0.76	(7) 24.31	50.03 25.72	0.60
3	6	KOZLOV Vladislav	RUS	0.64	(6) 24.23	50.11 25.88	0.68
4	8	BRIANSKII Aleksei	RUS	0.77	(4) 24.07	50.28 26.21	0.85
5	7	SHEVTSOV Serhii	UKR	0.69	(1) 23.83 G	50.32 26.49	0.89
6	1	KALONTAROV Ziv	ISR	0.63	(2) 23.95	50.33 26.38	0.90
7	3	BORI Alessandro	ITA	0.64	(5) 24.11	50.46 26.35	1.03
8	2	BARNA Andrej	SRB	0.62	(8) 24.35	50.65 26.30	1.22

LEGEND

ER European record WJ

World Junior record

G Gender WR World record GR European Games Record

R.T. Reaction time



SWM011101_73A1 1.0

















THU 25 JUN 2015 18:29

Swimming Üzgüçülük

Women's 100m Butterfly

Qadınlar 100 metr batterflay

Semifinals

yarımfinal yarışları



Results Summary

EVENT NUMBER 24

	Record	Split	Name	NOC Code	Location	Date
WR	55.98	26.39	VOLLMER Dana	USA	London (GBR)	29 JUL 2012
ER	56.06	26.94	SJOESTROEM Sarah	SWE	Rome (ITA)	27 JUL 2009
WJ	56.61	26.81	CHEN Xinyi	CHN	Incheon (KOR)	23 SEP 2014
GR	1:00.36	27.97	EGOROVA Polina	RUS	Baku (AZE)	25 JUN 2015

Semifinals

Rank	Heat	Lane	Name	Date of Birth	NOC Code	R.T.	50m	Time	Time Behind	
1	2	4	EGOROVA Polina	25 FEB 2000	RUS	0.70	27.68 G	59.67		GR
2	2	5	CLYNES Amelia	6 AUG 1999	GBR	0.73	28.77	31.99 1:00.09 31.32	0.42	Q Q
3	1	4	BALBUENA HEREDIA Carmen	1 MAR 1999	ESP	0.65	28.53	1:00.36 31.83	0.69	Q
4	1	3	LEBL llektra Varvara	12 FEB 1999	GRE	0.69	27.96 G	1:00.43 32.47	0.76	Q
5	2	3	CHESNOKOVA Alexandra	4 SEP 1999	RUS	0.70	28.29	1:00.63 32.34	0.96	q
6	1	5	STEPHENS Laura	2 JUN 1999	GBR	0.73	28.44	1:00.77 32.33	1.10	q
7	2	6	ZINNECKER Jana	26 JAN 1999	GER	0.64	28.45	1:01.05 32.60	1.38	q
8	2	7	ROSVALL Hanna	10 FEB 2000	SWE	0.75	28.61	1:01.60 32.99	1.93	q
9	2	2	HECHENBICHLER Caroline	11 AUG 2000	AUT	0.68	28.59	1:01.93 33.34	2.26	
10	2	8	REID Emma	13 APR 1999	IRL	0.66	28.89	1:01.97 33.08	2.30	
11	2	1	CHRAPAVA Edita	3 APR 1999	CZE	0.70	28.62	1:02.22 33.60	2.55	
12	1	6	GERZOVA Dominika	6 JAN 1999	CZE	0.69	28.70	1:02.29 33.59	2.62	
13	1	8	MELENDO ROMERO Andrea	26 JUL 2000	ESP	0.76	29.41	1:02.31 32.90	2.64	
14	1	2	NENONEN Sohvi	19 JUN 1999	FIN	0.69	28.67	1:02.44 33.77	2.77	
15	1	1	KJOENGERSKOV Trine	14 FEB 2000	DEN	0.68	29.32	1:03.08 33.76	3.41	
16	1	7	JENSEN Merete	11 OCT 1999	DEN	0.66	30.30	1:04.16 33.86	4.49	

LEGEND

ER European record
Q Qualified for the next phase

G GenderR.T. Reaction time

GR European Games RecordWJ World Junior record

q Qualified for the next phase

WR World record



















THU 25 JUN 2015 18:45

Swimming

Üzgüçülük

Men's 200m Individual Medley

Kişilər 200 metr Individual Medley



final yarışı



Results

EVENT NUMBER 17

	Record		Splits		Name	NOC Code	Location	Date
WR	1:54.00	24.89	53.48	1:26.51	LOCHTE Ryan	USA	Shanghai (CHN)	28 JUL 2011
ER	1:55.18	24.72	53.78	1:27.40	CSEH Laszlo	HUN	Rome (ITA)	29 JUL 2009
WJ	1:59.19	25.72	57.67	1:31.28	BENTZ Gunnar	USA	Irvine (USA)	10 AUG 2014
GR	2:01.75	26.00	57.87	1:32.82	STEFFAN Sebastian	AUT	Baku (AZE)	24 JUN 2015

Final

Rank	Lane	Name	NOC Code	R.T.	50m	100m	150m	Time	Time Behind
1	4	STEFFAN Sebastian	AUT	0.64	(2) 26.22	(4) 57.44 31.22	(1) 1:32.48 35.04	2:01.39 28.91	GR
2	8	PARKINSON Jarvis	GBR	0.62	(7) 26.54	(8) 58.55 32.01	(3) 1:33.32 34.77	2:01.94 28.62	0.55
3	2	WALTON Martyn	GBR	0.72	(4) 26.23	(2) 56.75 30.52	(5) 1:33.69 36.94	2:02.24 28.55	0.85
4	6	SOS Daniel	HUN	0.72	(8) 26.88	(7) 58.33 31.45	(8) 1:34.19 35.86	2:02.76 28.57	1.37
5	5	GLESSI Lorenzo	ITA	0.76	(2) 26.22	(5) 57.63 31.41	(7) 1:33.80 36.17	2:02.82 29.02	1.43
6	3	BERRY Theo	FRA	0.69	(5) 26.29	(6) 58.02 31.73	(4) 1:33.35 35.33	2:03.00 29.65	1.61
7	1	LOPES Gabriel	POR	0.69	(1) 26.18	(1) 56.51 30.33	(2) 1:32.50 35.99	2:03.03 30.53	1.64
8	7	OSINA Marek	CZE	0.73	(5) 26.29	(3) 57.07 30.78	(6) 1:33.74 36.67	2:04.57 30.83	3.18

LEGEND

ER European record
WR World record

GR European Games Record

R.T. Reaction time

WJ World Junior record



SWM052101_73A1 1.0

















THU 25 JUN 2015 18:59

Swimming

Üzgüçülük

Women's 50m Backstroke

Qadınlar 50 metr arxası üstə üzmə

Final

final yarışı



Results

EVENT NUMBER 20

	Record	Name	NOC Code	Location	Date
WR	27.06	ZHAO Jing	CHN	Rome (ITA)	30 JUL 2009
ER	27.23	SAMULSKI Daniela	GER	Rome (ITA)	30 JUL 2009
WJ	28.14	Target Time			29 AUG 2013
GR	28.63	PILHATSCH Caroline	AUT	Baku (AZE)	25 JUN 2015

Final

Rank	Lane	Name	NOC Code	R.T.	Time	Time Behind
1	4	PILHATSCH Caroline	AUT	0.64	28.60	GR
2	5	MAHIEU Pauline	FRA	0.86	28.70	0.10
3	3	KAMENEVA Mariia	RUS	0.76	28.77	0.17
4	2	WOLTERS Maxine	GER	0.65	29.00	0.40
5	7	JENSEN Julie	DEN	0.61	29.12	0.52
6	6	QUAGLIERI Tania	ITA	0.69	29.16	0.56
7	1	EGOROVA Polina	RUS	0.69	29.41	0.81
8	8	MENOTTI Martina	ITA	0.71	29.49	0.89

LEGEND

ER European record WR World record

GR European Games Record

R.T. Reaction time

WJ World Junior record



SWW040101_73A1 1.0

















THU 25 JUN 2015 19:03

Swimming Üzgüçülük

Men's 50m Breaststroke

Kişilər 50 metr bras

Final final yarışı



Results

EVENT NUMBER 21

	Record	Name	NOC Code	Location	Date
WR	26.62	PEATY Adam	GBR	Berlin (GER)	22 AUG 2014
ER	26.62	PEATY Adam	GBR	Berlin (GER)	22 AUG 2014
WJ	27.74	Target Time			30 AUG 2013
GR	27.75	SIDLAUSKAS Andrius	LTU	Baku (AZE)	25 JUN 2015

Final

Rank	Lane	Name	NOC Code	R.T.	Time	Time Behind
1	4	SIDLAUSKAS Andrius	LTU	0.70	27.81	
2	5	OBROVAC Nikola	CRO	0.63	27.89	0.08
3	3	BJERG Tobias	DEN	0.60	28.04	0.23
4	1	SAKCI Emre	TUR	0.65	28.25	0.44
5	2	GREVE Philip	DEN	0.66	28.27	0.46
6	6	CHUPKOV Anton	RUS	0.66	28.29	0.48
7	7	KOMARS Deniss	LAT	0.68	28.47	0.66
8	8	KURKIN Yevgen	UKR	0.67	28.74	0.93

LEGEND

ER European record WR World record

GR European Games Record

R.T. Reaction time

WJ World Junior record



SWM030101_73A1 1.0

















THU 25 JUN 2015 19:15

Swimming Üzgüçülük

Women's 1500m Freestyle

Qadınlar 1500 metr sərbəst üsul

Final final yarışı




Results Summary

EVENT NUMBER 27

	Record		Spl	its		Name	NOC Code	Location	Date
WR	15:28.36	59.34	2:01.85	4:06.57	8:16.90	LEDECKY Kathleen	USA	Gold Coast (AUS)	24 AUG 2014
ER	15:38.88	59.15	2:00.71	4:05.26	8:17.16	FRIIS Lotte	DEN	Barcelona (ESP)	30 JUL 2013
WJ	15:28.36	59.34	2:01.85	4:06.57	8:16.90	LEDECKY Kathleen	USA	Gold Coast (AUS)	24 AUG 2014
GR	17:22.63	1:06.05	2:15.98	4:36.12	9:15.57	ADAMCZYK J W	POL	Baku (AZE)	25 JUN 2015

Rank He	at	Lane Nan	пе		Date of Birth	NOC Code	R.T.	Time	Time Behind
1	2	1 SCH	IIAZZANO Sveva		8 OCT 1999	ITA	0.80	16:40.17	GR
50m 30.9	3	100m 1:04.1	4 150m 1:37.30	200m 2:10.85	250m 2:44.15	300m 3:17.78	350m 3:51.07	400m 4:24.71	
		33.2		33.55	33.30	33.63	33.29	33.64	
450m 4:57.9		500m 5:31.7		600m 6:38.84	650m 7:12.11	700m 7:45.78	750m 8:19.16	800m 8:52.79	
33.2		33.7		33.64	33.27	33.67	33.38	33.63	
850m 9:26.1		900m 9:59.7		1000m 11:06.80	1050m 11:40.31	1100m 12:14.08	1150m 12:47.64	1200m 13:21.16	
33.3		33.64 1300m 14:28.1		33.57	33.51	33.77	33.56	33.52	
1250m 13:54.4		1300m 14:28.1 33.6		1400m 15:35.17	1450m 16:08.51	24.66			
33.3				33.61	33.34	31.66			
2	_		IASZ Janka		29 FEB 2000		0.78	16:40.39	0.22
50m 29.5	1	100m 1:01.8		200m 2:08.19	250m 2:41.61	300m 3:15.17	350m 3:48.53	400m 4:21.64	
	_	32.3		33.26	33.42		33.36	33.11	
450m 4:55.0		500m 5:28.7		600m 6:35.98	650m 7:10.11		750m 8:17.39	800m 8:51.14	
33.4		33.6		33.64	34.13	33.69	33.59	33.75	
850m 9:25.0 33.9		900m 9:58.93 33.8		1000m 11:06.74 33.98	1050m 11:40.60 33.86	1100m 12:14.18 33.58	1150m 12:48.00 33.82	1200m 13:21.66 33.66	
1250m 13:55.2		1300m 14:28.9		1400m 15:36.52	1450m 16:09.49	33.36	33.02	33.00	
33.5		33.7		33.79	32.97	30.90			
							0.74	40.40.40	F 00
3	_		STRO ATALAYA N		6 FEB 1999	ESP	0.74	16:46.16	5.99
50m 30.1	0	100m 1:02.3		200m 2:08.40	250m 2:41.71	300m 3:14.79	350m 3:48.40	400m 4:21.72	
450 4-55-4	_	32.2		32.78	33.31	33.08	33.61	33.32	
450m 4:55.4 33.7		500m 5:28.9°		600m 6:36.40 33.52	650m 7:10.33 33.93	700m 7:43.78 33.45	750m 8:17.47 33.69	800m 8:51.11 33.64	
850m 9:24.9		900m 9:58.9		1000m 11:06.50	1050m 11:40.19	1100m 12:14.15	1150m 12:48.09	1200m 13:21.89	
33.8		33.9		33.91	33.69	33.96	33.94	33.80	
1250m 13:55.7		1300m 14:29.9		1400m 15:38.52	1450m 16:12.74	00.00	00.01	00.00	
33.8		34.1		34.19	34.22	33.42			
4	2		CH Josephine		3 DEC 1999	GER	0.79	16:54.06	13.89
50m 29.3		100m 1:01.5		200m 2:08.20	250m 2:41.72		350m 3:49.00	400m 4:22.66	13.09
50111 29.5	13	32.1		33.45	33.52		33.57	33.66	
450m 4:56.2	q	500m 5:30.1		600m 6:37.79	650m 7:11.48		750m 8:19.13	800m 8:53.26	
33.6		33.9		33.82	33.69	33.80	33.85	34.13	
850m 9:27.1		900m 10:01.3		1000m 11:09.99	1050m 11:44.11		1150m 12:53.06	1200m 13:27.70	
33.8		34.2		34.46	34.12		34.35	34.64	
1250m 14:02.2	0	1300m 14:37.1	8 1350m 15:11.70	1400m 15:46.34	1450m 16:20.51				
34.5	0	34.9	8 34.52	34.64	34.17	33.55			
5	2	3 PIE (CHOTA Paulina B	arbara	14 MAY 1999	POL	0.89	17:00.47	20.30
50m 30.6		100m 1:03.5		200m 2:09.75	250m 2:42.83	300m 3:16.45	350m 3:49.76	400m 4:23.54	_0.00
	-	32.8		32.99	33.08		33.31	33.78	
450m 4:57.0	6	500m 5:31.0		600m 6:38.97	650m 7:12.87	700m 7:46.97	750m 8:20.97	800m 8:55.44	
33.5	2	33.9	4 33.68	34.29	33.90	34.10	34.00	34.47	
850m 9:29.8	3	900m 10:04.0	8 950m 10:38.40	1000m 11:13.03	1050m 11:47.29	1100m 12:21.78	1150m 12:56.16	1200m 13:30.93	
34.3		34.2		34.63	34.26		34.38	34.77	
1250m 14:05.4		1300m 14:40.6		1400m 15:51.04	1450m 16:26.02				
34.5	1	35.2	1 34.77	35.62	34.98	34.45			
6	2	2 RUI	Z BRAVO Paula		16 FEB 1999	ESP	0.78	17:07.00	26.83
50m 29.8	3	100m 1:02.3		200m 2:08.27	250m 2:41.72	300m 3:14.68	350m 3:48.39	400m 4:21.73	
		32.5		32.80	33.45		33.71	33.34	
450m 4:55.9	0	500m 5:29.8	2 550m 6:04.64	600m 6:39.12	650m 7:14.30	700m 7:49.26	750m 8:24.25	800m 8:59.12	
34.1		33.9		34.48	35.18	34.96	34.99	34.87	
850m 9:34.2		900m 10:09.3		1000m 11:19.79	1050m 11:55.07	1100m 12:30.17	1150m 13:05.48	1200m 13:40.53	
35.1		35.1		35.04	35.28	35.10	35.31	35.05	
1250m 14:15.4		1300m 14:50.3		1400m 15:59.60	1450m 16:34.48				
34.8	7	34.9	4 35.15	34.11	34.88	32.52			





SWW015100_74A 1.0

















THU 25 JUN 2015 19:15 **Swimming** Üzgüçülük

Women's 1500m Freestyle

Qadınlar 1500 metr sərbəst üsul

Final final yarışı



Results Summary

EVENT NUMBER 27

				Data at Bird	NOC			Time	
Rank Heat	Lane Name			Date of Birth	Code	R.T.	Time	Behind	
7 2	7 PETRO	VA Mariana		15 APR 2000	RUS	0.70	17:07.52	27.35	
50m 30.76	100m 1:03.71	150m 1:37.43	200m 2:11.50	250m 2:45.79	300m 3:20.14	350m 3:54.46	400m 4:29.00		
	32.95	33.72	34.07	34.29	34.35	34.32	34.54		
450m 5:03.40	500m 5:38.28	550m 6:12.77	600m 6:47.71	650m 7:22.14	700m 7:57.26	750m 8:31.90	800m 9:06.94		
34.40	34.88	34.49	34.94	34.43	35.12	34.64	35.04		
850m 9:40.98	900m 10:15.55	950m 10:49.97	1000m 11:25.06	1050m 11:59.84	1100m 12:34.84	1150m 13:09.18	1200m 13:43.55		
34.04	34.57	34.42	35.09	34.78	35.00	34.34	34.37		
1250m 14:17.52	1300m 14:52.09	1350m 15:26.16	1400m 16:00.36	1450m 16:34.78					
33.97	34.57	34.07	34.20	34.42	32.74				
8 2	8 BOY L e	ea		24 JAN 2000	GER	0.79	17:08.30	28.13	
50m 30.11	100m 1:02.75	150m 1:35.78	200m 2:09.45	250m 2:42.86	300m 3:16.46	350m 3:49.90	400m 4:23.79		
	32.64	33.03	33.67	33.41	33.60	33.44	33.89		
450m 4:57.37	500m 5:31.54	550m 6:05.29	600m 6:39.55	650m 7:13.29	700m 7:47.47	750m 8:21.82	800m 8:56.72		
33.58	34.17	33.75	34.26	33.74	34.18	34.35	34.90		
850m 9:31.27	900m 10:06.45	950m 10:41.41	1000m 11:17.10	1050m 11:52.29	1100m 12:28.39	1150m 13:03.62	1200m 13:39.22		
34.55	35.18	34.96	35.69	35.19	36.10	35.23	35.60		
1250m 14:14.69	1300m 14:49.82	1350m 15:24.53	1400m 15:59.37	1450m 16:34.65	20.05				
35.47	35.13	34.71	34.84	35.28	33.65				
9 1	5 ADAM (CZYK Julia Wer	onika	8 FEB 1999	POL	0.77	17:22.63	42.46	ЗR
50m 31.63	100m 1:06.05	150m 1:41.04	200m 2:15.98	250m 2:50.82	300m 3:26.06	350m 4:00.98	400m 4:36.12		
	34.42	34.99	34.94	34.84	35.24	34.92	35.14		
450m 5:10.83	500m 5:45.87	550m 6:20.55	600m 6:55.50	650m 7:30.51	700m 8:05.61	750m 8:40.64	800m 9:15.57		
34.71	35.04	34.68	34.95	35.01	35.10	35.03	34.93		
850m 9:50.58	900m 10:25.81	950m 11:00.79	1000m 11:35.78	1050m 12:10.86	1100m 12:45.36	1150m 13:19.96	1200m 13:54.80		
35.01	35.23	34.98	34.99	35.08	34.50	34.60	34.84		
1250m 14:29.72	1300m 15:04.90	1350m 15:39.70	1400m 16:14.64	1450m 16:49.44	00.40				
34.92	35.18	34.80	34.94	34.80	33.19				
10 1	3 UDUC 1	Maja		2 NOV 1999	SLO	0.94	17:31.28	51.11	
50m 31.59	100m 1:05.39	150m 1:39.85	200m 2:14.42	250m 2:48.95	300m 3:23.84	350m 3:58.75	400m 4:33.77		
	33.80	34.46	34.57	34.53	34.89	34.91	35.02		
450m 5:08.75	500m 5:43.99	550m 6:19.14	600m 6:54.14	650m 7:29.53	700m 8:04.95	750m 8:40.39	800m 9:15.94		
34.98	35.24	35.15	35.00	35.39	35.42	35.44	35.55		
850m 9:51.74	900m 10:27.19	950m 11:02.81	1000m 11:38.56	1050m 12:14.26	1100m 12:49.91	1150m 13:25.61	1200m 14:00.98		
35.80	35.45	35.62	35.75	35.70	35.65	35.70	35.37		
1250m 14:36.45	1300m 15:11.63	1350m 15:47.26	1400m 16:22.30	1450m 16:57.47	00.04				
35.47	35.18	35.63	35.04	35.17	33.81				
11 1	4 KRISTA	AN Gaja		26 AUG 1999	SLO	0.81	17:36.04	55.87	
50m 31.18	100m 1:04.31	150m 1:37.81	200m 2:11.80	250m 2:45.97	300m 3:20.61	350m 3:55.30	400m 4:30.15		
	33.13	33.50	33.99	34.17	34.64	34.69	34.85		
450m 5:05.12	500m 5:40.24	550m 6:15.25	600m 6:50.68	650m 7:25.84	700m 8:01.33	750m 8:36.76	800m 9:12.24		
34.97	35.12	35.01	35.43	35.16	35.49	35.43	35.48		
850m 9:47.77	900m 10:23.45	950m 10:59.23	1000m 11:35.15	1050m 12:10.89	1100m 12:46.82	1150m 13:22.82	1200m 13:58.95		
35.53	35.68	35.78	35.92	35.74	35.93	36.00	36.13		
1250m 14:35.29 36.34	1300m 15:11.86 36.57	1350m 15:48.68 36.82	1400m 16:24.92 36.24	1450m 17:01.11 36.19	34.93				
							4= 00 05	50.00	
12 1		INSDOTTIR Ey		12 OCT 2000	ISL	0.81	17:36.25	56.08	
50m 31.16	100m 1:04.98	150m 1:39.60	200m 2:15.15	250m 2:50.20	300m 3:25.85	350m 4:00.90	400m 4:36.27		
450 5	33.82	34.62	35.55	35.05	35.65	35.05	35.37		
450m 5:11.38	500m 5:46.77	550m 6:22.01	600m 6:57.77	650m 7:33.45	700m 8:09.30	750m 8:44.98	800m 9:20.85		
35.11	35.39	35.24	35.76	35.68	35.85	35.68	35.87		
850m 9:55.89	900m 10:31.02	950m 11:06.16	1000m 11:41.42	1050m 12:16.89	1100m 12:52.22	1150m 13:28.34	1200m 14:04.05		
35.04 1250m 14:39.67	35.13 1300m 15:15.29	35.14 1350m 15:51.07	35.26 1400m 16:26.66	35.47 1450m 17:01.65	35.33	36.12	35.71		
35.62	35.62	35.78	35.59	34.99	34.60				
			55.59			0.71	47:40.45	F0 00	
	2 BENNE			23 JUN 1999	SUI	0.71	17:40.15	59.98	
13 1		150m 1:40.54	200m 2:15.47	250m 2:50.30	300m 3:25.23	350m 4:00.01	400m 4:35.11		
	100m 1:05.94				34.93	34.78	35.10		
13 1 50m 31.43	34.51	34.60	34.93	34.83					
13 1 50m 31.43 450m 5:10.46	34.51 500m 5:45.45	34.60 550m 6:20.79	600m 6:56.31	650m 7:31.85	700m 8:07.30	750m 8:42.68	800m 9:18.36		
13 1 50m 31.43 450m 5:10.46 35.35	34.51 500m 5:45.45 34.99	34.60 550m 6:20.79 35.34	600m 6:56.31 35.52	650m 7:31.85 35.54	700m 8:07.30 35.45	750m 8:42.68 35.38	800m 9:18.36 35.68		
13 1 50m 31.43 450m 5:10.46 35.35 850m 9:53.78	34.51 500m 5:45.45 34.99 900m 10:29.49	34.60 550m 6:20.79 35.34 950m 11:05.41	600m 6:56.31 35.52 1000m 11:41.04	650m 7:31.85 35.54 1050m 12:17.22	700m 8:07.30 35.45 1100m 12:52.90	750m 8:42.68 35.38 1150m 13:28.37	800m 9:18.36 35.68 1200m 14:04.32		
13 1 50m 31.43 450m 5:10.46 35.35	34.51 500m 5:45.45 34.99	34.60 550m 6:20.79 35.34	600m 6:56.31 35.52	650m 7:31.85 35.54	700m 8:07.30 35.45	750m 8:42.68 35.38	800m 9:18.36 35.68		





SWW015100_74A 1.0

















THU 25 JUN 2015 19:15

Swimming Üzgüçülük

Women's 1500m Freestyle

Qadınlar 1500 metr sərbəst üsul

Final final yarışı



Results Summary

EVENT NUMBER 27

Rank Heat	Lane Name			Date of Birth	NOC Code	R.T.	Time	Time Behind
14 1	0 GATAV	/ECKAITE Greta		18 NOV 2000	LTU	0.84	17:42.21	1:02.04
50m 31.97	100m 1:06.49	150m 1:41.84	200m 2:17.38	250m 2:53.15	300m 3:28.64	350m 4:04.65	400m 4:39.95	
	34.52	35.35	35.54	35.77	35.49	36.01	35.30	
450m 5:15.91	500m 5:51.49	550m 6:27.35	600m 7:02.81	650m 7:38.72	700m 8:14.36	750m 8:50.24	800m 9:25.84	
35.96	35.58	35.86	35.46	35.91	35.64	35.88	35.60	
850m 10:01.66	900m 10:37.27	950m 11:12.87	1000m 11:48.45	1050m 12:24.29	1100m 12:59.79	1150m 13:35.47	1200m 14:10.88	
35.82	35.61	35.60	35.58	35.84	35.50	35.68	35.41	
1250m 14:46.33 35.45	1300m 15:21.99 35.66	1350m 15:57.48 35.49	1400m 16:32.83 35.35	1450m 17:08.12 35.29	34.09			
15 1	9 INGTH	ORSDOTTIR Har	ра	20 MAR 2000	ISL	0.78	17:43.52	1:03.35
50m 31.29	100m 1:04.97	150m 1:38.93	200m 2:13.42	250m 2:47.91	300m 3:22.84	350m 3:57.93	400m 4:33.45	
	33.68	33.96	34.49	34.49	34.93	35.09	35.52	
450m 5:08.69	500m 5:44.14	550m 6:19.43	600m 6:54.83	650m 7:30.32		750m 8:41.61	800m 9:17.75	
35.24	35.45	35.29	35.40	35.49	35.64	35.65	36.14	
850m 9:53.70	900m 10:30.12	950m 11:06.12	1000m 11:42.27	1050m 12:18.25	1100m 12:54.64	1150m 13:31.64	1200m 14:08.87	
35.95	36.42	36.00	36.15	35.98	36.39	37.00	37.23	
1250m 14:44.99	1300m 15:21.87	1350m 15:58.38	1400m 16:34.90	1450m 17:10.51				
36.12	36.88		36.52	35.61	33.01			
16 1	1 COLTI	DUMITRESCU E	milia	26 SEP 1999	ROU	0.89	17:48.66	1:08.49
50m 32.11	100m 1:06.74	150m 1:41.95	200m 2:17.57	250m 2:53.44	300m 3:29.09	350m 4:04.95	400m 4:40.78	
	34.63	35.21	35.62	35.87	35.65	35.86	35.83	
450m 5:16.42	500m 5:52.36	550m 6:28.27	600m 7:04.44	650m 7:40.06	700m 8:16.06	750m 8:51.57	800m 9:27.43	
35.64	35.94	35.91	36.17	35.62	36.00	35.51	35.86	
850m 10:03.10	900m 10:38.99	950m 11:14.59	1000m 11:50.57	1050m 12:26.58	1100m 13:02.63	1150m 13:38.79	1200m 14:14.92	
35.67	35.89	35.60	35.98	36.01	36.05	36.16	36.13	
1250m 14:50.67 35.75	1300m 15:26.88 36.21	1350m 16:02.88 36.00	1400m 16:39.16 36.28	1450m 17:14.38 35.22	34.28			
						2.24	47 40 50	4 00 00
17 1		_EY Katie				0.94	17:49.56	1:09.39
50m 32.15	100m 1:07.96	150m 1:44.51	200m 2:20.90	250m 2:56.71	300m 3:32.55	350m 4:08.36	400m 4:44.41	
450m 5:20.17	35.81 500m 5:56.05	36.55 550m 6:31.93	36.39 600m 7:07.84	35.81 650m 7:43.72	35.84 700m 8:19.20	35.81 750m 8:55.15	36.05 800m 9:31.23	
35.76	35.88	35.88	35.91	35.88	35.48	35.95	36.08	
850m 10:07.19	900m 10:42.92	950m 11:18.35	1000m 11:53.93	1050m 12:29.70	1100m 13:05.99	1150m 13:41.83	1200m 14:17.85	
35.96	35.73	35.43	35.58	35.77	36.29	35.84	36.02	
1250m 14:53.69	1300m 15:30.11	1350m 16:05.78	1400m 16:41.68	1450m 17:16.57	00.20	00.04	00.02	
35.84	36.42	35.67	35.90	34.89	32.99			
18 1	7 IIIIMA	AN Essi-maria		30 MAY 2000	FIN	0.76	17:49.58	1:09.41
50m 32.83	100m 1:08.21	150m 1:44.23	200m 2:20.32	250m 2:56.21	300m 3:32.05	350m 4:08.17	400m 4:44.10	1.00.71
30111 32.03	35.38	36.02	36.09	35.89	35.84	36.12	35.93	
450m 5:20.03	500m 5:55.77	550m 6:31.51	600m 7:07.27	650m 7:43.30	700m 8:19.18	750m 8:55.05	800m 9:30.94	
35.93	35.74	35.74	35.76	36.03	35.88	35.87	35.89	
850m 10:06.69	900m 10:42.55	950m 11:18.36	1000m 11:53.98	1050m 12:29.69	1100m 13:05.63	1150m 13:41.62	1200m 14:17.70	
35.75	35.86	35.81	35.62	35.71	35.94	35.99	36.08	
1250m 14:53.53	1300m 15:29.53	1350m 16:05.34	1400m 16:41.29	1450m 17:16.19				
	36.00	35.81	35.95	34.90	33.39			

LEGEND

ER European record WR World record

GR European Games Record

R.T. Reaction time

WJ World Junior record



SWW015100_74A 1.0

















THU 25 JUN 2015 19:54

Swimming

Üzgüçülük

Men's 4 x 200m Freestyle Relay

Kişilərin 4 x 200m sərbəst üsulla estafet yarışı

Final

final yarışı



Results

EVENT NUMBER 25

	Record		Splits		NOC (Relay)	Location	Date
WR	6:58.55	1:44.49	3:28.62	5:14.09	USA - United States	Rome (ITA)	31 JUL 2009
ER	6:59.15	1:45.10	3:30.52	5:15.00	RUS - Russian Federation	Rome (ITA)	31 JUL 2009
WJ	7:15.36				Target Time		31 MAR 2014
GR	7:25.47	1:53.26	3:43.90	5:32.77	RUS - Russian Federation	Baku (AZE)	25 JUN 2015

Final

ank	Lane	NOC / Name	R.T.	50m	100m	150m	200m	Time	Time Behind
1	4	RUS - Russian Federation			-		-	7:16.08	GF
		PROKOFEV Aleksandr	0.69	26.36	54.30	1:22.41	1:50.29	(3) 1:50.29	
		SNEGIREV Nikolay	0.34	25.03	53.17	1:21.05	1:48.89	(1) 3:39.18	
		MAKSUMOV Ernest	0.40	25.21	52.68	1:21.02	1:48.96	(1) 5:28.14	
		STEPANOV Elisei	0.33	24.29	51.17	1:18.94	1:47.94	(1) 7:16.08	
2	5	GBR - Great Britain						7:19.36	3.28
		SCOTT Duncan	0.73	25.90	54.03	1:22.52	1:49.89	(2) 1:49.89	
		WALTON Martyn	0.45	25.30	53.57	1:21.74	1:50.42	(2) 3:40.31	
		CHISHOLM Kyle	0.22	25.63	53.61	1:21.94	1:50.02	(2) 5:30.33	
		KURLE Cameron	0.22	24.88	52.14	1:20.34	1:49.03	(2) 7:19.36	
3	1	GER - Germany						7:20.77	4.69
		HENTSCHEL Paul	0.77	25.92	53.68	1:22.04	1:49.78 G	(1) 1:49.78	
		MUEHLLEITNER Henning	0.29	24.82	52.93	1:21.81	1:50.77	(3) 3:40.55	
		WALTER Konstantin	0.30	24.81	52.94	1:22.04	1:50.39	(3) 5:30.94	
		BRANDT Moritz	0.43	25.52	53.63	1:22.01	1:49.83	(3) 7:20.77	
4	3	ESP - Spain						7:23.06	6.98
		PUJOL BELMONTE Guillem	0.70	25.85	54.18	1:23.13	1:51.60	(7) 1:51.60	
		VIVAS EGEA Marc	0.20	25.80	53.66	1:21.74	1:49.55	(4) 3:41.15	
		CASANOVAS SKOUBO Joan	0.13	24.89	52.90	1:21.80	1:50.65	(4) 5:31.80	
		RODRIGUEZ MESA Marcos	0.31	25.97	54.32	1:23.09	1:51.26	(4) 7:23.06	
5	2	ITA - Italy						7:25.34	9.26
		MEGLI Filippo	0.67	25.72	53.60	1:22.29	1:51.14	(4) 1:51.14	
		PROIETTI COLONNA Alessio	0.23	25.33	52.86	1:21.64	1:51.92	(6) 3:43.06	
		CINQUINO Matteo	0.48	25.44	53.01	1:21.38	1:50.46	(5) 5:33.52	
		MIRESSI Alessandro	0.23	24.72	53.15	1:22.31	1:51.82	(5) 7:25.34	
6	7	BEL - Belgium						7:26.95	10.87
		THIJS Thomas	0.69	25.85	53.77	1:22.36	1:51.57	(6) 1:51.57	
		BORISAVLJEVIC Valentin	0.44	26.20	54.10	1:22.79	1:51.39	(5) 3:42.96	
		BORISAVLJEVIC Alexis	0.30	25.95	54.07	1:23.01	1:51.84	(6) 5:34.80	
		TRAP Alexander	0.26	25.97	54.35	1:23.25	1:52.15	(6) 7:26.95	
7	6	SWE - Sweden						7:28.12	12.04
		GRIMBERG Filip	0.75	26.47	55.27	1:23.76	1:52.13	(8) 1:52.13	
		DAHLMAN Gustaf	0.07	25.63	54.22	1:23.77	1:53.66	(8) 3:45.79	
		FORNDAL Daniel	0.10	25.15	52.94	1:21.91	1:51.44	(7) 5:37.23	
		JOHANSSON Victor	0.19	25.51	53.93	1:22.53	1:50.89	(7) 7:28.12	
8	8	TUR - Turkey						7:31.55	15.47
		GEZMIS Erge	0.74	26.42	54.66	1:23.04	1:51.42	(5) 1:51.42	
		OZCAN Kaan	0.31	26.35	55.01	1:23.72	1:51.78	(7) 3:43.20	
		ALKAN Samet	0.37	27.04	56.80	1:25.55	1:54.18	(8) 5:37.38	
		HAKAN Batuhan	0.54	26.29	55.27	1:24.93	1:54.17	(8) 7:31.55	

LEGEND

ER European record G Gender WJ

WR World record World Junior record

GR European Games Record

R.T. Reaction time

SWM412101_73B1 1.0

















THU 25 JUN 2015 20:05

Swimming

Üzgüçülük

Women's 4x100m Medley Relay

Qadınların 4 x 100m hibrid üsulu ilə estafet yarışı

Final

final yarışı



Results

EVENT NUMBER 26

	Record		Splits		NOC (Relay)	Location	Date
WR	3:52.05	58.50	2:03.32	2:58.80	USA - United States	London (GBR)	4 AUG 2012
ER	3:55.62	1:00.37	2:06.44	3:02.59	DEN - Denmark	Berlin (GER)	24 AUG 2014
WJ	4:03.44	1:01.52	2:09.55	3:08.68	USA - United States	Kihei, Maui (USA)	30 AUG 2014
GR	4:09.96	1:02.01	2:11.45	3:12.67	RUS - Russian Federation	Baku (AZE)	25 JUN 2015

Rank	Lane	NOC / Name	R.T.	50m	100m	Time	Time Behind
1	4	RUS - Russian Federation		-	-	4:03.22	GR,W
		KAMENEVA Mariia	0.63	30.11	1:01.39 G	(1) 1:01.39	
		ASTASHKINA Maria	0.47	31.79	1:07.61	(1) 2:09.00	
		EGOROVA Polina	0.56	27.77	59.64	(1) 3:08.64	
		OPENYSHEVA Arina	0.39	26.63	54.58	(1) 4:03.22	
2	6	NED - Netherlands				4:07.99	4.77
		TJONK Iris	0.70	30.73	1:02.82	(3) 1:02.82	
		SCHOUTEN Tes	0.13	32.08	1:10.79	(4) 2:13.61	
		WIJKHUIJS Josien	0.23	28.22	1:01.35	(4) 3:14.96	
		STEENBERGEN Marrit	0.19	25.24	53.03	(2) 4:07.99	
3	5	GBR - Great Britain				4:09.10	5.88
		SHERWIN Rebecca	0.66	30.86	1:03.84	(4) 1:03.84	
		BLACK Layla	0.18	32.67	1:09.26	(3) 2:13.10	
		CLYNES Amelia	0.42	28.37	1:00.11	(2) 3:13.21	
		COATES Georgia	0.38	27.10	55.89	(3) 4:09.10	
4	3	GER - Germany				4:09.39	6.17
		WOLTERS Maxine	0.69	30.31	1:01.70	(2) 1:01.70	
		KELSCH Laura	0.44	32.51	1:11.07	(2) 2:12.77	
		ZINNECKER Jana	0.13	28.00	1:01.19	(3) 3:13.96	
		GOTTWALD Katrin	0.43	26.86	55.43	(4) 4:09.39	
5	7	ITA - Italy				4:16.28	13.06
		MENOTTI Martina	0.63	31.74	1:05.67	(7) 1:05.67	
		VERONA Giulia	0.30	32.67	1:09.35	(5) 2:15.02	
		QUAGLIERI Tania	0.39	29.18	1:03.23	(5) 3:18.25	
		TINELLI Camilla	0.37	27.63	58.03	(5) 4:16.28	
6	8	IRL - Ireland				4:16.81	13.59
		HILL Danielle	0.67	31.10	1:04.92	(6) 1:04.92	
		McSHARRY Mona	0.03	33.16	1:11.35	(7) 2:16.27	
		REID Emma	0.24	28.51	1:02.79	(7) 3:19.06	
		BETHEL Rachel	0.51	27.98	57.75	(6) 4:16.81	
7	1	SLO - Slovenia				4:16.89	13.67
		SCHOLLMAYER Ava	0.70	31.72	1:04.89	(5) 1:04.89	
		VOVK Tara	0.50	33.80	1:12.05	(8) 2:16.94	
		NAGLIC Diana	0.62	29.15	1:02.03	(6) 3:18.97	
		KLANCAR Neza	0.56	28.01	57.92	(7) 4:16.89	
8	2	TUR - Turkey				4:17.29	14.07
		ELIGUL Sezin	0.61	31.57	1:06.39	(8) 1:06.39	
		SAMANCI Beste	0.19	32.44	1:09.73	(6) 2:16.12	
		OZKAN Deniz	0.49	28.66	1:03.24	(8) 3:19.36	
		ODABASI Zeynep	0.20	27.80	57.93	(8) 4:17.29	

ER European record WJ

World Junior record

G Gender WR World record GR European Games Record

R.T. Reaction time

















FRI 26 JUN 2015 09:30

Swimming Üzgüçülük

Women's 50m Freestyle

Qadınlar 50 metr sərbəst üsul

Heats

seçmə yarışlar



Results Summary

EVENT NUMBER 28

	Record	Name	NOC Code	Location	Date
WR	23.73	STEFFEN Britta	GER	Rome (ITA)	2 AUG 2009
ER	23.73	STEFFEN Britta	GER	Rome (ITA)	2 AUG 2009
WJ	24.87	CHEN Xinyi	CHN	Incheon (KOR)	26 SEP 2014
GR	25.95	STEENBERGEN Marrit	NED	Baku (AZE)	23 JUN 2015

Heats

Donle	Ucat	Lana	Nama	D.(. (D) (NOC	рт	Tires	Time	
Rank	Heat	Lane	Name	Date of Birth	Code	R.T.	Time	Behind	
1	6	5	JENSEN Julie	3 JAN 2000	DEN	0.74	25.55		qGR
2	6	4	KAMENEVA Mariia	27 MAY 1999	RUS	0.65	25.64	0.09	q
3	5	4	STEENBERGEN Marrit	11 JAN 2000	NED	0.86	25.86	0.31	
4	4	4	BUINAIA Vasilissa	27 APR 2000	RUS	0.69	26.03	0.48	q
5	6	3	KANERVO Reetta	22 DEC 1999	FIN	0.71	26.22	0.67	q
6	5	1	JARUSEVICIUTE Diana	27 APR 1999	LTU	0.69	26.40	0.85	q
7	5	5	FRYCKOWSKA Natalia	12 FEB 1999	POL	0.69	26.42	0.87	•
8	5	7	ZINNECKER Jana	26 JAN 1999	GER	0.61	26.47	0.92	
9	6	7	LOEVBERG Marte	30 APR 1999	NOR	0.66	26.52	0.97	
10	2	1	ERTAN Almina	13 MAR 1999	TUR	0.64	26.60	1.05	•
10	6	6	SEEMANOVA Barbora	1 APR 2000	CZE	0.65	26.60	1.05	q
12	5	8	KOIVU Sini	29 JUL 1999	FIN	0.70	26.64	1.09	q
13	4	5	JANSSEN Frederique	21 DEC 1999	NED	0.80	26.67	1.12	q
14	5	6	TESCH Josephine	3 DEC 1999	GER	0.74	26.72	1.17	
15	4	3	NIEWIADOMSKA A M	28 DEC 1999	POL	0.73	26.73	1.18	q
15	6	8	PETKOVA Diana	10 JUN 2000	BUL	0.75	26.73	1.18	q
17	4	8	CANO MINARRO Marta	20 JAN 2000	ESP	0.65	26.76	1.21	
17	6	2	BOON Jasmijn	27 MAY 2000	NED	0.73	26.76	1.21	
19	3	0	MORT Roosa	27 MAR 1999	FIN	0.65	26.77	1.22	
20	5	2	DEAKIN Darcy	2 JAN 1999	GBR	0.78	26.78	1.23	
21	5	3	GOTTWALD Katrin	23 JAN 1999	GER	0.73	26.85	1.30	
22	4	6	CHERNIATINA Olesia	9 DEC 1999	RUS	0.75	26.88	1.33	
23	5	9	van LOOCK Hana	25 APR 1999	GER	0.75	26.90	1.35	
23	6	1	GANTRIIS Emily	29 MAY 1999	DEN	0.67	26.90	1.35	
25	6	9	FEATHERSTONE Hannah	3 FEB 1999	GBR	0.71	26.93	1.38	
26	3	5	SCHRAVESANDE Pien	4 JUN 1999	NED	0.69	27.04	1.49	
27	5	0	ROTT Cornelia	4 AUG 1999	AUT	0.66	27.10	1.55	
28	4	2	HECHENBICHLER Caroline	11 AUG 2000	AUT	0.70	27.16	1.61	
29	4	0	KOCIJAN Neza	26 MAR 1999	SLO	0.75	27.17	1.62	
30	3	8	ELIGUL Sezin	29 MAY 1999	TUR	0.58	27.21	1.66	
31	4	7	ALNEK Kertu Ly	14 SEP 1999	EST	0.67	27.24	1.69	
32	4	1	HILL Danielle	27 SEP 1999	IRL	0.69	27.25	1.70	
33	3	4	GERZOVA Dominika	6 JAN 1999	CZE	0.69	27.26	1.71	
33	6	0	SIMOVICOVA Lucia	15 OCT 1999	SVK	0.69	27.26	1.71	
35	4	9	BRUNEAU Julia	25 NOV 1999	FIN	0.69	27.27	1.72	
36	3	1	BOLLADOTTIR Bryndis	7 FEB 1999	ISL	0.70	27.39	1.84	
37		2	FELICI Beatrice	4 APR 2000	SMR	0.59	27.40	1.85	
38 38	1 2	5 5	CROMPTON Madeleine	1 APR 2000	GBR	0.70	27.41	1.86	
	2	5 4	PLEIKYTE Greta	19 JUN 1999	LTU	0.75	27.41	1.86	
40	2	-	LEITNER Zsofia	25 OCT 2000	HUN IRL	0.71	27.51	1.96	
40		6	BETHEL Rachel	29 MAR 2000		0.76	27.51	1.96	
40	3	6	ANTONIOU Kalia	6 APR 2000	CYP	0.78	27.51	1.96	
43	2	7	TERZIC Jovana	15 MAY 1999	MNE	0.78	27.57	2.02	
43	2	9	PETO Rebecca	30 SEP 1999	SUI	0.73	27.57	2.02	





SWW010900_74A 1.0

















FRI 26 JUN 2015 09:30

Swimming Üzgüçülük

Women's 50m Freestyle Qadınlar 50 metr sərbəst üsul

Heats

seçmə yarışlar



Results Summary

EVENT NUMBER 28

Heats

Rank	Heat	Lane	Name	Date of Birth	NOC Code	R.T.	Time	Time Behind
45	1	2	McSHARRY Mona	21 AUG 2000	IRL	0.72	27.59	2.04
46	3	3	ROGOWSKA Katarzyna	14 MAY 2000	POL	0.69	27.67	2.12
47	2	0	HAYES Iseult	2 JUN 1999	IRL	0.69	27.69	2.14
48	1	4	COSMINA Ana	6 JUN 2000	MDA	0.72	27.80	2.25
49	1	7	MEDOSEVIC Lamija	14 OCT 2000	BIH	0.74	27.84	2.29
50	3	7	HOLM Josephine	17 FEB 1999	DEN	0.73	27.94	2.39
51	2	3	PREISIG Zoe	14 APR 1999	SUI	0.68	27.97	2.42
52	2	2	KLONOWSKA Julia Alicja	11 DEC 2000	POL	0.78	28.09	2.54
53	1	6	EIDESGAARD Liv	10 JUN 1999	LEN	0.71	28.12	2.57
53	3	9	AKHAPKINA Safiya	28 OCT 1999	BLR	0.77	28.12	2.57
55	1	3	DAMJANOVSKA Ana Maria	20 AUG 1999	MKD	0.72	28.57	3.02
56	2	8	MANCHENKOVA Anna	19 MAY 1999	AZE	0.74	29.07	3.52
57	1	1	PRUTHI Flaka	30 JUN 1999	KOS	0.73	29.99	4.44
58	1	8	ZHDRELLA Melisa	10 MAY 2000	KOS	0.66	30.38	4.83

LEGEND

ER European record WJ

World Junior record

GR European Games Record

WR World record

Qualified for the next phase

R.T. Reaction time



SWW010900_74A 1.0

















FRI 26 JUN 2015 09:41

Swimming Üzgüçülük

Men's 50m Backstroke

Kişilər 50 metr arxası üstə üzmə

Heats

seçmə yarışlar




Results Summary

EVENT NUMBER 29

	Record	Name	NOC Code	Location	Date
WR	24.04	TANCOCK Liam	GBR	Rome (ITA)	2 AUG 2009
ER	24.04	TANCOCK Liam	GBR	Rome (ITA)	2 AUG 2009
WJ	25.09	RYLOV Evgeny	RUS	Nanjing (CHN)	20 AUG 2014
GR	26.20	SHOPIN Filipp	RUS	Baku (AZE)	24 JUN 2015

Heats

Rank	Heat	Lane	Name	Date of Birth	NOC Code	R.T.	Time	Time Behind	
1	4	4	GLINTA Robert	18 APR 1997	ROU	0.60	25.78		qGR
2	5	5	SHOPIN Filipp	9 SEP 1997	RUS	0.75	25.79	0.01	
3	3	4	ULRICH Marek	12 JAN 1997	GER	0.63	25.80	0.02	q
4	4	5	KHLOPTSOV Andrii	10 DEC 1998	UKR	0.83	26.02	0.24	q
5	4	2	BRAUNSCHWEIG Ole	15 NOV 1997	GER	0.65	26.20	0.42	q
6	3	3	SOFIANIDIS Nikolaos	25 APR 1998	GRE	0.73	26.26		q
6	4	7	ROMERO BARRIOS Javier	22 OCT 1997	ESP	0.60	26.26	0.48	q
8	4	3	SZUCSIK Bence	24 JUN 1998	HUN	0.82	26.27	0.49	q
9	5	6	TSMYH Mikita	15 APR 1997	BLR	0.67	26.31	0.53	q
10	4	1	FRANTA Tomas	18 APR 1998	CZE	0.60	26.37	0.59	•
11	3	5	LARIN Roman	18 MAR 1998	RUS	0.84	26.39	0.61	
12	5	2	FREDRIKSSON Petter	24 FEB 1997	SWE	0.74	26.50	0.72	
13	5	4	OSINA Marek	4 JUN 1998	CZE	0.58	26.54	0.76	•
14	3	2	KOMLENIC Kristian	24 JUN 1997	CRO	0.67	26.55	0.77	q
15	4	6	TITOV Kirill	4 OCT 1997	RUS	0.63	26.60	0.82	
16	2	5	GUSSEV Andrei	11 JUL 1997	EST	0.84	26.65	0.87	q
17	3	6	HANTJOGLU Cristiano	12 NOV 1998	ITA	0.59	26.67	0.89	q
18	5	3	MORA Lorenzo	30 SEP 1998	ITA	0.75	26.70	0.92	
19	3	0	LOPES Gabriel	15 MAY 1997	POR	0.54	26.80	1.02	
20	3	1	MUELLER Franz	1 JUL 1997	GER	0.67	26.83	1.05	
20	4	8	MURZYN Dawid Karol	7 MAY 1997	POL	0.72	26.83	1.05	
22	2	9	AIZENBERG Daniel	4 MAR 1998	ISR	0.70	26.88	1.10	
23	3	8	DOTAN Idan	8 APR 1997	ISR	0.67	26.89	1.11	
24	5	1	GLESSI Lorenzo	11 JAN 1998	ITA	0.69	27.01	1.23	
25	5	8	OZKUL Berk	30 JUN 1998	TUR	0.69	27.12	1.34	
26	5	7	SCHLATTER Timothy	15 APR 1998	SUI	0.55	27.31	1.53	
27	4	9	McEVOY Rory	19 MAR 1998	IRL	0.69	27.34	1.56	
28	2	4	CORBY Alan	25 MAR 1997	IRL	0.61	27.43	1.65	
29	4	0	GOR Rasim	19 OCT 1998	TUR	0.59	27.47	1.69	
30	2	6	BLASKOVIC Bruno	2 AUG 1998	CRO	0.65	27.52	1.74	
31	5	0	PROZHOHA Dmytro	1 JUN 1997	UKR	0.83	27.56	1.78	
32	2	2	SVETLIK Alexander	19 JAN 1998	SVK	0.60	27.58	1.80	
33	2	3	MANNES Max	19 NOV 1997	LUX	0.73	27.60	1.82	
34	3	9	BRZUS Michal	29 JAN 1997	POL	0.65	27.66	1.88	
35	2	7	WALASCHEWSKI Moritz	3 MAY 1998	GER	0.74	27.81	2.03	
36	2	1	KALMINSKIY Qriqoriy	2 NOV 1998	AZE	0.64	27.89	2.11	
37	1	5	HALLSSON Bragi	4 AUG 1997	ISL	0.78	27.91	2.13	
37	5	9	KAPLAN Daniel	12 JAN 1998	ISR	0.82	27.91	2.13	
39	1	4	ANGELOVSKI Ljupcho	27 FEB 1997	MKD	0.63	28.15	2.37	
40	1	3	NEGRU Adrian	25 OCT 1998	MDA	0.83	28.17	2.39	
41	2	8	VODENIK Vito	25 MAR 1998	SLO	0.78	28.25	2.47	
42	2	0	HOCH Tarik	24 AUG 1997	LIE	0.77	29.86	4.08	
	3	7	HULME Joe	13 JUN 1997	GBR		DNS		





















FRI 26 JUN 2015 09:51

Swimming Üzgüçülük

Women's 100m Backstroke

Qadınlar 100 metr arxası üstə üzmə

Heats

seçmə yarışlar



Results Summary

EVENT NUMBER 30

	Record	Split	Name	NOC Code	Location	Date
WR	58.12	28.71	SPOFFORTH Gemma	GBR	Rome (ITA)	28 JUL 2009
ER	58.12	28.71	SPOFFORTH Gemma	GBR	Rome (ITA)	28 JUL 2009
WJ	59.89	29.58	USTINOVA Daria	RUS	Moscow (RUS)	23 APR 2015
GR	1:01.39	30.11	KAMENEVA Mariia	RUS	Baku (AZE)	25 JUN 2015

Heats

Rank	Heat	Lane	Name	Date of Birth	NOC Code	R.T.	50m	Time	Time Behind	
1	5	4	KAMENEVA Mariia	27 MAY 1999	RUS	0.62	30.57	1:01.86 31.29		q
2	4	4	EGOROVA Polina	25 FEB 2000	RUS	0.70	30.20	1:02.10 31.90	0.24	q
3	3	4	MAHIEU Pauline	13 MAR 1999	FRA	0.70	30.28	1:02.41 32.13	0.55	q
4	5	5	KOLESNYKOVA Maryna	15 FEB 2000	UKR	0.63	30.82	1:02.59 31.77	0.73	q
5	4	2	ROSSI Martina	7 NOV 2000	ITA	0.66	30.94	1:03.43 32.49	1.57	q
6	4	3	TJONK Iris	13 APR 2000	NED	0.70	31.17	1:03.68 32.51	1.82	q
7	5	3	PILHATSCH Caroline	1 MAR 1999	AUT	0.66	30.63	1:03.91 33.28	2.05	q
7	5	6	MATYASOVSZKY Dalma	23 MAR 1999	HUN	0.80	31.48	1:03.91 32.43	2.05	q
9	5	7	TOMOVA Boyana	9 FEB 1999	BUL	0.71	31.27	1:04.31 33.04	2.45	q
10	4	6	QUAGLIERI Tania	4 DEC 2000	ITA	0.72	31.80	1: 04.42 32.62	2.56	q
11	3	5	SHERWIN Rebecca	14 JUN 2000	GBR	0.63	31.00	1:04.48 33.48	2.62	q
12	3	3	RAMATELLI Giulia	9 SEP 2000	ITA	0.66	31.95	1:04.58 32.63	2.72	
13	3	7	NEUBERT Lia	24 FEB 2000	GER	0.58	30.92	1:04.61 33.69	2.75	q
14	4	7	AUGENSTEIN Jana	16 JUN 1999	GER	0.80	31.66	1:04.78 33.12	2.92	q
15	3	1	DOBOS Dorottya	14 JUL 2000	HUN	0.72	31.47	1:04.80 33.33	2.94	q
16	3	2	BIERRE Victoria	23 AUG 2000	DEN	0.63	31.37	1:04.85 33.48	2.99	q
17	5	1	SACHA loanna	22 JUN 1999	GRE	0.72	31.64	1:05.09 33.45	3.23	q
18	2	5	BOKAN Margaryta	1 APR 2000	UKR	0.63	31.14	1:05.28 34.14	3.42	
19	3	8	BERNAT Gabriela	17 AUG 1999	POL	0.79	31.54	1:05.34 33.80	3.48	
20	4	5	MENOTTI Martina	13 DEC 1999	ITA	0.64	31.70	1:05.35 33.65	3.49	
21	3	6	HILL Danielle	27 SEP 1999	IRL	0.65	31.75	1:05.49 33.74	3.63	
22	5	0	MAZNYTSKA Vladyslava	24 JAN 2000	UKR	0.69	31.76	1:05.64 33.88	3.78	
23	2	4	TAMIR Or	8 AUG 1999	ISR	0.59	31.72	1:05.90 34.18	4.04	
24	4	9	van den BOSSCHE Eline	10 JUN 1999	LUX	0.61	32.03	1:06.11 34.08	4.25	





SWW041900_74A 1.0

















FRI 26 JUN 2015 09:51

Swimming Üzgüçülük

Women's 100m Backstroke Qadınlar 100 metr arxası üstə üzmə

Heats

seçmə yarışlar



Results Summary

EVENT NUMBER 30

Heats

Rank	Heat	Lane	Name	Date of Birth	NOC Code	R.T.	50m	Time	Time Behind
25	4	8	HAYES Iseult	2 JUN 1999	IRL	0.59	32.01	1:06.18 34.17	4.32
26	3	0	RASHID TAGHIPOUR Sara	24 FEB 1999	AUT	0.67	32.13	1:06.20 34.07	4.34
27	5	8	BAIKOVA Arina	21 SEP 2000	LAT	0.65	31.72	1:06.36 34.64	4.50
28	2	3	AYARCI Melek	21 FEB 1999	FIN	0.73	31.76	1:06.40 34.64	4.54
29	2	6	TRNKOVA Michaela	13 JUL 1999	CZE	0.60	31.69	1:06.42 34.73	4.56
30	5	9	KULBACIAUSKAITE Meda	17 JAN 2000	LTU	0.62	31.53	1:06.72 35.19	4.86
31	2	2	JOENSEN Signhild	14 NOV 2000	LEN	0.72	32.12	1:06.90 34.78	5.04
32	4	0	KALLIO Eveliina	10 JAN 1999	FIN	0.67	32.10	1:07.08 34.98	5.22
33	3	9	DOUHAL Darya	15 AUG 2000	BLR	0.77	32.28	1:07.20 34.92	5.34
34	5	2	SCHOLLMAYER Ava	8 MAY 1999	SLO	0.71	32.64	1:07.99 35.35	6.13
35	2	7	ANTOFT Maria	4 DEC 2000	LEN	0.66	33.15	1:08.80 35.65	6.94
36	1	4	PETKOVA Diana	10 JUN 2000	BUL	0.71	33.00	1:09.11 36.11	7.25
37	2	0	MEDOSEVIC Lamija	14 OCT 2000	BIH	0.73	33.48	1:09.95 36.47	8.09
38	2	1	STISYUK Yuliya	11 SEP 2000	AZE	0.67	33.73	1:10.50 36.77	8.64
39	2	8	KUDAKO Tetiana	22 MAR 2000	UKR	0.87	34.14	1:12.07 37.93	10.21
40	1	5	PRUTHI Flaka	30 JUN 1999	KOS	0.68	35.70	1:14.13 38.43	12.27
41	1	3	SERAFIMOVSKA Jana	5 APR 2000	MKD	0.76	36.00	1:15.32 39.32	13.46
	4	1	ANDERSSON Lova	16 FEB 2000	SWE			DNS	

LEGEND

DNS Did not startR.T. Reaction time

ER European record
WJ World Junior record

GR European Games RecordWR World record

Qualified for the next phase



















FRI 26 JUN 2015 10:05

Swimming Üzgüçülük

Men's 200m Freestyle Kişilər 200 metr sərbəst üsul

Heats

seçmə yarışlar




Results Summary

EVENT NUMBER 31

	Record		Splits		Name	NOC Code	Location	Date
WR	1:42.00	24.23	50.12	1:16.30	BIEDERMANN Paul	GER	Rome (ITA)	28 JUL 2009
ER	1:42.00	24.23	50.12	1:16.30	BIEDERMANN Paul	GER	Rome (ITA)	28 JUL 2009
WJ	1:47.23				SAKATA Reo	JPN	Yokohama (JPN)	7 SEP 2014
GR	1:49.78	25.92	53.68	1:22.04	HENTSCHEL Paul	GER	Baku (AZE)	25 JUN 2015

Heats

				Date of	NOC						Time
Rank	Heat	Lane	Name	Birth	Code	R.T.	50m	100m	150m	Time	Behind
1	4	4	STEPANOV Elisei	6 JUN	RUS	0.71	25.84	53.66	1:21.38	1:49.29	GR
				1997				27.82	27.72	27.91	q
2	6	4	SCOTT Duncan	6 MAY 1997	GBR	0.65	25.99	53.49	1:21.59	1:49.39	0.10 q
2	0	_	KUDI E Comonan		CDD	0.70	26.41	27.50 54.29	28.10 1:22.24	27.80	0.54
3	6	5	KURLE Cameron	19 JUL 1997	GBR	0.70	20.41	27.88	27.95	1:49.83 27.59	0.54 q
4	6	7	SNEGIREV Nikolay	4 JAN	RUS	0.83	26.21	54.04	1:21.90	1:50.22	0.93 q
-	U	,	SIVEGINEV MIKOlay	1997	1100	0.00	20.21	27.83	27.86	28.32	0.95 q
5	5	4	PROKOFEV Aleksandr	18 FEB	RUS	0.67	26.16	54.76	1:22.94	1:50.27	0.98
				1997				28.60	28.18	27.33	
6	4	6	VIVAS EGEA Marc	26 AUG	ESP	0.71	26.41	54.37	1:22.59	1:50.93	1.64 q
				1997				27.96	28.22	28.34	
7	4	5	CHISHOLM Kyle	4 DEC	GBR	0.65	26.19	54.18	1:22.72	1:51.18	1.89
				1997				27.99	28.54	28.46	
8	3	4	GEZMIS Erge	17 JAN	TUR	0.72	26.02	53.83	1:22.49	1:51.62	2.33 q
				1998				27.81	28.66	29.13	
9	6	8	ARNDT Mateusz Michal	22 MAY	POL	0.76	26.70	55.25	1:23.65	1:51.73	2.44 q
				1998				28.55	28.40	28.08	
10	6	3	STEFFAN Sebastian	1 JAN	AUT	0.67	26.15	54.05	1:22.31	1:51.79	2.50 q
44	_	4	DODICANI IEVIC Valantin	1997	חבו	0.00	26.60	27.90	28.26	29.48	0.54
11	5	1	BORISAVLJEVIC Valentin	2 MAY 1997	BEL	0.69	26.68	54.72 28.04	1:23.37 28.65	1:51.83	2.54 q
12	5	6	PUJOL BELMONTE Guillem	13 FEB	ESP	0.72	26.07	54.40	1:23.41	28.46 1:51.92	2.63 q
12	5	O	PUJOL BELINON I E Guillelli	1997	ESF	0.72	20.07	28.33	29.01	28.51	2.03 q
13	5	2	THIJS Thomas	17 JUN	BEL	0.66	26.21	54.59	1:23.74	1:51.96	2.67 q
13	3		Trioo Triomas	1997	DLL	0.00		28.38	29.15	28.22	2.07 q
14	5	5	WALTON Martyn	17 AUG	GBR	0.72	26.40	54.84	1:23.49	1:51.99	2.70
			-	1997				28.44	28.65	28.50	
15	4	0	MEGLI Filippo	10 MAY	ITA	0.71	26.73	55.03	1:24.07	1:52.15	2.86 q
				1997				28.30	29.04	28.08	•
16	6	1	CASANOVAS SKOUBO Joan	24 JAN	ESP	0.62	26.25	54.97	1:23.53	1:52.20	2.91
				1997				28.72	28.56	28.67	
17	6	6	BRANDT Moritz	13 AUG	GER	0.71	26.68	55.07	1:23.73	1:52.30	3.01 q
	_			1998				28.39	28.66	28.57	
18	4	2	DIMITRIOU Dimitrios	31 JUL	GRE	0.73	26.43	55.33	1:24.38	1:52.51	3.22 q
40	_	-	PODICAVILIEVIC Alessia	1997	פרי	0.05	26.62	28.90	29.05	28.13	2.26
19	5	/	BORISAVLJEVIC Alexis	2 MAY 1997	BEL	0.65	26.63	54.95 28.32	1:23.90 28.95	1:52.55 28.65	3.26
20	2	5	DEMSAR Blaz	23 MAR	SLO	0.69	26.78	55.23	1:23.92	1:52.72	3.43 q
20	_	3	DENISAR DIAZ	23 MAR 1997	SLU	0.09	20.70	28.45	28.69	28.80	J.4J Y
21	5	3	SHADRIN Igor	21 FEB	RUS	0.70	26.36	55.35	1:24.42	1:52.80	3.51
	3	3	CHAPITIN IGOI	1997	. 100	0.70	_0.00	28.99	29.07	28.38	0.01
22	4	1	WALTER Konstantin	21 MAR	GER	0.71	26.17	55.30	1:24.73	1:52.84	3.55 q
				1997		····		29.13	29.43	28.11	3.00 4
23	4	3	MUEHLLEITNER Henning	15 JUL	GER	0.75	26.64	55.45	1:24.84	1:52.91	3.62
			· ·	1997				28.81	29.39	28.07	
24	3	1	MOZZINI VELLEN Andrea	26 OCT	SUI	0.76	26.91	55.71	1:24.53	1:52.99	3.70
				1998				28.80	28.82	28.46	





SWM012900_74A 1.0

















FRI 26 JUN 2015 10:05

Swimming Üzgüçülük

Men's 200m Freestyle

Kişilər 200 metr sərbəst üsul

Heats

seçmə yarışlar




Results Summary

EVENT NUMBER 31

Heats

Tieats												
Rank	Heat	Lane	Name	Date of Birth	NOC Code	R.T.	50m	100m	150m	Time	Time Behind	
25	4	7	PROIETTI COLONNA Alessio	7 MAY 1998	ITA	0.65	27.01	55.65 28.64	1:24.62 28.97	1:53.24 28.62	3.95	
26	6	0	ROSALES RODRIGUEZ Ricardo	20 JUN 1997	ESP	0.67	26.61	55.10 28.49	1:23.85 28.75	1:53.28 29.43	3.99	
27	4	9	FORNDAL Daniel	23 MAR 1997	SWE	0.65	26.67	55.51 28.84	1:24.92 29.41	1:53.58 28.66	4.29	
28	3	6	CINQUINO Matteo	7 SEP 1997	ITA	0.81	26.52	55.30 28.78	1:24.77 29.47	1:53.87 29.10	4.58	
29	3	3	OZCAN Kaan	18 AUG 1998	TUR	0.74	27.19	55.71 28.52	1:25.33 29.62	1:53.92 28.59	4.63	
30	6	2	TRAP Alexander	1 AUG 1997	BEL	0.64	27.07	55.95 28.88	1:25.13 29.18	1:54.36 29.23	5.07	
31	2	6	REMUND Cla	26 JUL 1998	SUI	0.69	27.26	55.66 28.40	1:24.86 29.20	1:54.42 29.56	5.13	
32	3	9	REMENYI Armin	8 MAR 1998	HUN	0.82	26.34	55.69 29.35	1:25.27 29.58	1:54.55 29.28	5.26	
33	5	9	GRIMBERG Filip	9 JAN 1998	SWE	0.75	26.59	55.70 29.11	1:25.03 29.33	1:54.65 29.62	5.36	
34	3	2	GIL Joao	10 AUG 1997	POR	0.62	26.79	55.74 28.95	1:25.12 29.38	1:54.67 29.55	5.38	
35	4	8	LOHMAR Alexander	26 JAN 1997	GER	0.73	26.08	55.21 29.13	1:25.01 29.80	1:54.71 29.70	5.42	
36	1	4	KOSTOVSKI Igor	11 JUL 1998	CRO	0.75	26.57	55.23 28.66	1:25.07 29.84	1:54.78 29.71	5.49	
37	3	8	JUKIC Borna	31 JAN 1998	CRO	0.66	26.52	55.57 29.05	1:24.97 29.40	1:54.99 30.02	5.70	
38	5	8	BARNA Andrej	6 MAR 1998	SRB	0.64	26.77	55.72 28.95	1:24.89 29.17	1:55.07 30.18	5.78	
39	2	4	OHNOV Viacheslav	29 JAN 1998	UKR	0.67	26.88	55.63 28.75	1:25.08 29.45	1:55.09 30.01	5.80	
40	1	5	HODUR Filip	19 NOV 1997	POL	0.77	27.04	56.05 29.01	1:25.99 29.94	1:55.27 29.28	5.98	
41	3		MIRESSI Alessandro	2 OCT 1998	ITA	0.77	26.83	56.05 29.22	1:25.33 29.28	1:55.51 30.18	6.22	
42	2		GOSIENIECKI Juliusz	8 JUL 1998	POL	0.71	26.47	55.92 29.45	1:26.20 30.28	1:55.87 29.67	6.58	
43	2		LEUTHARD Manuel	31 OCT 1998	SUI	0.69	27.37	57.19 29.82	1:27.25	1:56.12 28.87	6.83	
43	3		HAKAN Batuhan	22 JUL 1998	TUR	0.75	27.92	57.41 29.49	1:26.69 29.28	1:56.12 29.43	6.83	
45	5		DAHLMAN Gustaf	3 JAN 1997	SWE	0.76	26.88	56.17 29.29	1:26.39	1:57.14 30.75	7.85	
46	2		SONOC Gabriel	8 JUL 1997	ROU	0.71	26.58	56.45 29.87	1:26.99	1:57.18 30.19	7.89	
47	3		BOEEN Sigurd	18 MAR 1997	NOR	0.67	27.25	56.96 29.71	1:27.33	1:57.34 30.01	8.05	
48	2		MANNES Max	19 NOV 1997	LUX	0.74	27.30	57.34 30.04	1:27.62	1:57.49 29.87	8.20	
49	2		PETIGNAT Olivier	4 MAR 1997	SUI	0.60	26.65	55.89 29.24	1:26.50	1:57.71 31.21	8.42	
50	1		PAPA ADAMS Kyriacos Andrea	2 MAR 1997	CYP	0.74	27.12	57.60 30.48	1:28.78	1:58.79 30.01	9.50	
51	1		GARDSHODN Marius	21 JUL 1998	LEN	0.69	27.34	57.49 30.15	1:28.89	1: 59.41 30.52	10.12	
52	1	6	BIGANISHVILI Giorgi	25 AUG 1997	GEO	0.72	27.13	57.48 30.35	1:29.69 32.21	2:01.01 31.32	11.72	





SWM012900_74A 1.0

















FRI 26 JUN 2015 10:05

Swimming

Üzgüçülük

Men's 200m Freestyle

Kişilər 200 metr sərbəst üsul

Heats

seçmə yarışlar



Results Summary

EVENT NUMBER 31

Heats

Rank	Heat	Lane	Name	Date of Birth	NOC Code	R.T.	50m	100m	150m	Time	Time Behind	
53	1	2	ALEKSI Franci	9 NOV	ALB	0.69	27.36	57.52	1:29.33	2:01.88	12.59	
				1998				30.16	31.81	32.55		
	2	3	FLOEGSTAD Ole-mikal	14 APR 1997	NOR					DNS		
	2	7	KSIAZEK Jakub Antoni	2 APR 1998	POL					DNS		
	6	9	JOHANSSON Victor	13 SEP 1998	SWE					DNS		

LEGEND

DNS Did not startR.T. Reaction time

ER European record
WJ World Junior record

GR European Games RecordWR World record

Qualified for the next phase



















FRI 26 JUN 2015 10:24

Swimming

Üzgüçülük

Women's 200m Individual Medley

Qadınlar 200 metr Individual Medley

Heats

seçmə yarışlar



Results Summary

EVENT NUMBER 32

	Record		Splits		Name	NOC Code	Location	Date
WR	2:06.15	27.72	59.24	1:36.31	KUKORS Ariana	USA	Rome (ITA)	27 JUL 2009
ER	2:07.46	27.74	1:00.08	1:37.54	HOSSZU Katinka	HUN	Rome (ITA)	27 JUL 2009
WJ	2:11.83	28.85	1:02.52	1:40.66	SMALL Meghan N	USA	Irvine (USA)	10 AUG 2014

Heats

Rank	Heat	Lane	Name	Date of Birth	NOC Code	R.T.	50m	100m	150m	Time	Time Behind
1	3	4	CUSINATO Ilaria	5 OCT	ITA	0.74	29.59	1:04.02	1:44.29	2:16.34	GR
2	4	3	MROZINSKI Julia	1999 16 FEB	GER	0.69	28.90	34.43 1:04.08	40.27 1:45.41	32.05 2:16.51	q 0.17 q
3	2	5	CREVAR Anja	2000 24 MAY	SRB	0.75	29.66	35.18 1:04.27	41.33 1:44.74	31.10 2:17.23	0.89 q
3	2	5	ONE VAIN Alija	2000	SIND	0.73	23.00	34.61	40.47	32.49	0.09 q
4	3	5	WOOD Abbie	2 MAR 1999	GBR	0.82	29.26	1:05.78 36.52	1:44.91 39.13	2:17.28 32.37	0.94 q
5	4	5	FRANCESCHI Sara	1 FEB	ITA	0.76	29.87	1:04.33	1:45.11	2:17.32	0.98 q
6	2	4	COATES Georgia	1999 19 FEB	GBR	0.76	29.42	34.46 1:05.64	40.78 1:45.43	32.21 2:17.35	1.01 q
7	4	4	WOLTERS Maxine	1999 25 MAY	GER	0.79	29.41	36.22 1:03.62	39.79 1:45.51	31.92 2:18.03	1.69 q
8	3	3	PIROVANO Anna	1999 8 OCT	ITA	0.70	29.87	34.21 1:04.36	41.89 1:45.02	32.52 2:18.37	2.03
Ū	3	5	r inovano Ailia	2000	ПА	0.70	25.07	34.49	40.66	33.35	2.03
9	4	1	GORIS Lotte	20 MAR 2000	BEL	0.72	29.34	1:06.53 37.19	1:47.23 40.70	2:19.67 32.44	3.33 q
10	4	9	MARTI FERNANDEZ Laia	1 DEC	ESP	0.67	30.00	1:06.74	1:47.27	2:20.33	3.99 q
11	3	6	MAESO VALDES Rosa Maria	2000 24 JAN	ESP	0.70	29.83	36.74 1:05.16	40.53 1:47.20	33.06 2:20.56	4.22 q
12	4	6	ARTIGAS FERNANDEZ Maria	1999 18 FEB	ESP	0.85	30.71	35.33 1:05.49	42.04 1:47.86	33.36 2:21.01	4.67
12	4	0	ARTIGAS FERNANDEZ Maria	2000	LSF	0.00	30.71	34.78	42.37	33.15	4.07
13	2	6	TIENSTRA Marieke	3 MAY 1999	NED	0.81	29.82	1:06.22 36.40	1:48.92 42.70	2:21.89 32.97	5.55 q
14	2	3	LEBL Ilektra Varvara	12 FEB 1999	GRE	0.68	28.99	1:05.35 36.36	1:48.37 43.02	2:21.90 33.53	5.56 q
15	3	2	GRAF Marie	30 MAR 1999	GER	0.71	30.95	1:07.57	1:48.95 41.38	2:22.06 33.11	5.72
16	3	7	NENONEN Sohvi	19 JUN 1999	FIN	0.74	29.65	1:06.78	1:48.05 41.27	2:22.50 34.45	6.16 q
17	4	7	KLANCAR Neza	19 FEB	SLO	0.83	32.34	1:11.00	1:50.42	2:22.53	6.19 q
18	2	2	GOMES AZEVEDO Madalena	2000 8 FEB	POR	0.71	30.59	38.66 1:08.48	39.42 1:50.78	32.11 2:22.92	6.58 q
				1999				37.89	42.30	32.14	
19	4	2	SZTANKOVICS Dora	8 MAR 1999	HUN	0.82	30.87	1:06.75 35.88	1:49.55 42.80	2:23.41 33.86	7.07 q
20	3	8	van den BOSSCHE Eline	10 JUN 1999	LUX	0.71	30.70	1:06.67 35.97	1:49.38 42.71	2:23.50 34.12	7.16
21	1	5	ADAMCZYK Julia Weronika	8 FEB	POL	0.75	30.40	1:07.45	1:49.88	2:23.58	7.24
22	2	1	MARKVARDT Margaret	1999 1 APR	EST	0.66	29.57	37.05 1:06.32	42.43 1:49.72	33.70 2:23.69	7.35
23	4	۵	GUS Julia Zuzanna	2000 11 OCT	POL	0.71	30.45	36.75 1:06.63	43.40 1:48.65	33.97 2:24.88	8.54
				1999			55.10	36.18	42.02	36.23	
24	3	9	LILLMAN Essi-maria	30 MAY 2000	FIN	0.59	31.15	1:09.09 37.94	1:50.94 41.85	2:24.95 34.01	8.61
25	1	9	SCARPA VIDAL Elisa	11 SEP 1999	ITA	0.81	29.70	1:06.64 36.94	1:50.84 44.20	2:25.00 34.16	8.66





SWW052900_74A 1.0

















FRI 26 JUN 2015 10:24

Swimming

Üzgüçülük

Women's 200m Individual Medley

Qadınlar 200 metr Individual Medley

Heats

seçmə yarışlar



Results Summary

EVENT NUMBER 32

Heats

Rank	Heat	Lane	Name	Date of Birth	NOC Code	R.T.	50m	100m	150m	Time	Time Behind
26	2	9	HEINOLA Nea-amanda	16 OCT	FIN	0.79	30.35	1:07.94	1:51.81	2:25.07	8.73
27	1	2	BACH Helena	2000 12 JUN 2000	DEN	0.86	30.22	37.59 1:08.75 38.53	43.87 1:52.27 43.52	33.26 2:25.31 33.04	8.97
28	2	8	CHRAPAVA Edita	3 APR 1999	CZE	0.74	29.47	1:08.31	1:50.22 41.91	2:25.62 35.40	9.28
29	2	0	ZELIANKEVICH Vasilisa	20 JUN 1999	BLR	0.73	30.59	1:08.57 37.98	1:51.81	2:26.05 34.24	9.71
30	3	1	FRANCISCA CABRAL Maria	9 AUG 2000	POR	0.84	30.56	1:07.52 36.96	1:52.09 44.57	2:26.13 34.04	9.79
31	1	4	KUDAKO Tetiana	22 MAR 2000	UKR	0.79	31.12	1:09.42 38.30	1:51.67 42.25	2:26.19 34.52	9.85
32	4	0	PAVLIKOVSKA Zuzana	6 SEP 1999	SVK	0.83	30.66	1:07.10 36.44	1:49.17 42.07	2:26.92 37.75	10.58
33	1	7	OZKAN Deniz	27 JUL 1999	TUR	0.70	30.64	1:10.43 39.79	1:53.67 43.24	2:28.68 35.01	12.34
34	1	3	BRUNEAU Julia	25 NOV 1999	FIN	0.75	31.11	1:10.94 39.83	1:54.56 43.62	2:28.73 34.17	12.39
35	1	1	PETKOVA Diana	10 JUN 2000	BUL	0.80	31.20	1:10.56 39.36	1:53.15 42.59	2:28.92 35.77	12.58
36	1	6	KOLBEINSDOTTIR Eydis	12 OCT 2000	ISL	0.80	31.77	1:10.77 39.00	1:55.80 45.03	2:30.94 35.14	14.60
37	1	8	ERIKSSON Hanna	4 DEC 1999	SWE	0.79	30.16	1:10.23 40.07	1:57.78 47.55	2:32.67 34.89	16.33
38	1	0	TERZIC Jovana	15 MAY 1999	MNE	0.71	31.90	1:14.61 42.71	2:00.67 46.06	2:34.17 33.50	17.83
	2	7	OLSEN Eva	12 SEP 2000	DEN					DSQ	
	3	0	NAGLIC Diana	22 JAN 1999	SLO					DSQ	

LEGEND

DSQ Disqualified R.T. Reaction time ER European record WJ World Junior record

GR European Games Record WR World record

Qualified for the next phase



SWW052900_74A 1.0

















FRI 26 JUN 2015 10:41

Swimming Üzgüçülük

Men's 100m Butterfly Kişilər 100 metr batterflay

Heats seçmə yarışlar



Results Summary

EVENT NUMBER 33

	Record	Split	Name	NOC Code	Location	Date
WR	49.82	23.36	PHELPS Michael	USA	Rome (ITA)	1 AUG 2009
ER	49.95	22.69	CAVIC Milorad	SRB	Rome (ITA)	1 AUG 2009
WJ	52.52		Target Time			9 JUL 2008
GR	55.69	26.16	CARINI Giacomo	ITA	Baku (AZE)	24 JUN 2015

Heats

Rank	Heat	Lane	Name	Date of Birth	NOC Code	R.T.	50m	Time	Time Behind	
1	6	4	PAKHOMOV Daniil	5 AUG 1998	RUS	0.66	24.39	52.25 27.86		GR,WJ
2	6	3	LOZANO MATEOS Alberto	18 AUG 1998	ESP	0.64	24.93	53.55 28.62	1.30	q q
3	5	5	ANTIPOV Daniil	2 JUL 1997	RUS	0.68	25.03	53.59 28.56	1.34	q
4	4	4	SHEVLIAKOV Roman	26 AUG 1998	RUS	0.68	24.85	53.75 28.90	1.50	
5	5	4	CARINI Giacomo	2 JUL 1997	ITA	0.69	25.32	54.06 28.74	1.81	q
6	6	2	PESOCKIS Arturs	27 NOV 1997	LAT	0.66	25.48	54.08 28.60	1.83	q
7	6	1	ZAITSEV Daniel	13 DEC 1997	EST	0.60	25.06	54.22 29.16	1.97	q
8	5	6	CHUDY Michal	21 JUN 1997	POL	0.69	25.43	54.25 28.82	2.00	q
9	6	7	GARZOTTO Guillaume	17 APR 1997	FRA	0.65	25.72	54.48 28.76	2.23	q
10	6	6	TESCH Johannes	2 JAN 1997	GER	0.67	25.36	54.57 29.21	2.32	q
11	6	5	MILCEVIC Filip	25 JUL 1997	AUT	0.68	25.13	54.62 29.49	2.37	q
12	5	2	VANGOETSENHOVEN Dries	8 JUL 1997	BEL	0.71	25.30	55.09 29.79	2.84	q
13	5	7	LUCEV Ante	13 JUN 1997	CRO	0.70	25.49	55.10 29.61	2.85	q
14	4	3	SCHOEN Paulus	29 MAR 1998	GER	0.69	25.35	55.20 29.85	2.95	q
15	4	7	STEFANIK Vladimir	8 JAN 1998	SVK	0.70	25.55	55.32 29.77	3.07	q
16	5	8	GEZMIS Erge	17 JAN 1998	TUR	0.71	26.30	55.47 29.17	3.22	q
17	4	1	FERRARO Christian	13 NOV 1997	ITA	0.68	25.95	55.55 29.60	3.30	q
18	6	0	MARSAU Matthias	25 NOV 1997	FRA	0.74	26.28	55.68 29.40	3.43	
19	4	6	NARDOZZA Enzo	15 MAR 1997	ITA	0.80	25.84	55.71 29.87	3.46	
19	4	9	OZKUL Berk	30 JUN 1998	TUR	0.68	25.68	55.71 30.03	3.46	
21	4	2	BARRENA LORONO Javier	13 MAR 1997	ESP	0.71	25.74	55.80 30.06	3.55	
22	5	1	PIDVALNYI IIIia	10 DEC 1997	UKR	0.64	26.19	55.91 29.72	3.66	
23	6	8	CHRZANOWSKI Damian Arkad	liusz7 JUN 1998	POL	0.67	26.03	55.96 29.93	3.71	
24	3	6	ANDRIANOV Ivan	10 FEB 1997	AZE	0.78	25.77	56.03 30.26	3.78	





SWM021900_74A 1.0















Page 1 of 3



FRI 26 JUN 2015 10:41

Swimming Üzgüçülük

Men's 100m Butterfly

Kişilər 100 metr batterflay

Heats

seçmə yarışlar



Results Summary

EVENT NUMBER 33

Heats

Rank	Heat	Lane	Name	Date of Birth	NOC Code	R.T.	50m	Time	Time Behind
25	5	0	MAKELA Niko	27 DEC 1998	FIN	0.64	25.93	56.07 30.14	3.82
26	3	0	LOPES Gabriel	15 MAY 1997	POR	0.67	26.23	56.13 29.90	3.88
27	4	5	VEKOVISHCHEV Mikhail	5 AUG 1998	RUS	0.70	25.85	56.19 30.34	3.94
28	4	0	MAURER Thomas	5 OCT 1997	SUI	0.72	25.66	56.23 30.57	3.98
29	6	9	MALM Markus	7 APR 1997	SWE	0.68	26.26	56.25 29.99	4.00
30	3	3	TEKAUER Mark	5 FEB 1998	HUN	0.67	26.48	56.26 29.78	4.01
31	3	1	HENTSCHEL Paul	3 JUN 1997	GER	0.78	26.24	56.29 30.05	4.04
32	3	7	BROWN James	11 MAR 1997	IRL	0.74	26.44	56.33 29.89	4.08
33	5	3	PROZHOHA Dmytro	1 JUN 1997	UKR	0.74	25.42	56.37 30.95	4.12
34	3	5	SIIM Cevin	27 MAR 1997	EST	0.61	26.22	56.38 30.16	4.13
35	3	9	BASHURA Pavel	12 AUG 1997	BLR	0.68	26.29	56.44 30.15	4.19
36	1	7	VASHAKIDZE Akaki	29 JAN 1998	GEO	0.64	26.16	56.50 30.34	4.25
37	3	4	BARON Kirill	6 JAN 1997	ISR	0.65	26.93	56.55 29.62	4.30
38	2	3	ZURAWICZ Mateusz Mikolaj	25 MAR 1997	POL	0.79	26.33	56.58 30.25	4.33
39	1	3	ALKAN Samet	20 JAN 1998	TUR	0.73	27.26	56.78 29.52	4.53
40	3	8	FORSTENHAEUSLER Maximilia	n 7 FEB 1997	GER	0.71	26.71	56.79 30.08	4.54
41	4	8	PUCAREVIC Matija	12 MAY 1997	SRB	0.67	25.97	56.88 30.91	4.63
42	2	1	CHERUTI Meiron	19 OCT 1997	ISR	0.63	26.05	57.02 30.97	4.77
43	3	2	BRZUS Michal	29 JAN 1997	POL	0.63	26.39	57.07 30.68	4.82
44	5	9	KERMAN Henry	22 MAY 1997	SWE	0.71	26.11	57.38 31.27	5.13
45	2	8	SAUNONEN Nikita	11 OCT 1997	FIN	0.67	26.24	57.57 31.33	5.32
46	1	6	CONONOV Vlas	22 SEP 1997	MDA	0.73	26.75	57.65 30.90	5.40
47	2	6	DEMSAR Blaz	23 MAR 1997	SLO	0.72	26.99	57.89 30.90	5.64
48	2	4	CORBY Alan	25 MAR 1997	IRL	0.70	26.61	57.91 31.30	5.66
49	2	2	FLOEGSTAD Ole-mikal	14 APR 1997	NOR	0.71	26.99	57.99 31.00	5.74
50	2	0	KOSYLO Nazarii	2 JAN 1997		0.70	26.92	58.02 31.10	5.77
51	2	9	REMUND Cla	26 JUL 1998	SUI	0.66	27.36	58.13 30.77	5.88
52	1	2	SUKANOVIC Maid	13 AUG 1997	BIH	0.75	26.95	58.22 31.27	5.97

Timing and Results provided by TISSOT



SWM021900_74A 1.0

















FRI 26 JUN 2015 10:41

Swimming Üzgüçülük

ozgaçalak

Men's 100m Butterfly

Kişilər 100 metr batterflay

Heats seçmə yarışlar



Results Summary

EVENT NUMBER 33

Heats

	Rank	Heat	Lane	Name	Date of Birth	NOC Code	R.T.	50m	Time	Time Behind	
•	53	1	4	PAPADOPOULOS Takis	26 FEB 1997	CYP	0.70	27.60	59.14 31.54	6.89	
	54	2	7	SCHLATTER Timothy	15 APR 1998	SUI	0.69	27.60	59.28 31.68	7.03	
	55	1	5	AYHAN Murat	3 OCT 1997	AZE	0.64	28.25	1:02.33 34.08	10.08	
		2	5	DOYLE Benjamin	21 SEP 1997	IRL			DSQ		

LEGEND

DSQ DisqualifiedR.T. Reaction time

ER European record
WJ World Junior record

GR European Games RecordWR World record

Qualified for the next phase



SWM021900_74A 1.0

















FRI 26 JUN 2015 10:55

Swimming Üzgüçülük

Women's 100m Breaststroke

Qadınlar 100 metr bras

Heats

seçmə yarışlar



Results Summary

EVENT NUMBER 34

	Record	Split	Name	NOC Code	Location	Date
WR	1:04.35	29.97	MEILUTYTE Ruta	LTU	Barcelona (ESP)	29 JUL 2013
ER	1:04.35	29.97	MEILUTYTE Ruta	LTU	Barcelona (ESP)	29 JUL 2013
WJ	1:05.21		MEILUTYTE Ruta	LTU	Sheffield (GBR)	10 AUG 2014
GR	1:08.58	32.82	ASTASHKINA Maria	RUS	Baku (AZE)	25 JUN 2015

Heats

Rank	Heat	Lane	Name	Date of Birth	NOC Code	R.T.	50m	Time	Time Behind	
1	4	4	ASTASHKINA Maria	5 APR 1999	RUS	0.68	32.64	1:08.67 36.03		q
2	3	4	CHIKUNOVA Daria	12 APR 1999	RUS	0.73	33.30	1:09.60 36.30	0.93	q
3	2	4	VERONA Giulia	22 JAN 1999	ITA	0.70	33.90	1:09.93 36.03	1.26	q
4	2	5	CAIN Emma	8 AUG 1999	GBR	0.67	33.99	1:10.79 36.80	2.12	q
5	4	5	BLACK Layla	2 AUG 2000	GBR	0.71	33.98	1:10.92 36.94	2.25	q
6	3	5	SAMANCI Beste	21 FEB 2000	TUR	0.68	33.16	1:11.33 38.17	2.66	q
7	2	3	BRAATHEN Ariel	28 MAY 1999	NOR	0.61	33.15	1:11.43 38.28	2.76	q
8	2	9	PEDERSEN Josefine	17 MAY 1999	DEN	0.68	33.13	1:11.50 38.37	2.83	q
9	3	6	HERVE Nolwenn	16 MAR 1999	FRA	0.79	33.37	1:11.59 38.22	2.92	q
10	4	7	KELSCH Laura	1 JUL 1999	GER	0.71	33.12	1:11.63 38.51	2.96	q
11	2	2	PEREIRA Raquel	6 JAN 2000	POR	0.72	34.24	1:11.84 37.60	3.17	q
12	4	2	GARCIA ESTRELLA Paula	1 FEB 1999	ESP	0.71	34.22	1:11.85 37.63	3.18	q
13	3	3	VOVK Tara	15 FEB 2000	SLO	0.75	33.52	1:11.92 38.40	3.25	q
14	2	6	MICHELS Lise	3 APR 1999	BEL	0.73	34.28	1:12.09 37.81	3.42	q
15	2	8	MIKHALAP Viktoryia	9 MAR 1999	BLR	0.76	33.66	1:12.30 38.64	3.63	q
16	3	7	SCHOUTEN Tes	31 DEC 2000	NED	0.79	33.45	1:12.31 38.86	3.64	q
17	4	0	SELEIKAITE Agne	6 FEB 2000	LTU	0.68	34.49	1:12.54 38.05	3.87	
18	4	1	KOIVU Sini	29 JUL 1999	FIN	0.71	33.97	1:12.55 38.58	3.88	
19	3	9	LEITNER Zsofia	25 OCT 2000	HUN	0.72	34.23	1:12.86 38.63	4.19	
20	2	1	WALLBERG Sara	15 AUG 1999	SWE	0.85	33.61	1:12.90 39.29	4.23	
21	3	1	RANGE Phillis	25 DEC 1999	GER	0.78	33.50	1:13.07 39.57	4.40	
22	4	9	McSHARRY Mona	21 AUG 2000	IRL	0.68	33.61	1:13.20 39.59	4.53	
23	1	5	SCHWAIGER Annabelle	11 NOV 1999	AUT	0.76	34.85	1:13.33 38.48	4.66	
24	4	3	VINICENCO Alexandra	18 JAN 2000	MDA	0.72	33.91	1:13.59 39.68	4.92	





SWW031900_74A 2.0

















FRI 26 JUN 2015 10:55

Swimming Üzgüçülük

Women's 100m Breaststroke

Qadınlar 100 metr bras

Heats

seçmə yarışlar



Results Summary

EVENT NUMBER 34

Heats

Rank	Heat	Lane	Name	Date of Birth	NOC Code	R.T.	50m	Time	Time Behind
25	3	8	MEDIC Mila	25 JAN 2000	SRB	0.73	34.60	1:13.90 39.30	5.23
26	4	8	KILGALLEN Niamh	2 APR 1999	IRL	0.80	34.76	1:14.03 39.27	5.36
27	4	6	KOSKI Moona	8 JAN 1999	FIN	0.78	34.66	1:14.21 39.55	5.54
28	3	0	KOLIDZEJA Dana	28 APR 1999	LAT	0.70	33.88	1:14.43 40.55	5.76
29	2	0	KONTOGEORGOU Eleni	9 JUL 2000	GRE	0.69	35.12	1:14.65 39.53	5.98
30	3	2	KLANCAR Neza	19 FEB 2000	SLO	0.83	35.30	1:14.85 39.55	6.18
31	1	3	PETO Rebecca	30 SEP 1999	SUI	0.73	34.31	1:14.89 40.58	6.22
32	1	4	GNIDENKO Yuliya	17 OCT 2000	UKR	0.68	35.27	1:15.22 39.95	6.55
33	1	6	HJELM Asbjorg	8 JUL 1999	LEN	0.74	35.32	1:15.34 40.02	6.67
34	1	2	BABSKA Lara	8 OCT 2000	SVK	0.71	34.33	1:15.76 41.43	7.09
35	1	7	ZHDRELLA Melisa	10 MAY 2000	KOS	0.66	37.91	1:22.10 44.19	13.43
	2	7	WOOD Abbie	2 MAR 1999	GBR			DNS	

LEGEND

DNS Did not startR.T. Reaction time

ER European record
WJ World Junior record

GR European Games RecordWR World record

Qualified for the next phase



SWW031900_74A 2.0

















FRI 26 JUN 2015 11:06

Swimming Üzgüçülük

Men's 100m Breaststroke

Kişilər 100 metr bras

Heats

seçmə yarışlar



Results Summary

EVENT NUMBER 35

	Record	Split	Name	NOC Code	Location	Date
WR	57.92	27.04	PEATY Adam	GBR	London (GBR)	17 APR 2015
ER	57.92	27.04	PEATY Adam	GBR	London (GBR)	17 APR 2015
WJ	1:00.84	28.69	CHUPKOV Anton	RUS	Nanjing (CHN)	17 AUG 2014
GR	1:03.35	30.31	CHUPKOV Anton	RUS	Baku (AZE)	23 JUN 2015

Heats

Rank	Heat	Lane	Name	Date of Birth	NOC Code	R.T.	50m	Time	Time Behind	
1	5	4	CHUPKOV Anton	22 FEB 1997	RUS	0.66	28.95	1:00.94 31.99		GR
2	4	5	ATTWOOD Charlie	16 AUG 1997	GBR	0.79	28.81	1:01.93 33.12	0.99	q q
3	4	4	SIDLAUSKAS Andrius	6 APR 1997	LTU	0.78	29.28	1:02.06 32.78	1.12	q
4	3	6	BJERG Tobias	21 APR 1998	DEN	0.63	29.37	1:02.27 32.90	1.33	q
5	3	5	SUCHKOV Egor	3 JUN 1997	RUS	0.65	29.35	1:02.31 32.96	1.37	q
6	4	3	CAERTS Basten	27 OCT 1997	BEL	0.66	29.39	1:02.68 33.29	1.74	q
7	3	3	GRIGOREV Arkadii	21 JUN 1998	RUS	0.67	29.46	1:02.69 33.23	1.75	
8	5	5	BALDISSERI Alex	8 SEP 1997	ITA	0.69	29.32	1:02.95 33.63	2.01	q
9	4	7	GLADISHEV Iliya	13 SEP 1997	ISR	0.63	29.83	1:03.09 33.26	2.15	q
10	3	2	MORDASHEV Kirill	8 MAY 1998	RUS	0.63	30.15	1:03.13 32.98	2.19	
11	5	6	DAVIES Luke	14 JAN 1997	GBR	0.74	29.67	1:03.17 33.50	2.23	
12 13	5 3	1 7		29 JAN 1998 25 JAN 1997		0.72 0.72	29.79 29.98	1:03.25 33.46 1:03.53	2.312.59	
14	5	2	GRIGALIUNAS Paulius	9 JUN 1997		0.72	29.76	33.55 1:03.57	2.63	
								33.81		
14	5	9	GREVE Philip	4 APR 1998	DEN	0.68	29.62	1:03.57 33.95	2.63	
16	4	2	BOBROVS Daniils	8 OCT 1997	LAT	0.69	30.09	1:03.71 33.62	2.77	
17	2	5	JELTYAKOV Anton	6 NOV 1997	AZE	0.68	29.89	1:03.83 33.94	2.89	
18	5	7	SCHMIDT Leo	15 SEP 1997	GER	0.71	30.25	1:03.95 33.70	3.01	q
19	4	1	3	5 MAY 1997	GRE	0.69	29.93	1:04.15 34.22	3.21	
20	3	1	MERETSOLIAS Konstantinos	23 AUG 1998	GRE	0.69	30.49	1:04.30 33.81	3.36	
21	4	8	HAVIV Amir	19 FEB 1997	ISR	0.68	29.55	1:04.33 34.78	3.39	
22	4	6	PRAKOPAU Anton	10 DEC 1997	BLR	0.67	29.93	1:04.55 34.62	3.61	
23	3	9	MIKSI Richard	12 APR 1998	HUN	0.64	30.51	1:04.68 34.17	3.74	
24	2	1	TSENKOV Matthew	15 MAY 1997	BUL	0.65	30.33	1:04.69 34.36	3.75	





SWM031900_74A 1.0

















FRI 26 JUN 2015 11:06

Swimming Üzgüçülük

Men's 100m Breaststroke

Kişilər 100 metr bras

Heats

seçmə yarışlar



Results Summary

EVENT NUMBER 35

Heats

Rank	Heat	Lane	Name	Date of Birth	NOC Code	R.T.	50m	Time	Time Behind
25	1	3	KURKIN Yevgen	4 JAN 1998	UKR	0.68	30.68	1:04.77 34.09	3.83
26	3	8	SOLA GIL Pau	15 JAN 1997	ESP	0.73	29.78	1:04.79 35.01	3.85
27	2	8	HEIN Silver	9 MAY 1997	EST	0.68	30.60	1:04.92 34.32	3.98
28	4	9	STEINLAND Mads Henry	15 JAN 1997	NOR	0.65	29.99	1:04.94 34.95	4.00
29	2	6	WIDERBERG Teodor	8 JUL 1998	SWE	0.74	30.85	1:05.11 34.26	4.17
30	2	4	DURISIN Peter	19 MAY 1998	SVK	0.65	30.02	1:05.15 35.13	4.21
31	2	3	HITZINGER Dominik Thomas	12 MAY 1997	AUT	0.66	30.66	1:05.24 34.58	4.30
31	3	0	MAZINTAS Edvinas	23 JUL 1997	LTU	0.68	30.70	1:05.24 34.54	4.30
33	2	7	PERNER Nico	22 AUG 1998	GER	0.67	30.14	1:05.32 35.18	4.38
34	4	0	PROSKURA Ihor	27 APR 1997	UKR	0.71	30.68	1:06.03 35.35	5.09
35	1	5	BREZINA Jakub	15 MAY 1997	CZE	0.72	31.49	1:07.12 35.63	6.18
36	1	4	MOORE Andrew	10 JAN 1998	IRL	0.71	31.62	1:07.51 35.89	6.57
37	2	0	SELI Karel	2 FEB 1998	EST	0.68	30.84	1:07.77 36.93	6.83
	3	4	OBROVAC Nikola	18 JUN 1998	CRO			DNS	
	2	2	KUTASI Mate	14 JUL 1998	HUN			DSQ	
	5	0	SPAHN Nico	15 JAN 1997	SUI			DSQ	
	5	3	POGGIO Federico	24 APR 1998	ITA			DSQ	
	5	8	LAEUFFER Jacques	4 DEC 1997	SUI			DSQ	

LEGEND

DNS Did not startq Qualified for the next phase

DSQ DisqualifiedR.T. Reaction time

ER European recordWJ World Junior record

GR European Games RecordWR World record



SWM031900_74A 1.0

















FRI 26 JUN 2015 11:18

Swimming Üzgüçülük

Mixed 4 x 100m Medley Relay

Qarışıq 4 x 100m hibrid üsulu ilə estafet yarışı



seçmə yarışlar



Results Summary

EVENT NUMBER 36

	Record		Splits		NOC (Relay)	Location	Date
WR	3:44.02	53.68	1:52.98	2:50.49	GBR - Great Britain	Berlin (GER)	19 AUG 2014
ER	3:44.02	53.68	1:52.98	2:50.49	GBR - Great Britain	Berlin (GER)	19 AUG 2014
WJ	3:48.89				Target Time		31 MAR 2014

Heats

Rank	Heat	Lane	NOC / Name	R.T.	50m	100m	Time	Time Behind
1	2	2	RUS - Russian Federation				3:56.14	GR
			SHOPIN Filipp (M)	0.60	26.51	55.33	55.33	q
			CHIKUNOVA Daria (W)	0.42	33.03	1:09.88	2:05.21	
			SHEVLIAKOV Roman (M)	0.46	24.72	53.30	2:58.51	
			BUINAIA Vasilissa (W)	0.55	27.07	57.63	3:56.14	
2	1	8	GER - Germany				3:57.42	1.28 q
			ULRICH Marek (M)	0.64	26.70	55.35	55.35	·
			KELSCH Laura (W)	0.52	32.70	1:11.31	2:06.66	
			TESCH Johannes (M)	0.33	25.06	54.21	3:00.87	
			van LOOCK Hana (W)	0.31	27.45	56.55	3:57.42	
3	2	1	GBR - Great Britain				3:58.25	2.11 q
ŭ	_		LITCHFIELD Joe (M)	0.56	27.49	56.73	56.73	2.11
			DAVIES Luke (M)	0.47	29.51	1:03.00	1:59.73	
			WOOD Abbie (W)	0.56	28.92	1:01.55	3:01.28	
			FEATHERSTONE Hannah (W)	0.56	27.46	56.97	3:58.25	
4	2	F	FRA - France	0.50	27.10	00.01	4:01.66	5 E2 ~
4	2	5	MAHIEU Pauline (W)	0.71	30.77	1:03.04	1:03.04	5.52 q
				0.71	33.16	1:11.36	2:14.40	
			HERVE Nolwenn (W) GARZOTTO Guillaume (M)	0.62	26.54	56.23	3:10.63	
			CADIAT Maxime (M)	0.62	24.60	51.03	4:01.66	
_			, ,	0.57	24.00	31.03		0.44
5	1	0	POL - Poland				4:02.55	6.41 q
			BERNAT Gabriela (W)	0.75	31.97	1:05.93	1:05.93	
			ARENTEWICZ Jacek Janusz (M)	0.14	29.69	1:04.16	2:10.09	
			CHUDY Michal (M)	0.08	24.84	53.80	3:03.89	
			ROMAN Magdalena Paula (W)	0.40	27.75	58.66	4:02.55	
6	1	7	TUR - Turkey				4:03.65	7.51 q
			OZKUL Berk (M)	0.64	28.47	58.50	58.50	
			SAMANCI Beste (W)	0.32	33.71	1:11.01	2:09.51	
			OZKAN Deniz (W)	0.59	29.07	1:03.51	3:13.02	
			SAKCI Emre (M)	0.35	23.88	50.63	4:03.65	
7	1	2	HUN - Hungary				4:04.82	8.68 q
			VARGA Dominik (M)	0.61	28.03	57.31	57.31	-
			LEITNER Zsofia (W)	0.55	34.54	1:13.21	2:10.52	
			BONECZ Boglarka (W)	0.48	29.71	1:03.42	3:13.94	
			REMENYI Armin (M)	0.44	24.41	50.88	4:04.82	
8	1	1	ITA - Italy				4:04.99	8.85 q
	-	•	ROSSI Martina (W)	0.75	31.15	1:03.55	1:03.55	1
			POGGIO Federico (M)	0.51	30.99	1:07.63	2:11.18	
			FERRARO Christian (M)	0.14	25.60	55.24	3:06.42	
			TINELLI Camilla (W)	0.30	28.23	58.57	4:04.99	
9	1	5	CZE - Czech Republic				4:05.05	8.91
J	'	3	FRANTA Tomas (M)	0.73	28.91	59.12	59.12	0.31
			BREZINA Jakub (M)	0.73	29.21	1:06.01	2:05.13	
			CHRAPAVA Edita (W)	0.12	29.21	1:02.75	3:07.88	
				0.46	26.97	57.17		
			SEEMANOVA Barbora (W)	0.29	20.97	57.17	4:05.05	





SWX451900_74B 1.0

















FRI 26 JUN 2015 11:18

Swimming

Üzgüçülük

Mixed 4 x 100m Medley Relay

Qarışıq 4 x 100m hibrid üsulu ilə estafet yarışı

Heats

seçmə yarışlar



Results Summary

EVENT NUMBER 36

Heats

Rank	Heat	Lane	NOC / Name	R.T.	50m	100m	Time	Time Behind
10	1	3	FIN - Finland				4:05.90	9.76
			FREDRIKSON Christoffer (M)	0.61	27.94	57.80	57.80	
			KOIVU Sini (W)	0.39	33.83	1:12.15	2:09.95	
			MAKELA Niko (M)	0.29	26.26	56.79	3:06.74	
			OTAVA Aino (W)	0.32	27.81	59.16	4:05.90	
11	2	4	UKR - Ukraine				4:06.25	10.11
			MAZNYTSKA Vladyslava (W)	0.71	31.71	1:04.66	1:04.66	
			KURKIN Yevgen (M)	0.25	29.19	1:04.04	2:08.70	
			KUDAKO Tetiana (W)	0.46	30.41	1:06.59	3:15.29	
			DENYSENKO Ivan (M)	0.12	23.81	50.96	4:06.25	
12	1	4	SUI - Switzerland				4:07.42	11.28
			SCHLATTER Timothy (M)	0.57	28.85	1:00.45	1:00.45	
			LAEUFFER Jacques (M)	0.23	30.32	1:04.78	2:05.23	
			SINDICO Olivia (W)	0.55	29.19	1:04.04	3:09.27	
			PREISIG Zoe (W)	0.11	27.74	58.15	4:07.42	
13	1	6	BLR - Belarus				4:09.56	13.42
		· ·	DOUHAL Darya (W)	0.73	32.28	1:06.74	1:06.74	
			MIKHALAP Viktoryia (W)	0.61	34.33	1:13.28	2:20.02	
			BASHURA Pavel (M)	0.46	26.38	57.32	3:17.34	
			PEKARSKI Hryhory (M)	0.36	25.02	52.22	4:09.56	
14	2	7	MDA - Republic of Moldova	0.00	20.02	02.22	4:12.23	16.09
14	2	,	NEGRU Adrian (M)	0.64	28.88	1:01.15	1:01.15	10.09
			VINICENCO Alexandra (W)	0.04	33.24	1:13.03	2:14.18	
			CONONOV Vlas (M)	0.19	25.92	57.09	3:11.27	
			COSMINA Ana (W)	0.07	28.30	1:00.96	4:12.23	
	2	0	* *	0.07	20.50	1.00.30		
	2	0	GRE - Greece				DNS	
	2	0	AZE - Azerbaijan	0.07	00.00	4 40 05	DSQ	
			STISYUK Yuliya (W)	0.67	33.96	1:10.35	1:10.35	
			JELTYAKOV Anton (M) BAYRAMOVA Alsu (W) ANDRIANOV Ivan (M)	-0.18				
	0	2					DOO	
	2	3	NOR - Norway ROEDLAND Marius (M) BRAATHEN Ariel (W) BOEEN Sigurd (M) LOEVBERG Marte (W)	0.73			DSQ	
	2	6	AUT - Austria				DSQ	
	_	ŭ	PILHATSCH Caroline (W)	0.68	30.69	1:05.23	1:05.23	
			ROTHBAUER Christopher (M)	0.05	29.52	1:03.22	2:08.45	
			HECHENBICHLER Caroline (W)	0.39	29.00	1:03.64	3:12.09	

LEGEND

DNS Did not start **DSQ** Disqualified R.T. Reaction time Qualified for the next phase

ER European record WJ World Junior record GR European Games Record

WR World record



















FRI 26 JUN 2015 17:30

Swimming Üzgüçülük

Women's 50m Freestyle

Qadınlar 50 metr sərbəst üsul

Semifinals

yarımfinal yarışları



Results Summary

EVENT NUMBER 28

	Record	Name	NOC Code	Location	Date
WR	23.73	STEFFEN Britta	GER	Rome (ITA)	2 AUG 2009
ER	23.73	STEFFEN Britta	GER	Rome (ITA)	2 AUG 2009
WJ	24.87	CHEN Xinyi	CHN	Incheon (KOR)	26 SEP 2014
GR	25.55	JENSEN Julie	DEN	Baku (AZE)	26 JUN 2015

Semifinals

Rank	Heat	Lane	Name	Date of Birth	NOC Code	R.T.	Time	Time Behind	
1	1	4	KAMENEVA Mariia	27 MAY 1999	RUS	0.64	25.44		Q GR
2	2	5	STEENBERGEN Marrit	11 JAN 2000	NED	0.88	25.56	0.12	Q
3	2	4	JENSEN Julie	3 JAN 2000	DEN	0.69	25.58	0.14	Q
4	1	5	BUINAIA Vasilissa	27 APR 2000	RUS	0.69	25.86	0.42	Q
5	2	2	LOEVBERG Marte	30 APR 1999	NOR	0.67	26.08	0.64	q
6	2	3	KANERVO Reetta	22 DEC 1999	FIN	0.71	26.16	0.72	q
7	2	6	FRYCKOWSKA Natalia	12 FEB 1999	POL	0.69	26.19	0.75	q
8	2	1	JANSSEN Frederique	21 DEC 1999	NED	0.74	26.29	0.85	q
9	1	3	JARUSEVICIUTE Diana	27 APR 1999	LTU	0.71	26.41	0.97	
10	1	6	ZINNECKER Jana	26 JAN 1999	GER	0.63	26.47	1.03	
11	1	2	ERTAN Almina	13 MAR 1999	TUR	0.64	26.51	1.07	
12	1	7	KOIVU Sini	29 JUL 1999	FIN	0.68	26.53	1.09	
13	2	7	SEEMANOVA Barbora	1 APR 2000	CZE	0.66	26.55	1.11	
14	2	8	NIEWIADOMSKA A M	28 DEC 1999	POL	0.72	26.63	1.19	
15	1	1	TESCH Josephine	3 DEC 1999	GER	0.76	26.67	1.23	
16	1	8	PETKOVA Diana	10 JUN 2000	BUL	0.78	26.78	1.34	

LEGEND

ER European recordR.T. Reaction time

GR European Games RecordWJ World Junior record

q Qualified for the next phase

WR World record

Q Qualified for the next phase



SWW010200_74A 1.0

















FRI 26 JUN 2015 17:36

Swimming Üzgüçülük

-- - --

Men's 50m Backstroke Kişilər 50 metr arxası üstə üzmə

Semifinals

yarımfinal yarışları



Results Summary

EVENT NUMBER 29

	Record	Name	NOC Code	Location	Date
WR	24.04	TANCOCK Liam	GBR	Rome (ITA)	2 AUG 2009
ER	24.04	TANCOCK Liam	GBR	Rome (ITA)	2 AUG 2009
WJ	25.09	RYLOV Evgeny	RUS	Nanjing (CHN)	20 AUG 2014
GR	25.78	GLINTA Robert	ROU	Baku (AZE)	26 JUN 2015

Semifinals

Rank	Heat	Lane	Name	Date of Birth	NOC Code	R.T.	Time	Time Behind	
1	1	4	SHOPIN Filipp	9 SEP 1997	RUS	0.54	25.67		Q GR
2	2	5	ULRICH Marek	12 JAN 1997	GER	0.79	25.73	0.06	Q
3	1	5	KHLOPTSOV Andrii	10 DEC 1998	UKR	0.77	25.84	0.17	Q
4	2	4	GLINTA Robert	18 APR 1997	ROU	0.60	25.86	0.19	Q
5	1	3	SOFIANIDIS Nikolaos	25 APR 1998	GRE	0.73	26.03	0.36	q
6	2	6	ROMERO BARRIOS Javier	22 OCT 1997	ESP	0.60	26.12	0.45	q
7	1	7	KOMLENIC Kristian	24 JUN 1997	CRO	0.69	26.20	0.53	q
8	2	3	BRAUNSCHWEIG Ole	15 NOV 1997	GER	0.81	26.34	0.67	q
9	2	1	GUSSEV Andrei	11 JUL 1997	EST	0.70	26.40	0.73	
10	1	6	TSMYH Mikita	15 APR 1997	BLR	0.67	26.41	0.74	
11	2	2	FRANTA Tomas	18 APR 1998	CZE	0.62	26.57	0.90	
12	1	2	FREDRIKSSON Petter	24 FEB 1997	SWE	0.74	26.62	0.95	
13	2	8	MORA Lorenzo	30 SEP 1998	ITA	0.73	26.66	0.99	
14	2	7	OSINA Marek	4 JUN 1998	CZE	0.58	26.73	1.06	
15	1	1	HANTJOGLU Cristiano	12 NOV 1998	ITA	0.59	26.74	1.07	
16	1	8	LOPES Gabriel	15 MAY 1997	POR	0.70	26.86	1.19	

LEGEND

ER European recordR.T. Reaction time

GR European Games RecordWJ World Junior record

u

q Qualified for the next phaseWR World record

Q

Qualified for the next phase



















FRI 26 JUN 2015 17:44

Swimming Üzgüçülük

Women's 100m Backstroke Qadınlar 100 metr arxası üstə üzmə

Semifinals

yarımfinal yarışları



Results Summary

EVENT NUMBER 30

	Record	Split	Name	NOC Code	Location	Date
WR	58.12	28.71	SPOFFORTH Gemma	GBR	Rome (ITA)	28 JUL 2009
ER	58.12	28.71	SPOFFORTH Gemma	GBR	Rome (ITA)	28 JUL 2009
WJ	59.89	29.58	USTINOVA Daria	RUS	Moscow (RUS)	23 APR 2015
GR	1:01.39	30.11	KAMENEVA Mariia	RUS	Baku (AZE)	25 JUN 2015

Semifinals

Rank	Heat	Lane	Name	Date of Birth	NOC Code	R.T.	50m	Time	Time Behind	
1	2	4	KAMENEVA Mariia	27 MAY 1999	RUS	0.64	30.11	1:01.57 31.46		Q
2	1	4	EGOROVA Polina	25 FEB 2000	RUS	0.61	30.29	1:01.97 31.68	0.40	Q
3	2	5	MAHIEU Pauline	13 MAR 1999	FRA	0.75	30.56	1:02.07 31.51	0.50	Q
4	1	5	KOLESNYKOVA Maryna	15 FEB 2000	UKR	0.68	30.46	1:02.34 31.88	0.77	Q
5	1	3	TJONK Iris	13 APR 2000	NED	0.65	30.70	1:03.00 32.30	1.43	
6	1	2	QUAGLIERI Tania	4 DEC 2000	ITA	0.70	30.54	1:03.25 32.71	1.68	•
7	1	6	MATYASOVSZKY Dalma	23 MAR 1999	HUN	0.76	31.05	1:03.36 32.31	1.79	
8	2	3	ROSSI Martina	7 NOV 2000	ITA	0.68	30.92	1:03.62 32.70	2.05	q
9	2	6	PILHATSCH Caroline	1 MAR 1999	AUT	0.69	30.64	1:03.83 33.19	2.26	
10	2	2	TOMOVA Boyana	9 FEB 1999	BUL	0.70	31.09	1:03.98 32.89	2.41	
11	1	7	NEUBERT Lia	24 FEB 2000	GER	0.57	30.97	1:04.42 33.45	2.85	
12	2	7	SHERWIN Rebecca	14 JUN 2000	GBR	0.64	30.92	1:04.56 33.64	2.99	
13	2	1	AUGENSTEIN Jana	16 JUN 1999	GER	0.75	31.32	1:04.57 33.25	3.00	
14	2	8	BIERRE Victoria	23 AUG 2000	DEN	0.65	31.18	1:04.65 33.47	3.08	
15	1	8	SACHA Ioanna	22 JUN 1999	GRE	0.71	31.02	1:04.73 33.71	3.16	
16	1	1	DOBOS Dorottya	14 JUL 2000	HUN	0.73	31.23	1:04.76 33.53	3.19	

LEGEND

ER European record R.T. Reaction time

GR WJ

European Games Record World Junior record

Qualified for the next phase

WR World record Qualified for the next phase



















FRI 26 JUN 2015 17:52

Swimming Üzgüçülük

Men's 100m Butterfly

Kişilər 100 metr batterflay

Semifinals yarımfinal yarışları



Results Summary

EVENT NUMBER 33

	Record	Split	Name	NOC Code	Location	Date
WR	49.82	23.36	PHELPS Michael	USA	Rome (ITA)	1 AUG 2009
ER	49.95	22.69	CAVIC Milorad	SRB	Rome (ITA)	1 AUG 2009
WJ	52.25	24.39	PAKHOMOV Daniil	RUS	Baku (AZE)	26 JUN 2015
GR	52.25	24.39	PAKHOMOV Daniil	RUS	Baku (AZE)	26 JUN 2015

Semifinals

Rank	Heat	Lane	Name	Date of Birth	NOC Code	R.T.	50m	Time	Time Behind	
1	2	4	PAKHOMOV Daniil	5 AUG 1998	RUS	0.67	24.29	52.13 27.84		GR,WJ Q
2	1	4	LOZANO MATEOS Alberto	18 AUG 1998	ESP	0.61	24.99	53.23 28.24	1.10	Q
3	2	5	ANTIPOV Daniil	2 JUL 1997	RUS	0.68	25.11	53.67 28.56	1.54	Q
4	1	5	CARINI Giacomo	2 JUL 1997	ITA	0.69	25.44	53.79 28.35	1.66	Q
5	2	6	CHUDY Michal	21 JUN 1997	POL	0.70	25.12	53.96 28.84	1.83	q
6	2	3	PESOCKIS Arturs	27 NOV 1997	LAT	0.67	25.34	53.99 28.65	1.86	q
7	1	3	ZAITSEV Daniel	13 DEC 1997	EST	0.59	25.05	54.05 29.00	1.92	q
8	2	7	VANGOETSENHOVEN Dries	8 JUL 1997	BEL	0.69	25.46	54.28 28.82	2.15	q
9	2	1	SCHOEN Paulus	29 MAR 1998	GER	0.74	25.52	54.42 28.90	2.29	
10	1	6	GARZOTTO Guillaume	17 APR 1997	FRA	0.64	25.78	54.54 28.76	2.41	
11	2	2		2 JAN 1997	GER	0.68	25.69	54.58 28.89	2.45	
12	1	1	STEFANIK Vladimir	8 JAN 1998	SVK	0.70	25.81	54.59 28.78	2.46	
13	1	7	LUCEV Ante	13 JUN 1997	CRO	0.70	25.50	54.75 29.25	2.62	
14	1	2	MILCEVIC Filip	25 JUL 1997	AUT	0.69	25.14	54.76 29.62	2.63	
15	2	8	FERRARO Christian	13 NOV 1997	ITA	0.66	25.71	55.50 29.79	3.37	
16	1	8	MARSAU Matthias	25 NOV 1997	FRA	0.75	26.22	55.59 29.37	3.46	

ER European record

R.T. Reaction time

GR European Games Record WJ World Junior record

Qualified for the next phase

WR World record Qualified for the next phase



Timing and Results provided by TISSOT



SWM021200_74A 1.0

















FRI 26 JUN 2015 18:00

Swimming

Üzgüçülük

Women's 200m Individual Medley

Qadınlar 200 metr Individual Medley

Semifinals

yarımfinal yarışları



Results Summary

EVENT NUMBER 32

	Record		Splits		Name	NOC Code	Location	Date
WR	2:06.15	27.72	59.24	1:36.31	KUKORS Ariana	USA	Rome (ITA)	27 JUL 2009
ER	2:07.46	27.74	1:00.08	1:37.54	HOSSZU Katinka	HUN	Rome (ITA)	27 JUL 2009
WJ	2:11.83	28.85	1:02.52	1:40.66	SMALL Meghan N	USA	Irvine (USA)	10 AUG 2014
GR	2:16.34	29.59	1:04.02	1:44.29	CUSINATO Ilaria	ITA	Baku (AZE)	26 JUN 2015

Semifinals

Rank	Heat	Lane	Name	Date of Birth	NOC Code	R.T.	50m	100m	150m	Time	Time Behind
1	2	4	CUSINATO Ilaria	5 OCT	ITA	0.71	28.97	1:03.05	1:42.19	2:14.35	GR
				1999				34.08	39.14	32.16	Q
2	1	4	MROZINSKI Julia	16 FEB	GER	0.67	29.01	1:04.16	1:44.98	2:15.02	0.67 Q
				2000				35.15	40.82	30.04	
3	1	5	WOOD Abbie	2 MAR	GBR	0.77	28.92	1:04.38	1:43.75	2:15.34	0.99 Q
				1999				35.46	39.37	31.59	
4	2	6	WOLTERS Maxine	25 MAY	GER	0.77	28.95	1:02.58	1:43.15	2:15.39	1.04 Q
				1999				33.63	40.57	32.24	
5	2	3	FRANCESCHI Sara	1 FEB	ITA	0.77	29.55	1:04.12	1:43.80	2:15.85	1.50 q
	0	_	0051/40 4 :	1999	000	0.70	00.50	34.57	39.68	32.05	0.04
6	2	5	CREVAR Anja	24 MAY	SRB	0.72	29.52	1:03.85	1:44.12	2:16.56	2.21 q
-	1	2	COATES Carmin	2000	CDD	0.75	29.90	34.33 1:05.99	40.27 1:45.24	32.44	0.40
7	1	3	COATES Georgia	19 FEB 1999	GBR	0.75	29.90	36.09	39.25	2:16.75 31.51	2.40 q
8	1	7	LEBL llektra Varvara	12 FEB	GRE	0.66	28.81	1:03.61	1:44.65	2:16.97	2.62 q
0	'	,	LEBL Hektra Varvara	1999	GKE	0.00	20.01	34.80	41.04	32.32	2.02 q
9	1	6	GORIS Lotte	20 MAR	BEL	0.75	29.34	1:06.97	1:48.04	2:19.46	5.11
3	'	U	GONIO LOtte	2000	DLL	0.75	20.01	37.63	41.07	31.42	5.11
10	1	1	KLANCAR Neza	19 FEB	SLO	0.85	31.27	1:09.78	1:48.99	2:20.83	6.48
	•		REAROAK NOZU	2000	OLO	0.00	0	38.51	39.21	31.84	0.40
11	2	2	MARTI FERNANDEZ Laia	1 DEC	ESP	0.67	29.77	1:06.94	1:47.44	2:20.92	6.57
				2000				37.17	40.50	33.48	
12	2	7	TIENSTRA Marieke	3 MAY	NED	0.79	29.55	1:05.73	1:48.64	2:21.16	6.81
				1999				36.18	42.91	32.52	
13	1	2	MAESO VALDES Rosa Maria	24 JAN	ESP	0.74	30.07	1:05.20	1:47.23	2:21.22	6.87
				1999				35.13	42.03	33.99	
14	2	1	NENONEN Sohvi	19 JUN	FIN	0.69	29.11	1:05.85	1:47.24	2:21.48	7.13
				1999				36.74	41.39	34.24	
15	1	8	SZTANKOVICS Dora	8 MAR	HUN	0.80	29.96	1:05.98	1:48.97	2:23.42	9.07
				1999				36.02	42.99	34.45	
16	2	8	GOMES AZEVEDO Madalena	8 FEB	POR	0.76	30.84	1:07.87	1:52.81	2:25.69	11.34
				1999				37.03	44.94	32.88	

LEGEND

ER European record R.T. Reaction time

GR European Games Record WJ

World Junior record

Qualified for the next phase

WR World record Qualified for the next phase



















FRI 26 JUN 2015 18:11

Swimming

Üzgüçülük

Men's 200m Freestyle

Kişilər 200 metr sərbəst üsul

Semifinals

yarımfinal yarışları



Results Summary

EVENT NUMBER 31

	Record		Splits		Name	NOC Code	Location	Date
WR	1:42.00	24.23	50.12	1:16.30	BIEDERMANN Paul	GER	Rome (ITA)	28 JUL 2009
ER	1:42.00	24.23	50.12	1:16.30	BIEDERMANN Paul	GER	Rome (ITA)	28 JUL 2009
WJ	1:47.23				SAKATA Reo	JPN	Yokohama (JPN)	7 SEP 2014
GR	1:49.29	25.84	53.66	1:21.38	STEPANOV Elisei	RUS	Baku (AZE)	26 JUN 2015

Semifinals

Rank	Heat	Lane	Name	Date of Birth	NOC Code	R.T.	50m	100m	150m	Time	Time Behind
			OTED ANOVEW			0.70	05.50	50.47	4.04.00	4 40 40	
1	2	4	STEPANOV Elisei	6 JUN	RUS	0.70	25.52	53.17	1:21.08	1:49.43	Q
•	0	_	KUDI E O	1997	000	0.00	05.00	27.65	27.91	28.35	0.07.0
2	2	5	KURLE Cameron	19 JUL	GBR	0.69	25.93	53.80	1:21.52	1:49.50	0.07 Q
2	4	_	CNECIDEV Niles Issue	1997	DLIC	0.70	25.00	27.87	27.72 1:21.78	27.98	0.44.0
3	1	5	SNEGIREV Nikolay	4 JAN 1997	RUS	0.78	25.89	53.60 27.71		1:49.57	0.14 Q
	4	4	CCOTT D		CDD	0.07	25.85	53.58	28.18 1:21.60	27.79	0.00.0
4	1	4	SCOTT Duncan	6 MAY 1997	GBR	0.67	25.65	27.73	28.02	1:50.11	0.68 Q
-	0	0	\/\\\AQ FQFA M		FOD	0.00	00.00			28.51	4.40
5	2	3	VIVAS EGEA Marc	26 AUG 1997	ESP	0.68	26.38	54.41 28.03	1:22.71 28.30	1:50.55 27.84	1.12 q
•	0	0	ADNOT Metause Mishel		DOL	0.75	26.61				4.70
6	2	б	ARNDT Mateusz Michal	22 MAY 1998	POL	0.75	20.01	54.94 28.33	1:23.38 28.44	1:51.13 27.75	1.70 q
-	0	4	DIMITDIOLI Dissitui e e		ODE	0.70	26.01	20.33 54.43			4.70
7	2	1	DIMITRIOU Dimitrios	31 JUL 1997	GRE	0.72	20.01		1:23.16	1:51.21	1.78 q
•	0	-	MEQUIFIC		17.4	0.07	26.63	28.42 54.65	28.73 1:22.92	28.05	4.04
8	2	/	MEGLI Filippo	10 MAY 1997	ITA	0.67	20.03		28.27	1:51.24	1.81 q
•		0	057440 5		TUD	0.74	26.22	28.02 54.22	1:22.94	28.32	0.00
9	1	3	GEZMIS Erge	17 JAN 1998	TUR	0.71	20.22	28.00	28.72	1:51.63	2.20
40	0	0	BUILDI DEI MONTE OUT		FOD	0.70	00.40			28.69	0.04
10	2	2	PUJOL BELMONTE Guillem	13 FEB 1997	ESP	0.70	26.19	54.45 28.26	1:23.29	1:51.74 28.45	2.31
44	4	7	DDANDT Manite		OED	0.74	06.74	26.26 55.17	28.84		0.40
11	1	/	BRANDT Moritz	13 AUG 1998	GER	0.71	26.71		1:23.72	1:51.89	2.46
40	0	0	MALTED Kanadanda		OFD	0.70	25.42	28.46	28.55	28.17	0.50
12	2	8	WALTER Konstantin	21 MAR 1997	GER	0.70	25.42	53.63 28.21	1:22.63 29.00	1:52.02 29.39	2.59
40			DEMOAD DI-		01.0	0.00	26.00	54.50	1:23.87		0.07
13	1	1	DEMSAR Blaz	23 MAR 1997	SLO	0.69	20.00	28.50	29.37	1:52.80 28.93	3.37
4.4	4	0	DODICANI IENIO Valantin		חבו	0.70	26.67				0.47
14	1	6	BORISAVLJEVIC Valentin	2 MAY 1997	BEL	0.72	26.67	55.01 28.34	1:24.14 29.13	1:52.90 28.76	3.47
45	4	0	MOZZINI VELLEN Andre -		CLII	0.70	26.66				2.52
15	1	8	MOZZINI VELLEN Andrea	26 OCT 1998	SUI	0.72	∠0.00	55.21 28.55	1:24.51 29.30	1:52.96 28.45	3.53
46	4	0	TULIS Themas		DEI	0.66	25.20				4.06
16	1	2	THIJS Thomas	17 JUN 1997	BEL	0.66	25.29	53.27 27.98	1:23.36 30.09	1:54.29 30.93	4.86

LEGEND

ER European record R.T. Reaction time

GR European Games Record WJ World Junior record

Qualified for the next phase WR World record

Qualified for the next phase

SWM012200_74A 1.0

















FRI 26 JUN 2015 18:21

Swimming Üzgüçülük

Women's 100m Breaststroke

Qadınlar 100 metr bras

Semifinals

yarımfinal yarışları



Results Summary

EVENT NUMBER 34

	Record	Split	Name	NOC Code	Location	Date
WR	1:04.35	29.97	MEILUTYTE Ruta	LTU	Barcelona (ESP)	29 JUL 2013
ER	1:04.35	29.97	MEILUTYTE Ruta	LTU	Barcelona (ESP)	29 JUL 2013
WJ	1:05.21		MEILUTYTE Ruta	LTU	Sheffield (GBR)	10 AUG 2014
GR	1:08.58	32.82	ASTASHKINA Maria	RUS	Baku (AZE)	25 JUN 2015

Semifinals

Rank	Heat	Lane	Name	Date of Birth	NOC Code	R.T.	50m	Time	Time Behind	
1	2	4	ASTASHKINA Maria	5 APR 1999	RUS	0.66	32.23	1:07.88		GR
2	2	5	VERONA Giulia	22 JAN 1999	ITA	0.70	33.16	35.65 1:09.44 36.28	1.56	Q Q
3	1	4	CHIKUNOVA Daria	12 APR 1999	RUS	0.80	33.53	1:09.65 36.12	1.77	Q
4	2	3	BLACK Layla	2 AUG 2000	GBR	0.69	33.41	1:09.84 36.43	1.96	q
5	1	5	CAIN Emma	8 AUG 1999	GBR	0.69	33.74	1:10.21 36.47	2.33	Q
6	2	1	VOVK Tara	15 FEB 2000	SLO	0.70	33.12	1:11.50 38.38	3.62	q
7	1	7	GARCIA ESTRELLA Paula	1 FEB 1999	ESP	0.74	33.67	1:11.58 37.91	3.70	q
8	1	3	SAMANCI Beste	21 FEB 2000	TUR	0.76	33.40	1:11.72 38.32	3.84	?
8	1	6	PEDERSEN Josefine	17 MAY 1999	DEN	0.69	33.76	1:11.72 37.96	3.84	?
10	1		KELSCH Laura	1 JUL 1999	GER	0.70	32.90	1:11.73 38.83	3.85	
11	2	2	HERVE Nolwenn	16 MAR 1999	FRA	0.75	33.60	1:11.75 38.15	3.87	
12	2	6	BRAATHEN Ariel	28 MAY 1999	NOR	0.63	33.99	1:11.99 38.00	4.11	
13	2	7	PEREIRA Raquel	6 JAN 2000	POR	0.71	34.22	1:12.02 37.80	4.14	
14	2	8	MIKHALAP Viktoryia	9 MAR 1999	BLR	0.75	33.94	1:12.19 38.25	4.31	
15	1	1	MICHELS Lise	3 APR 1999	BEL	0.74	34.20	1:12.30 38.10	4.42	
16	1	8	SCHOUTEN Tes	31 DEC 2000	NED	0.77	33.14	1:12.78 39.64	4.90	

LEGEND

ER European record R.T. Reaction time

GR European Games Record WJ World Junior record

Qualified for the next phase WR World record

Q Qualified for the next phase ?

Involved in swim-off



















FRI 26 JUN 2015 18:29

Swimming

Üzgüçülük

Men's 200m Backstroke

Kişilər 200 metr arxası üstə üzmə

Final final yarışı



Results

EVENT NUMBER 23

	Record		Splits		Name	NOC Code	Location	Date
WR	1:51.92	26.52	54.90	1:23.30	PEIRSOL Aaron	USA	Rome (ITA)	31 JUL 2009
ER	1:54.24	27.87	56.39	1:25.36	KAWECKI Radoslaw	POL	Barcelona (ESP)	2 AUG 2013
WJ	1:56.94	27.72	57.76	1:27.42	LI Guangyuan	CHN	Nanjing (CHN)	22 AUG 2014
GR	1:57.53	27.46	57.16	1:27.41	GREENBANK Luke	GBR	Baku (AZE)	25 JUN 2015

Final

Rank	Lane	Name	NOC Code	R.T.	50m	100m	150m	Time	Time Behind
1	4	GREENBANK Luke	GBR	0.63	(1) 27.10	(1) 56.30	(1) 1:26.27	1:56.89	GR,W
						29.20	29.97	30.62	
2	6	TSMYH Mikita	BLR	0.70	(2) 27.53	(3) 57.84	(2) 1:28.49	1:59.46	2.57
						30.31	30.65	30.97	
3	2	LARIN Roman	RUS	0.66	(3) 27.92	(6) 58.72	(5) 1:29.51	1:59.60	2.71
						30.80	30.79	30.09	
4	5	SKIERKA Jakub Daniel	POL	0.61	(6) 28.21	(4) 58.23	(3) 1:28.83	1:59.78	2.89
						30.02	30.60	30.95	
5	3	HULME Joe	GBR	0.72	(5) 28.17	(5) 58.57	(4) 1:29.22	2:00.16	3.27
						30.40	30.65	30.94	
6	1	FREDRIKSSON Petter	SWE	0.73	(8) 28.59	(8) 59.46	(7) 1:30.40	2:01.20	4.31
						30.87	30.94	30.80	
7	8	BIETTI Jacopo	ITA	0.76	(4) 28.06	(2) 57.76	(6) 1:29.52	2:01.33	4.44
						29.70	31.76	31.81	
8	7	SZUCSIK Bence	HUN	0.62	(7) 28.28	(7) 58.81	(8) 1:30.45	2:01.62	4.73
						30.53	31.64	31.17	

LEGEND

ER European record
WR World record

GR European Games Record

R.T. Reaction time

WJ World Junior record



SWM042101_73A1 1.0

















FRI 26 JUN 2015 18:35

Swimming

Üzgüçülük

Women's 200m Freestyle

Qadınlar 200 metr sərbəst üsul





Results

EVENT NUMBER 22

	Record		Splits		Name	NOC Code	Location	Date
WR	1:52.98	27.34	55.60	1:24.38	PELLEGRINI Federica	ITA	Rome (ITA)	29 JUL 2009
ER	1:52.98	27.34	55.60	1:24.38	PELLEGRINI Federica	ITA	Rome (ITA)	29 JUL 2009
WJ	1:55.16	27.66	56.64	1:26.22	LEDECKY Kathleen	USA	Irvine (USA)	7 AUG 2014
GR	1:59.42	28.38	58.72	1:29.52	OPENYSHEVA Arina	RUS	Baku (AZE)	25 JUN 2015

Final

Rank	Lane	Name	NOC Code	R.T.	50m	100m	150m	Time	Time Behind
1	4	OPENYSHEVA Arina	RUS	0.67	(2) 27.75	(2) 57.04 29.29	(2) 1:27.72 30.68	1:58.22 30.50	GR
2	5	STEENBERGEN Marrit	NED	0.85	(1) 27.42	(1) 56.57 29.15	(1) 1:27.03 30.46	1:58.99 31.96	0.77
3	8	KULLMANN Leonie	GER	0.70	(6) 28.50	(6) 58.94 30.44	(3) 1:29.51 30.57	1:59.77 30.26	1.55
4	1	GOTTWALD Katrin	GER	0.75	(4) 28.31	(3) 58.67 30.36	(4) 1:29.97 31.30	2:00.64 30.67	2.42
5	2	KIRPICHNIKOVA Anastasiia	RUS	0.80	(7) 28.65	(5) 58.92 30.27	(5) 1:30.19 31.27	2:01.98 31.79	3.76
6	3	CANO MINARRO Marta	ESP	0.66	(3) 28.11	(4) 58.79 30.68	(6) 1:30.45 31.66	2:02.15 31.70	3.93
7	6	HIBBOTT Holly	GBR	0.79	(8) 28.77	(8) 59.76 30.99	(7) 1:31.28 31.52	2:02.24 30.96	4.02
8	7	SEEMANOVA Barbora	CZE	0.73	(5) 28.48	(7) 59.47 30.99	(8) 1:31.45 31.98	2:03.07 31.62	4.85

LEGEND

ER European record WR World record

GR European Games Record

R.T. Reaction time

WJ World Junior record



SWW012101_73A1 1.0

















FRI 26 JUN 2015 18:41

Swimming Üzgüçülük

Men's 100m Breaststroke

Kişilər 100 metr bras

Semifinals

yarımfinal yarışları



Results Summary

EVENT NUMBER 35

	Record	Split	Name	NOC Code	Location	Date
WR	57.92	27.04	PEATY Adam	GBR	London (GBR)	17 APR 2015
ER	57.92	27.04	PEATY Adam	GBR	London (GBR)	17 APR 2015
WJ	1:00.84	28.69	CHUPKOV Anton	RUS	Nanjing (CHN)	17 AUG 2014
GR	1:00.94	28.95	CHUPKOV Anton	RUS	Baku (AZE)	26 JUN 2015

Semifinals

Rank	Heat	Lane	Name	Date of Birth	NOC Code	R.T.	50m	Time	Time Behind	
1	2	4	CHUPKOV Anton	22 FEB 1997	RUS	0.67	28.71	1:00.95 32.24		Q
2	2	5	SIDLAUSKAS Andrius	6 APR 1997	LTU	0.74	28.46	1:00.99 32.53	0.04	Q
3	1	4	ATTWOOD Charlie	16 AUG 1997	GBR	0.78	28.91	1:01.77 32.86	0.82	Q
4	2	3	SUCHKOV Egor	3 JUN 1997	RUS	0.67	29.17	1:02.15 32.98	1.20	q
5	1	3	CAERTS Basten	27 OCT 1997	BEL	0.67	29.33	1:02.34 33.01	1.39	Q
6	1	5	BJERG Tobias	21 APR 1998	DEN	0.65	29.35	1:02.39 33.04	1.44	q
7	2	7	ARENTEWICZ Jacek Janusz	25 JAN 1997	POL	0.72	29.61	1:02.75 33.14	1.80	q
8	2	6	BALDISSERI Alex	8 SEP 1997	ITA	0.69	29.48	1:02.98 33.50	2.03	q
9	2	2	DAVIES Luke	14 JAN 1997	GBR	0.71	29.73	1:03.21 33.48	2.26	
10	1	1	BOBROVS Daniils	8 OCT 1997	LAT	0.68	30.16	1:03.22 33.06	2.27	
11	2	1	GREVE Philip	4 APR 1998	DEN	0.68	29.49	1:03.34 33.85	2.39	
12	1	2	ROTHBAUER Christopher	29 JAN 1998	AUT	0.73	29.91	1:03.42 33.51	2.47	
13	1	7	GRIGALIUNAS Paulius	9 JUN 1997	LTU	0.67	29.80	1:03.46 33.66	2.51	
14	2	8	JELTYAKOV Anton	6 NOV 1997	AZE	0.66	29.65	1:03.79 34.14	2.84	
15	1	8	SCHMIDT Leo	15 SEP 1997	GER	0.71	30.25	1:04.10 33.85	3.15	
	1	6	GLADISHEV Iliya	13 SEP 1997	ISR			DSQ		

LEGEND

DSQ Disqualified

Qualified for the next phase

ER European recordR.T. Reaction time

GR European Games RecordWJ World Junior record

q Qualified for the next phase

WR World record



SWM031200_74A 1.0

















FRI 26 JUN 2015 18:57

Swimming

Üzgüçülük

Women's 100m Butterfly

Qadınlar 100 metr batterflay

Final final yarışı



Results

EVENT NUMBER 24

	Record	Split	Name	NOC Code	Location	Date
WR	55.98	26.39	VOLLMER Dana	USA	London (GBR)	29 JUL 2012
ER	56.06	26.94	SJOESTROEM Sarah	SWE	Rome (ITA)	27 JUL 2009
WJ	56.61	26.81	CHEN Xinyi	CHN	Incheon (KOR)	23 SEP 2014
GR	59.67	27.68	EGOROVA Polina	RUS	Baku (AZE)	25 JUN 2015

Final

Rank	Lane	Name	NOC Code	R.T.	50m	Time	Time Behind
1	4	EGOROVA Polina	RUS	0.70	(2) 28.09	59.36 31.27	GR
2	5	CLYNES Amelia	GBR	0.72	(8) 28.87	1:00.12 31.25	0.76
3	6	LEBL llektra Varvara	GRE	0.66	(3) 28.11	1:00.54 32.43	1.18
3	7	STEPHENS Laura	GBR	0.70	(5) 28.35	1:00.54 32.19	1.18
5	3	BALBUENA HEREDIA Carmen	ESP	0.65	(4) 28.27	1:00.58 32.31	1.22
6	1	ZINNECKER Jana	GER	0.62	(1) 28.06	1:00.60 32.54	1.24
7	2	CHESNOKOVA Alexandra	RUS	0.69	(6) 28.61	1:00.81 32.20	1.45
8	8	ROSVALL Hanna	SWE	0.72	(7) 28.79	1:01.60 32.81	2.24

LEGEND

ER European record WR World record

GR European Games Record

R.T. Reaction time

WJ World Junior record



SWW021101_73A1 1.0

















FRI 26 JUN 2015 19:09

Swimming Üzgüçülük

Men's 800m Freestyle

Kişilər 800 metr sərbəst üsul






Results Summary

EVENT NUMBER 37

	Record		Splits		Name	NOC Code	Location	Date
WR	7:32.12	55.20	1:52.55	3:46.79	ZHANG Lin	CHN	Rome (ITA)	29 JUL 2009
ER	7:42.74				DETTI Gabriele	ITA	Riccione (ITA)	8 APR 2014
WJ	7:45.67				Target Time			28 AUG 2013
GR	8:04.57	57.93	1:59.07	4:01.05	RASOVSZKY Kristof	HUN	Baku (AZE)	26 JUN 2015

Rank	Heat	Lane Name			Date of Birth	NOC Code	R.T.	Time	Time Behind
1	3	4 D'ORIA	NO Nicolas		5 MAY 1997	FRA	0.69	7:59.87	GR
50m	27.27	100m 57.25	150m 1:27.38	200m 1:57.81			350m 3:29.19	400m 3:59.46	
450 4		29.98	30.13	30.43	30.44		30.10	30.27	
450m 4	29.37	500m 4:59.90 30.53	550m 5:30.00 30.10	600m 6:00.50 30.50	650m 6:30.67 30.17		750m 7:31.53 30.23	28.34	
									4.00
_	27.67	100m 57.45	GUEZ MESA Ma 150m 1:27.84	200m 1:57.93	12 FEB 1997 250m 2:28.24	300m 2:58.88	0.68 350m 3:29.51	8:01.73 400m 4:00.04	1.86
30111	21.01	29.78	30.39	30.09	30.31		30.63	30.53	
450m 4	:30.50	500m 5:01.09	550m 5:31.84	600m 6:02.72			750m 7:33.01	00.00	
	30.46	30.59	30.75	30.88	30.28	30.40	29.61	28.72	
3	3	3 MUEHL	LEITNER Henni	ing	15 JUL 1997	GER	0.77	8:04.33	4.46
50m	27.89	100m 57.84	150m 1:28.30	200m 1:58.98	250m 2:29.65	300m 3:00.47	350m 3:31.34	400m 4:02.39	
		29.95	30.46	30.68			30.87	31.05	
450m 4		500m 5:03.14	550m 5:33.72	600m 6:04.15			750m 7:35.78		
	30.45	30.30	30.58	30.43			30.29	28.55	
-	2		SZKY Kristof		27 MAR 1997		0.77	8:04.57	4.70
50m	27.87	100m 57.93	150m 1:28.61	200m 1:59.07			350m 3:30.66	400m 4:01.05	
450mm 4	.24.00	30.06 500m 5:02.25	30.68 550m 5:33.37	30.46	30.54		30.60	30.39	
450m 4	30.94	30.26	31.12	600m 6:04.32 30.95	650m 6:35.63 31.31		750m 7:36.08 30.16	28.49	
				30.93					4.05
	3		JMOV Ernest 150m 1:27.08	000 4-57-40	2 JAN 1997 250m 2:28.05		0.75 350m 3:29.58	8:04.72	4.85
bum	27.22	100m 56.87 29.65	30.21	200m 1:57.49 30.41			350m 3:29.58 30.66	400m 4:00.19 30.61	
450m 4	:31.08	500m 5:01.97	550m 5:32.81	600m 6:03.97	650m 6:34.80		750m 7:36.13	30.01	
	30.89	30.89	30.84	31.16	30.83		30.40	28.59	
6	2	4 HINAW	I Marc		12 APR 1997	ISR	0.72	8:07.30	7.43
	28.05	100m 57.99	150m 1:28.30	200m 1:59.03			350m 3:31.25	400m 4:01.90	7.40
		29.94	30.31	30.73			30.81	30.65	
450m 4		500m 5:03.34	550m 5:34.11	600m 6:04.77	650m 6:36.09	700m 7:07.42	750m 7:38.02		
	30.68	30.76	30.77	30.66	31.32	31.33	30.60	29.28	
7	3	2 ROSAL	ES RODRIGUEZ	Z Ricardo	20 JUN 1997	ESP	0.65	8:07.36	7.49
50m	27.27	100m 57.06	150m 1:27.27	200m 1:57.89			350m 3:29.96	400m 4:00.57	
		29.79	30.21	30.62			30.64	30.61	
450m 4	30.61	500m 5:01.93 30.75	550m 5:32.77 30.84	600m 6:03.80 31.03	650m 6:34.83 31.03		750m 7:36.75 31.08	30.61	
				31.03					0.40
-	3	1 DRUZH			23 APR 1998		0.69	8:08.36	8.49
50m	26.80	100m 56.45 29.65	150m 1:26.73 30.28	200m 1:57.85 31.12			350m 3:30.62 30.88	400m 4:01.93 31.31	
450m 4	.33 N2	29.65 500m 5:04.29	550m 5:35.30	600m 6:06.57			750m 7:39.09	31.31	
	31.09	31.27	31.01	31.27	30.94	31.19	30.39	29.27	
9	3	8 AMBRO	OS Lukas		4 APR 1997	ΔΙΙΤ	0.79	8:13.11	13.24
-	28.13	100m 58.23	150m 1:28.84	200m 1:59.31			350m 3:32.38	400m 4:03.68	10.24
00	20.10	30.10	30.61	30.47	30.89		31.24	31.30	
450m 4	:34.37	500m 5:06.18	550m 5:37.23	600m 6:09.54	650m 6:40.57	700m 7:12.71	750m 7:43.71		
	30.69	31.81	31.05	32.31	31.03	32.14	31.00	29.40	
10	3	6 BERME	L Thore		17 JUN 1998	GER	0.81	8:13.17	13.30
50m	27.28		150m 1:26.83	200m 1:57.20			350m 3:29.78	400m 4:00.75	
		29.50	30.05	30.37	30.66		30.99	30.97	
450m 4		500m 5:03.33	550m 5:34.89	600m 6:06.78	650m 6:39.04		750m 7:42.96	20.04	
	31.08	31.50	31.56	31.89	32.26		31.93	30.21	
	2		/IC Grega		5 NOV 1997		0.73	8:14.91	15.04
50m	28.51		150m 1:29.80	200m 2:00.91			350m 3:34.66	400m 4:06.22	
450m 4	.37 na	30.74 500m 5:08.58	30.55 550m 5:40.36	31.11 600m 6:11.83			31.36 750m 7:45.57	31.56	
								29.34	
	30.87	31.49	31.78	31.47	31.44	31.59	30.71	29.34	





SWM018100_74A 1.0

















FRI 26 JUN 2015 19:09

Swimming Üzgüçülük

Men's 800m Freestyle Kişilər 800 metr sərbəst üsul

Final final yarışı



Results Summary

EVENT NUMBER 37

Rank H	Heat	Lane	Name			Date of Birth	NOC Code	R.T.	Time	Time Behind
12	1	1	SCADI	AT Bogdan		8 OCT 1997	POLI	0.75	8:15.19	15.32
50m 2			57.94	150m 1:28.83	200m 1:59.78		300m 3:01.88	350m 3:33.25	400m 4:04.37	10.02
30111 2	7.00	10011	30.14	30.89	30.95	31.18	30.92	31.37	31.12	
450m 4:3	5.71	500m	5:07.16	550m 5:38.66	600m 6:10.28	650m 6:41.85	700m 7:13.32	750m 7:44.83	02	
	1.34		31.45	31.50	31.62	31.57	31.47	31.51	30.36	
13		2		ZEWSKI Adam		23 OCT 1997		0.75	8:17.48	17.61
										17.01
50m 28	8.51	100n	1 59.76	150m 1:30.83	200m 2:01.62	250m 2:32.56	300m 3:03.60	350m 3:34.60	400m 4:06.19	
450 4-0	7.54	F00	31.25 5:09.02	31.07	30.79	30.94	31.04	31.00	31.59	
450m 4:3	7.54 1.35	500111	31.48	550m 5:40.66 31.64	600m 6:12.57 31.91	650m 6:44.35 31.78	700m 7:15.82 31.47	750m 7:47.20 31.38	30.28	
										4= 00
14	_			ZAK Wiktor Gab				0.74	8:17.49	17.62
50m 28	8.16	100n	1 59.11	150m 1:29.88	200m 2:01.16		300m 3:03.93	350m 3:35.54	400m 4:07.32	
			30.95	30.77	31.28	31.21	31.56	31.61	31.78	
450m 4:39		500m	5:10.66	550m 5:42.34	600m 6:13.99	650m 6:45.56	700m 7:16.85	750m 7:47.60		
	1.70		31.64	31.68	31.65	31.57	31.29	30.75	29.89	
15	2	0	GIDSKE	EHAUG Erik		27 JAN 1997	NOR	0.76	8:18.21	18.34
50m 28	8.52	100n	59.22	150m 1:30.32	200m 2:01.38	250m 2:32.68	300m 3:04.07	350m 3:35.90	400m 4:07.59	
			30.70	31.10	31.06	31.30	31.39	31.83	31.69	
450m 4:39	9.48	500m	5:11.31	550m 5:42.95	600m 6:14.48	650m 6:46.36	700m 7:17.64	750m 7:48.77		
3	1.89		31.83	31.64	31.53	31.88	31.28	31.13	29.44	
16	2	5	JOHAN	SSON Victor		13 SEP 1998	SWE	0.70	8:19.67	19.80
50m 28			58.92	150m 1:30.15	200m 2:01.97	250m 2:33.53	300m 3:05.33	350m 3:37.20	400m 4:08.97	
00 2			30.78	31.23	31.82	31.56	31.80	31.87	31.77	
450m 4:40	0.75	500m	5:12.53	550m 5:44.32	600m 6:15.97	650m 6:47.82	700m 7:19.76	750m 7:50.48	• • • • • • • • • • • • • • • • • • • •	
3			31.78	31.79	31.65	31.85	31.94	30.72	29.19	
17		6		uilherme				0.76	8:19.89	20.02
				150m 1:30.74		250m 2:33.47	300m 3:04.90	350m 3:36.55		20.02
50m 28	0.70	10011	1 59.37 30.67	31.37	200m 2:02.05 31.31	31.42	31.43	31.65	400m 4:08.16 31.61	
450m 4:39	0.67	500m	5:10.92	550m 5:42.68	600m 6:14.04	650m 6:46.02	700m 7:17.58	750m 7:49.38	31.01	
	1.51	300111	31.25	31.76	31.36	31.98	31.56	31.80	30.51	
		•			31.30					00.04
18				YS Logan		18 APR 1997		0.73	8:21.91	22.04
50m 28	8.50	100n	1 59.79	150m 1:31.24	200m 2:02.57		300m 3:04.77	350m 3:36.38	400m 4:07.81	
			31.29	31.45	31.33	31.21	30.99	31.61	31.43	
450m 4:39		500m	5:11.32	550m 5:43.37	600m 6:15.43	650m 6:47.90	700m 7:20.03	750m 7:50.96	00.05	
3	1.64		31.87	32.05	32.06	32.47	32.13	30.93	30.95	
19	2	9	COUTIN	NHO Alexandre		26 MAY 1997	POR	0.71	8:22.72	22.85
50m 2	7.99	100n	1 58.25	150m 1:28.97	200m 2:00.92	250m 2:32.76	300m 3:04.83	350m 3:36.69	400m 4:09.20	
			30.26	30.72	31.95	31.84	32.07	31.86	32.51	
450m 4:40		500m	5:12.91	550m 5:44.40	600m 6:16.56	650m 6:48.37	700m 7:20.74	750m 7:52.47		
3	1.68		32.03	31.49	32.16	31.81	32.37	31.73	30.25	
20	2	2	GARAS	HCHENKO Kyry	rlo	16 APR 1998	UKR	0.82	8:23.80	23.93
50m 28	8.41		1 59.40	150m 1:30.39	200m 2:01.95	250m 2:33.20	300m 3:05.28	350m 3:37.19	400m 4:09.44	
			30.99	30.99	31.56	31.25	32.08	31.91	32.25	
450m 4:4	1.03	500m	5:13.33	550m 5:45.49	600m 6:18.14	650m 6:49.66	700m 7:21.94	750m 7:53.01		
3.	1.59		32.30	32.16	32.65	31.52	32.28	31.07	30.79	
21	1	2	PETRF	Bogdan		15 JAN 1997	ROU	0.77	8:24.71	24.84
50m 28			1 59.94	150m 1:31 27	200m 2:02.79			350m 3:37.94	400m 4:10.04	2-7.0-7
55111 20		10011	31.47	31.33	31.52	31.38	31.80	31.97	32.10	
450m 4:42	2.12	500m	5:14.28	550m 5:46.88	600m 6:19.18	650m 6:51.26	700m 7:23.31	750m 7:55.10	020	
	2.08		32.16	32.60	32.30	32.08	32.05	31.79	29.61	
22		E		N Frederik		20 FEB 1998				25.46
					200m 2:02 70			0.67	8:25.33	25.46
50m 28	0.09	TUUN	1 59.85	150m 1:31.11	200m 2:02.72	250m 2:34.46	300m 3:06.34	350m 3:38.28	400m 4:10.32	
450m 4:42	2 20	E00-	31.16	31.26	31.61	31.74	31.88 700m 7:22.98	31.94	32.04	
	2.38 2.06	muuc	5:14.53 32.15	550m 5:46.80 32.27	600m 6:19.00 32.20	650m 6:50.98 31.98	700m 7:22.98 32.00	750m 7:54.53	30.80	
					32.20			31.55		
23				VSKI Igor		11 JUL 1998		0.81	8:32.80	32.93
50m 29	9.33	100m	1:00.53	150m 1:32.45	200m 2:04.37	250m 2:36.68	300m 3:09.56	350m 3:42.47	400m 4:15.36	
			31.20	31.92	31.92	32.31	32.88	32.91	32.89	
	R UO	500m	5:21.15	550m 5:54.04	600m 6:26.92	650m 6:59.59	700m 7:31.97	750m 8:03.18		
450m 4:48	2.73	000111	33.06	32.89	32.88	32.67	32.38	31.21	29.62	





SWM018100_74A 1.0















Page 2 of 3



FRI 26 JUN 2015 19:09

Swimming

Üzgüçülük

Men's 800m Freestyle

Kişilər 800 metr sərbəst üsul

Final final yarışı



Results Summary

EVENT NUMBER 37

Rank Heat	Lane Name			Date of Birth	NOC Code	R.T.	Time	Time Behind
24 1	7 BJELLA	AND Eivind		14 NOV 1998	NOR	0.76	8:36.49	36.62
50m 28.64	100m 59.74	150m 1:31.07	200m 2:02.93	250m 2:34.77	300m 3:06.54	350m 3:38.97	400m 4:11.39	
	31.10	31.33	31.86	31.84	31.77	32.43	32.42	
450m 4:43.87	500m 5:16.87	550m 5:49.75	600m 6:23.11	650m 6:56.53	700m 7:30.19	750m 8:03.71		
32.48	33.00	32.88	33.36	33.42	33.66	33.52	32.78	
25 1	1 GRONE	BLOM Juho		14 FEB 1998	FIN	0.68	8:36.50	36.63
50m 28.83	100m 1:00.69	150m 1:32.48	200m 2:04.79	250m 2:37.02	300m 3:09.56	350m 3:42.08	400m 4:15.30	
	31.86	31.79	32.31	32.23	32.54	32.52	33.22	
450m 4:47.77	500m 5:20.80	550m 5:53.41	600m 6:26.48	650m 6:59.57	700m 7:32.94	750m 8:05.19		
32.47	33.03	32.61	33.07	33.09	33.37	32.25	31.31	
26 2	7 HAKAN	l Batuhan		22 JUL 1998	TUR	0.79	9:05.38	1:05.51
50m 30.01	100m 1:02.96	150m 1:37.54	200m 2:11.58	250m 2:46.38	300m 3:20.28	350m 3:55.09	400m 4:29.41	
	32.95	34.58	34.04	34.80	33.90	34.81	34.32	
450m 5:03.68	500m 5:38.17	550m 6:13.06	600m 6:47.73	650m 7:22.49	700m 7:56.86	750m 8:31.63		
34.27	34.49	34.89	34.67	34.76	34.37	34.77	33.75	
1	0 DERBY	SHIRE Tom		13 MAY 1998	GBR		DNS	

LEGEND

DNS Did not startWJ World Junior record

ER European recordWR World record

GR European Games Record

R.T. Reaction time



SWM018100_74A 1.0

















FRI 26 JUN 2015 19:29

Swimming

Üzgüçülük

Women's 50m Freestyle

Qadınlar 50 metr sərbəst üsul





Results

EVENT NUMBER 28

	Record	Name	NOC Code	Location	Date
WR	23.73	STEFFEN Britta	GER	Rome (ITA)	2 AUG 2009
ER	23.73	STEFFEN Britta	GER	Rome (ITA)	2 AUG 2009
WJ	24.87	CHEN Xinyi	CHN	Incheon (KOR)	26 SEP 2014
GR	25.44	KAMENEVA Mariia	RUS	Baku (AZE)	26 JUN 2015

Final

Rank	Lane	Name	NOC Code	R.T.	Time	Time Behind
1	4	KAMENEVA Mariia	RUS	0.66	25.23	GR
2	5	STEENBERGEN Marrit	NED	0.77	25.27	0.04
3	3	JENSEN Julie	DEN	0.71	25.41	0.18
4	1	FRYCKOWSKA Natalia	POL	0.68	25.84	0.61
5	2	LOEVBERG Marte	NOR	0.65	25.92	0.69
6	7	KANERVO Reetta	FIN	0.68	26.11	0.88
7	8	JANSSEN Frederique	NED	0.75	26.56	1.33
	6	BUINAIA Vasilissa	RUS		DSQ	

LEGEND

DSQ DisqualifiedWJ World Junior record

ER European recordWR World record

GR European Games Record

R.T. Reaction time



SWW010101_73A1 1.0

















FRI 26 JUN 2015 19:33

Swimming

Üzgüçülük

Men's 50m Backstroke

Kişilər 50 metr arxası üstə üzmə

Final

final yarışı



Results

EVENT NUMBER 29

	Record	Name	NOC Code	Location	Date
WR	24.04	TANCOCK Liam	GBR	Rome (ITA)	2 AUG 2009
ER	24.04	TANCOCK Liam	GBR	Rome (ITA)	2 AUG 2009
WJ	25.09	RYLOV Evgeny	RUS	Nanjing (CHN)	20 AUG 2014
GR	25.67	SHOPIN Filipp	RUS	Baku (AZE)	26 JUN 2015

Final

Rank	Lane	Name	NOC Code	R.T.	Time	Time Behind
1	4	SHOPIN Filipp	RUS	0.53	25.40	GR
2	5	ULRICH Marek	GER	0.76	25.44	0.04
3	3	KHLOPTSOV Andrii	UKR	0.81	25.71	0.31
4	6	GLINTA Robert	ROU	0.60	25.80	0.40
5	2	SOFIANIDIS Nikolaos	GRE	0.57	25.92	0.52
6	7	ROMERO BARRIOS Javier	ESP	0.62	26.20	0.80
7	8	BRAUNSCHWEIG Ole	GER	0.74	26.34	0.94
8	1	KOMLENIC Kristian	CRO	0.70	26.47	1.07

LEGEND

ER European recordWR World record

GR European Games Record

R.T. Reaction time

WJ World Junior record



SWM040101_73A1 1.0

















FRI 26 JUN 2015 19:46

Swimming

Üzgüçülük

Mixed 4 x 100m Medley Relay

Qarışıq 4 x 100m hibrid üsulu ilə estafet yarışı

Final

final yarışı



Results

EVENT NUMBER 36

	Record		Splits		NOC (Relay)	Location	Date
WR	3:44.02	53.68	1:52.98	2:50.49	GBR - Great Britain	Berlin (GER)	19 AUG 2014
ER	3:44.02	53.68	1:52.98	2:50.49	GBR - Great Britain	Berlin (GER)	19 AUG 2014
WJ	3:48.89				Target Time		31 MAR 2014
GR	3:56.14	55.33	2:05.21	2:58.51	RUS - Russian Federation	Baku (AZE)	26 JUN 2015

Rank	Lane	NOC / Name	R.T.	50m	100m	Time	Time Behind
1	4	RUS - Russian Federation		-	•	3:49.53	G
		KAMENEVA Mariia (W)	0.64	30.19	1:01.85	(5) 1:01.85	
		CHUPKOV Anton (M)	0.38	28.33	1:00.42	(2) 2:02.27	
		PAKHOMOV Daniil (M)	0.29	23.96	52.04	(1) 2:54.31	
		OPENYSHEVA Arina (W)	0.41	27.07	55.22	(1) 3:49.53	
2	3	GBR - Great Britain				3:52.03	2.50
		GREENBANK Luke (M)	0.68	26.64	54.86	(1) 54.86	
		ATTWOOD Charlie (M)	0.48	28.21	1:00.78	(1) 1:55.64	
		CLYNES Amelia (W)	0.51	28.46	1:00.85	(2) 2:56.49	
		COATES Georgia (W)	0.22	26.80	55.54	(2) 3:52.03	
3	5	GER - Germany				3:54.27	4.74
		WOLTERS Maxine (W)	0.65	29.96	1:01.48	(4) 1:01.48	
		SCHMIDT Leo (M)	0.38	29.31	1:02.66	(3) 2:04.14	
		TESCH Johannes (M)	0.12	24.69	53.81	(3) 2:57.95	
		GOTTWALD Katrin (W)	0.34	27.06	56.32	(3) 3:54.27	
4	8	ITA - Italy				3:56.17	6.64
		ROSSI Martina (W)	0.71	30.77	1:03.50	(7) 1:03.50	
		VERONA Giulia (W)	0.49	33.21	1:10.62	(7) 2:14.12	
		CARINI Giacomo (M)	0.47	24.79	53.18	(5) 3:07.30	
		MIRESSI Alessandro (M)	0.26	23.33	48.87	(4) 3:56.17	
5	6	FRA - France				3:59.30	9.77
		MAHIEU Pauline (W)	0.69	30.36	1:02.28	(6) 1:02.28	
		HERVE Nolwenn (W)	0.51	32.59	1:10.19	(6) 2:12.47	
		GARZOTTO Guillaume (M)	0.48	25.83	56.00	(6) 3:08.47	
		CADIAT Maxime (M)	0.20	24.15	50.83	(5) 3:59.30	
6	7	TUR - Turkey				4:03.62	14.09
		OZKUL Berk (M)	0.58	27.96	57.75	(3) 57.75	
		SAMANCI Beste (W)	0.54	33.65	1:11.71	(4) 2:09.46	
		GEZMIS Erge (M)	0.33	25.14	55.32	(4) 3:04.78	
		ODABASI Zeynep (W)	0.19	28.09	58.84	(6) 4:03.62	
7	1	HUN - Hungary				4:04.02	14.49
		VARGA Dominik (M)	0.61	27.56	57.10	(2) 57.10	
		LEITNER Zsofia (W)	0.40	34.54	1:13.48	(5) 2:10.58	
		BONECZ Boglarka (W)	0.42	29.53	1:02.47	(7) 3:13.05	
		REMENYI Armin (M)	0.00	23.86	50.97	(7) 4:04.02	
	2	POL - Poland				DSQ	
		GUS Julia Zuzanna (W)	0.70	31.58	1:04.47	(8) 1:04.47	
		ARENTEWICZ Jacek Janusz (M) CHUDY Michal (M)	-0.10				
		ROMAN Magdalena Paula (W)					

LEGEND

DSQ DisqualifiedWJ World Junior record

ER European recordWR World record

GR European Games Record

R.T. Reaction time



















SAT 27 JUN 2015 09:30

Swimming Üzgüçülük

Men's 50m Freestyle

Kişilər 50 metr sərbəst üsul

Heats

seçmə yarışlar



Results Summary

EVENT NUMBER 38

	Record	Name	NOC Code	Location	Date
WR	20.91	CIELO Cesar	BRA	Sao Paulo (BRA)	18 DEC 2009
ER	20.94	BOUSQUET Frederick	FRA	Montpellier (FRA)	26 APR 2009
WJ	22.00	YU Hexin	CHN	Nanjing (CHN)	20 AUG 2014
GR	23.83	SHEVTSOV Serhii	UKR	Baku (AZE)	25 JUN 2015

Heats

Rank	Heat	Lane	Name	Data of Divile	NOC	R.T.	Time	Time	
				Date of Birth	Code			Behind	
1	6	5	KALONTAROV Ziv	15 JAN 1997	ISR	0.62	22.62		qGR
2	7	3	SAKCI Emre	15 NOV 1997	TUR	0.64	22.81	0.19	q
3	6	4	IZZO Giovanni	1 JAN 1998	ITA	0.65	22.95		q
4	7	8	BLASKOVIC Bruno	2 AUG 1998	CRO	0.69	23.03	0.41	q
5	5	4	BRIANSKII Aleksei	14 SEP 1997	RUS	0.76	23.06	0.44	q
6	4	0	ZAITSEV Daniel	13 DEC 1997	EST	0.57	23.07	0.45	q
7	4	6	MILJENIC Nikola	19 MAY 1998	CRO	0.69	23.12		q
8	7	5	BORI Alessandro	5 FEB 1997	ITA	0.66	23.19	0.57	q
9	5	3	GUTMANN Georg	14 MAR 1997	RUS	0.71	23.20	0.58	q
10	5	2	BARNA Andrej	6 MAR 1998	SRB	0.60	23.22		q
11	7	0	LAVOTHA Oszkar	2 APR 1997	HUN	0.63	23.25	0.63	q
12	7	4	FANNON Thomas	20 MAY 1998	GBR	0.69	23.26	0.64	q
13	5	5	VERGANI Andrea	15 JUN 1997	ITA	0.66	23.32	0.70	
14	7	9	TSERNOSEV Nikita	25 FEB 1997	EST	0.65	23.33	0.71	
15	7	1	CADIAT Maxime	10 OCT 1997	FRA	0.63	23.34	0.72	q
16	7	2	VENDRAME Ivano	19 MAY 1997	ITA	0.71	23.35	0.73	
17	6	6	SHEVTSOV Serhii	29 JUN 1998	UKR	0.69	23.36	0.74	q
18	6	2	SENDYK Pawel	24 MAY 1997	POL	0.70	23.47	0.85	q
19	7	6	ULRICH Marek	12 JAN 1997	GER	0.70	23.49	0.87	
20	7	7	MOSER Josef	21 JUL 1997	CZE	0.76	23.56	0.94	
21	6	7	LOHMAR Alexander	26 JAN 1997	GER	0.72	23.58	0.96	
22	6	8	DENYSENKO Ivan	16 MAR 1997	UKR	0.61	23.59	0.97	
23	5	8	SHPERKIN Mark	7 MAY 1998	ISR	0.70	23.60	0.98	
24	1	4	GRUENBERGER R	2 OCT 1998	AUT	0.67	23.61	0.99	
25	6	3	SPEERS Daniel	17 JUN 1997	GBR	0.74	23.62	1.00	
26	5	0	SAUNONEN Nikita	11 OCT 1997	FIN	0.69	23.65	1.03	
27	5	1	PEREPELYTSIA Vladyslav	23 JAN 1997	UKR	0.70	23.68	1.06	
28	2	3	OHNOV Viacheslav	29 JAN 1998	UKR	0.65	23.73	1.11	
28	4	1	BJERG Tobias	21 APR 1998	DEN	0.62	23.73	1.11	
30	4	4	PUCAREVIC Matija	12 MAY 1997	SRB	0.68	23.74	1.12	
31	4	7	REMENYI Armin	8 MAR 1998	HUN	0.77	23.81	1.19	
32	3	2	GREVE Philip	4 APR 1998	DEN	0.67	23.82	1.20	
32	6	0	FORNDAL Daniel	23 MAR 1997	SWE	0.63	23.82	1.20	
34	5	6	GLINTA Robert	18 APR 1997	ROU	0.73	23.84	1.22	
35	5	9	SUDAKOV Sergei	21 FEB 1998	RUS	0.73	23.86	1.24	
36	2	7	AIZENBERG Daniel	4 MAR 1998	ISR	0.67	23.91	1.29	
36	3	1	MESETOVIC Adi	30 APR 1997	BIH	0.70	23.91	1.29	
38	3	9	MAKELA Niko	27 DEC 1998	FIN	0.64	23.92	1.30	
38	4	2	PEKARSKI Hryhory	8 JAN 1998	BLR	0.69	23.92	1.30	
40	3	7	KSIAZEK Jakub Antoni	2 APR 1998	POL	0.73	23.95	1.33	
41	3	3	PETIGNAT Olivier	4 MAR 1997	SUI	0.60	23.99	1.37	
41	5	7	BRZUS Michal	29 JAN 1997	POL	0.65	23.99	1.37	
43	4	5	DOTAN Idan	8 APR 1997	ISR	0.64	24.06	1.44	
43	4	3	TESCH Johannes	2 JAN 1997	GER	0.65	24.06	1.44	





















SAT 27 JUN 2015 09:30 **Swimming** Üzgüçülük

Men's 50m Freestyle

Kişilər 50 metr sərbəst üsul

Heats

seçmə yarışlar



Results Summary

EVENT NUMBER 38

Heats

Rank	Heat	Lane	Name	Date of Birth	NOC Code	R.T.	Time	Time Behind
45	3	4	LEUTHARD Manuel	31 OCT 1998	SUI	0.70	24.09	1.47
46	3	5	KOMLENIC Kristian	24 JUN 1997	CRO	0.73	24.10	1.48
47	3	6	SCHOEN Paulus	29 MAR 1998	GER	0.70	24.18	1.56
47	6	9	ROEDLAND Marius	29 MAY 1997	NOR	0.74	24.18	1.56
49	3	8	GRIMBERG Filip	9 JAN 1998	SWE	0.73	24.27	1.65
50	4	9	SONOC Gabriel	8 JUL 1997	ROU	0.69	24.32	1.70
51	1	3	SUKANOVIC Maid	13 AUG 1997	BIH	0.74	24.76	2.14
52	2	0	FERNANDEZ MALVAR Eric	16 JUN 1998	AND	0.73	24.82	2.20
53	2	6	FAZEKAS Dorian	9 MAY 1998	AZE	0.64	24.85	2.23
54	2	5	BIGANISHVILI Giorgi	25 AUG 1997	GEO	0.71	24.86	2.24
55	3	0	BOEEN Sigurd	18 MAR 1997	NOR	0.66	24.88	2.26
56	2	4	PAPADOPOULOS Takis	26 FEB 1997	CYP	0.67	24.98	2.36
57	2	8	BITCHIKASHVILI Juderi	14 JUL 1998	GEO	0.67	25.06	2.44
58	2	1	ANGELOVSKI Ljupcho	27 FEB 1997	MKD	0.62	25.76	3.14
59	2	2	HOCH Tarik	24 AUG 1997	LIE	0.67	26.12	3.50
60	1	5	MUJA Laurit	4 JUL 1998	KOS	0.69	27.00	4.38
	4	8	STEPANOV Elisei	6 JUN 1997	RUS		DNS	
	6	1	CHUDY Michal	21 JUN 1997	POL		DNS	

LEGEND

DNS Did not startR.T. Reaction time

ER European record
WJ World Junior record

GR European Games RecordWR World record

Qualified for the next phase



SWM010900_74A 1.0

















SAT 27 JUN 2015 09:42

Swimming Üzgüçülük

Women's 50m Butterfly

Qadınlar 50 metr batterflay

Heats

seçmə yarışlar




Results Summary

EVENT NUMBER 39

	Record	Name	NOC Code	Location	Date
WR	24.43	SJOESTROEM Sarah	SWE	Boras (SWE)	5 JUL 2014
ER	24.43	SJOESTROEM Sarah	SWE	Boras (SWE)	5 JUL 2014
WJ	26.26	NASRETDINOVA Rozaliya	RUS	Nanjing (CHN)	20 AUG 2014
GR	27.68	EGOROVA Polina	RUS	Baku (AZE)	25 JUN 2015

Heats

Rank	Heat	Lane	Name	Date of Birth	NOC Code	R.T.	Time	Time Behind	
1	3	4	EGOROVA Polina	25 FEB 2000	RUS	0.71	27.38	(q GR
2	4	5	WIJKHUIJS Josien	15 APR 1999	NED	0.64	27.45	0.07	q
3	5	4	ZINNECKER Jana	26 JAN 1999	GER	0.65	27.48	0.10	q
4	5	5	PILHATSCH Caroline	1 MAR 1999	AUT	0.85	27.60	0.22	q
5	4	4	JENSEN Julie	3 JAN 2000	DEN	0.70	27.77	0.39	q
5	5	2	LEBL Ilektra Varvara	12 FEB 1999	GRE	0.65	27.77	0.39	q
7	3	1	STEPHENS Laura	2 JUN 1999	GBR	0.71	27.79	0.41	q
8	3	5	KANERVO Reetta	22 DEC 1999	FIN	0.74	27.84	0.46	q
9	4	3	BALBUENA HEREDIA C	1 MAR 1999	ESP	0.63	27.90	0.52	q
10	3	2	NENONEN Sohvi	19 JUN 1999	FIN	0.70	27.91	0.53	q
11	5	3	ELIGUL Sezin	29 MAY 1999	TUR	0.66	28.03	0.65	q
12	4	7	QUAGLIERI Tania	4 DEC 2000	ITA	0.63	28.04	0.66	q
12	5	6	LUMIO Alma	25 JAN 1999	FIN	0.67	28.04	0.66	
14	3	3	CHESNOKOVA Alexandra	4 SEP 1999	RUS	0.70	28.16	0.78	q
14	3	7	REID Emma	13 APR 1999	IRL	0.72	28.16	0.78	q
16	4	8	JANICKOVA Barbora	1 MAY 2000	CZE	0.72	28.19	0.81	q
17	4	2	ROSVALL Hanna	10 FEB 2000	SWE	0.69	28.20	0.82	q
18	5	8	BALANT MARIN Kaja	27 JUL 1999	SLO	0.71	28.21	0.83	
19	4	1	HECHENBICHLER Caroline	11 AUG 2000	AUT	0.69	28.25	0.87	
20	3	8	JENSEN Merete	11 OCT 1999	DEN	0.65	28.28	0.90	
21	3	6	BRANDAUER Thea	23 SEP 1999	GER	0.78	28.29	0.91	
22	5	0	MARKVARDT Margaret	1 APR 2000	EST	0.69	28.34	0.96	
23	1	2	OZKAN Deniz	27 JUL 1999	TUR	0.68	28.38	1.00	
24	5	7	FRYCKOWSKA Natalia	12 FEB 1999	POL	0.76	28.41	1.03	
25	4	0	JARUSEVICIUTE Diana	27 APR 1999	LTU	0.68	28.43	1.05	
26	5	9	GERZOVA Dominika	6 JAN 1999	CZE	0.68	28.47	1.09	
27	5	1	SIMOVICOVA Lucia	15 OCT 1999	SVK	0.70	28.53	1.15	
28	4	6	CLYNES Amelia	6 AUG 1999	GBR	0.73	28.55	1.17	
29	2	4	KJOENGERSKOV Trine	14 FEB 2000	DEN	0.66	28.63	1.25	
30	2	5	SARAPAITE Bena	5 JUN 1999	LTU	0.63	28.69	1.31	
31	3	9	NAGLIC Diana	22 JAN 1999	SLO	0.71	28.80	1.42	
32	2	8	PETO Rebecca	30 SEP 1999	SUI	0.69	28.89	1.51	
33	1	1	ERTAN Almina	13 MAR 1999	TUR	0.65	28.94	1.56	
34	3	0	CHRAPAVA Edita	3 APR 1999	CZE	0.76	28.95	1.57	
35	1	6	BOKROS Blanka	29 JUN 2000	HUN	0.76	29.04	1.66	
36	4	9	OLSEN Eva	12 SEP 2000	DEN	0.65	29.08	1.70	
37	2	1	HILL Danielle	27 SEP 1999	IRL	0.71	29.25	1.87	
38	2	7	SINDICO Olivia	20 MAR 2000	SUI	0.73	29.35	1.97	
39	1	4	BOLLADOTTIR Bryndis	7 FEB 1999	ISL	0.74	29.43	2.05	
40	1	5	LEITNER Zsofia	25 OCT 2000	HUN	0.71	29.46	2.08	
41	2	2	ANDERSSON Lova	16 FEB 2000	SWE	0.69	29.48	2.10	
42	2	3	KILGALLEN Niamh	2 APR 1999	IRL	0.77	29.58	2.20	
43	2	6	MILANEZ Izabela	25 JUN 1999	SLO	0.69	29.69	2.31	
44	1	7	HEINOLA Nea-amanda	16 OCT 2000	FIN	0.77	29.72	2.34	





















SAT 27 JUN 2015 09:42

Swimming Üzgüçülük

ozgaçalak

Women's 50m Butterfly

Qadınlar 50 metr batterflay

Heats

seçmə yarışlar



Results Summary

EVENT NUMBER 39

Heats

Rank	Heat	Lane	Name	Date of Birth	NOC Code	R.T.	Time	Time Behind	
45	2	0	van den BOSSCHE Eline	10 JUN 1999	LUX	0.69	29.77	2.39	
46	2	9	LUPERI Marina	3 NOV 1999	ITA	0.73	29.80	2.42	
47	1	8	EIDESGAARD Liv	10 JUN 1999	LEN	0.71	30.01	2.63	
48	1	3	ZELIANKEVICH Vasilisa	20 JUN 1999	BLR	0.67	30.73	3.35	
49	1	0	MANCHENKOVA Anna	19 MAY 1999	AZE	0.71	30.98	3.60	
50	1	9	MEDOSEVIC Lamija	14 OCT 2000	BIH	0.80	31.50	4.12	

LEGEND

ER European recordWJ World Junior record

GR European Games Record

WR World record

q Qualified for the next phase

R.T. Reaction time



















SAT 27 JUN 2015 09:52

Swimming

Üzgüçülük

Men's 400m Individual Medley

Kişilər 400 metr Individual Medley

Heats

seçmə yarışlar



Results Summary

EVENT NUMBER 40

	Record		Splits		Name	NOC Code	Location	Date
WR	4:03.84	54.92	1:56.49	3:07.05	PHELPS Michael	USA	Beijing (CHN)	10 AUG 2008
ER	4:06.16	55.07	1:57.43	3:08.28	CSEH Laszlo	HUN	Beijing (CHN)	10 AUG 2008
WJ	4:14.97				Target Time			31 MAR 2014

Heats

	Lane Name			Date of Birth	Code		Time		
1 5	3 SOKOL	_OV Nikolay		15 SEP 1997	RUS 300m 3:19.78	0.71	4:24.22		GR
50m 27.40	100m 58.85 31.45	150m 1:32.38 33.53	200m 2:05.07 32.69	250m 2:42.00 36.93	300m 3:19.78 37.78	350m 3:52.64	31.58		
2 4	3 BALYE	BERDIN Igor		7 FEB 1997	37.78 RUS 300m 3:21.64	0.66	4:24.53		q
50m 27.50	100m 58.68	150m 1:32.40	200m 2:05.40	250m 2:42.89	300m 3:21.64	350m 3:53.65			•
2 4	31.18	33.72	33.00	37.49	38.75	32.01	30.88	0.50	
3 4 50m 28.00	4 ZBUIC	150m 1:34:34	200m 2:07 92	13 FEB 1998 250m 2:45 10	POL 300m 3:21.67	0.67 350m 3:54 11	4:24.72	0.50	q
	31.82	34.52	33.58	37.18	36.57	32.44	30.61		
4 4	6 NIESTE	ROY Tobias		25 APR 1997	36.57 GER	0.76	4:24.81	0.59	q
50m 27.48	100m 59.44	150m 1:34.54 35.10	200m 2:08.70	250m 2:46.76	300m 3:25.17 38.41	350m 3:55.92	28.89		
5 1							4:24.89	0.67	
50m 26.97	100m 58.15	150m 1:33.22	200m 2:07.25	250m 2:46.16	GER 300m 3:25.64	350m 3:56.30	4.24.03	0.07	ч
	31.18	35.07	34.03	38.91	39.48	30.66	28.59		
6 3	5 OSINA	Marek	000	4 JUN 1998	39.48 CZE 300m 3:24.20	0.77	4:25.59	1.37	q
							29.94		
7 5	6 SOS D	aniel	00.00	10 AUG 1998	39.18 HUN 300m 3:22.67 37.30	0.77	4:25.67	1.45	а
50m 27.92	100m 1:00.16	150m 1:34.18	200m 2:07.79	250m 2:45.37	300m 3:22.67	350m 3:54.44		1.10	ч
							31.23		
8 4	8 KYNIG	AKIS A C		21 AUG 1998	GRE 300m 3:25.03	0.70	4:25.78	1.56	q
50m 27.36	100m 58.66 31.30	150m 1:32.77 34.11	200m 2:06.37 33.60	250m 2:45.63 39.26	300m 3:25.03 39.40	350m 3:56.57 31.54	29.21		
9 5	2 LITCHE	FIELD Joe		8 JUI 1998	39.40 GBR 300m 3:23.83	0.71	4:26.08	1.86	
50m 27.88	100m 59.83	150m 1:34.04	200m 2:07.90	250m 2:45.03	300m 3:23.83	350m 3:56.82			
	31.95	34.21	33.86	37.13	38.80	32.99	29.26		
10 4	7 DAL Th	150m 1:34 43	200 2:00 45	13 JUL 1997	38.80 BEL 300m 3:22.54	0.80	4:26.67	2.45	
5UM 27.89	32.10	34.44	200m 2:08.15 33.72	250m 2:45.02 36.87	300m 3:22.54 37.52	350m 3:55.36 32.82	31.31		
11 5	7 STEFF				AUT		4:27.05	2.83	
50m 27.31	100m 59.44	150m 1:34.13	200m 2:08.36	250m 2:45.90	300m 3:24.93	350m 3:56.53			
40	32.13	34.69	34.23	37.54	39.03	31.60	30.52	0.40	
12 2 50m 28 73	4 GEZMI	5 Erge	200m 2:10.69	17 JAN 1998	39.03 TUR 300m 3:27.91	0.74	4:27.64	3.42	
JUIII 20.73	32.73	35.03	34.20	38.39	38.83	30.60	29.13		
13 3	7 VITAL	Joao		13 JUN 1998	POR	0.70	4:27.84	3.62	
50m 28.38	100m 1:00.31	150m 1:33.48	200m 2:05.93	250m 2:45.05	300m 3:24.96	350m 3:56.60	31.24		
14 2	31.93 2 HAKAN	J Batuban	32.45	39.12	39.91 THD	31.04		4 22	
50m 28.62	∠ ΠΑΚΑΓ 100m 1:01.97	150m 1:37.16	200m 2:11.70	22 JUL 1998 250m 2:49.40	38.83 POR 300m 3:24.96 39.91 TUR 300m 3:27.91	0.77 350m 3:59.27	4:28.54	4.32	
	33.35	35.19	34.54	37.70	38.51 FRA	31.36	29.27		
15 5	5 D'ORIA	NO Nicolas 150m 1:36.68		5 MAY 1997	FRA	0.68	4:28.71	4.49	
50m 28.08	100m 1:00.71 32.63	150m 1:36.68 35.97	200m 2:10.85	250m 2:48.55 37.70		350m 3:58.97 31.86	29.74		
16 4		SI Lorenzo	34.17	11 JAN 1998		0.79	4:28.93	4.71	
50m 27.64	100m 1:00.13	150m 1:34.67	200m 2:09.19	250m 2:47.81		350m 3:58.22	7.20.33	7.71	
	32.49	34.54	34.52	38.62		31.02	30.71		
17 3	1 ALKAN			20 JAN 1998		0.75	4:29.33	5.11	
50m 28.77	100m 1:01.78 33.01	150m 1:36.33 34.55	200m 2:10.80 34.47	250m 2:48.36 37.56	300m 3:26.49 38.13	350m 3:58.10 31.61	31.23		
18 5		ON Martyn	54.47	17 AUG 1997		0.73	4:29.59	5.37	
50m 27.14	100m 59.22	150m 1:32.53	200m 2:05.95	250m 2:45.66		350m 3:58.79	4.20.00	0.01	
	32.08	33.31	33.42	39.71	41.29	31.84	30.80		

Timing and Results provided by TISSOT



SWM054900_74A 1.0

















SAT 27 JUN 2015 09:52

Swimming Üzgüçülük

Men's 400m Individual Medley Kişilər 400 metr Individual Medley

Heats

seçmə yarışlar




Results Summary

EVENT NUMBER 40

Heats

nk Hea	at	Lane	Name			Date of Birth	NOC Code	R.T.	Time	Time Behind
19	5	8	GREEN	IBANK Luke		17 SEP 1997	GBR	0.65	4:29.87	5.65
50m 26.6	1	100m	59.10	150m 1:32.24	200m 2:05.51	250m 2:45.91	300m 3:26.80	350m 3:59.78		
	_		32.49	33.14	33.27	40.40	40.89 SUI 300m 3:24.07	32.98	30.09	
20	5	1	LAEUF	FER Jacques	000 0-00 00	4 DEC 1997	SUI	0.69	4:30.11	5.89
			31 50	35.42	3/1 85	36 71	38 28	33 02	32.12	
21	3	4	BERTO	I DI Matteo	01.00	3 AUG 1997	300m 3:26.07 38.57 FRA 300m 3:28.17	0.66	4:30.35	6.13
50m 27.63	3	100m	59.34	150m 1:34.04	200m 2:07.97	250m 2:47.50	300m 3:26.07	350m 3:58.67	4.30.33	0.10
			31.71	34.70	33.93	39.53	38.57	32.60	31.68	
22	4	0	BERRY	Theo		21 SEP 1997	FRA	0.82	4:30.60	6.38
50m 28.27	7	100m	1:00.34	150m 1:36.42	200m 2:12.31	250m 2:49.93	300m 3:28.17	350m 4:00.24		
			32.07	36.08	35.89	37.62	300m 3:28.17 38.24 HUN 300m 3:27.19 36.74	32.07	30.36	
23	2	3	KUTAS	I Mate		14 JUL 1998	HUN	0.69	4:31.23	7.01
50m 29.36	6	100m	1:02.85	150m 1:39.42	200m 2:14.24	250m 2:50.45	300m 3:27.19	350m 3:59.96	31.27	
0.4	_	0	33.49	30.37	34.02	30.21 45 IIII 4007	30.74	0.70		7.54
∠4 50m 28 3	၁ 1	100m	WUEHL 1:00:21	150m 1:35 56	200m 2:10 10	10 JUL 1997	300m 3:20 81	U./3 350m 4:01 41	4:31.73	7.51
JUIII 20.J		100111	31.90	35.35	34.63	39.16	40.46	31.60	30.32	
25	2	7	ADAMO	ZYK Patrvk Piot	tr	18 APR 1997	GER 300m 3:29.81 40.46 POL	0.73	4:31.88	7.66
50m 27.80	0 -	100m	1:00.49	150m 1:36.42	200m 2:12.11	250m 2:52.05	300m 3:32.29	350m 4:03.18		7.50
			32.69	35.93	35.69	39.94	40.24	30.89	28.70	
26	5	4	CASAN	IOVAS SKOUBO	Joan	24 JAN 1997	ESP	0.59	4:32.15	7.93
50m 26.9	5	100m	59.48	150m 1:34.10	200m 2:08.96	250m 2:48.26	300m 3:28.66 40.40	350m 4:00.58		
			32.53	34.62	34.86	39.30	40.40	31.92	31.57	
27	3	8	BASHU	IRA Pavel		12 AUG 1997	BLR 300m 3:27.62	0.71	4:32.44	8.22
50m 27.90	U	100m	1:00.81	150m 1:35.74	200m 2:09.59	250m 2:48.22	300m 3:27.62	350m 4:00.32 32.70	32.12	
20	2	0	III ATA	34.83 MQVI Maiaiaal	33.05 A wt	7 NOV 1000	39.40 POL	0.79		9.35
20 28 3	, Z	100m	ULA 1 U	150m 1:36.82	200m 2:11.04	7 NOV 1998	300m 3:30.59	0.79 350m 4:02.52	4:33.57	9.30
JUIII 20.3	,	100111	33.31	35.14	34.22	39.40	40.15	31.93	31.05	
29	4	1	PARKI	NSON Jarvis		20 AUG 1998	40.15 GBR 300m 3:30.16	0.67	4:33.77	9.55
50m 27.90	0	100m	1:00.89	150m 1:37.16	200m 2:13.63	250m 2:51.11	300m 3:30.16	350m 4:02.72		0.00
			32.99	36.27	36.47	37.48	39.05	32.56	31.05	
30	3	0	MOORE	E Andrew		10 JAN 1998	39.05 IRL 300m 3:31.30	0.72	4:34.29	10.07
50m 27.80	0	100m	1:00.72	150m 1:36.98	200m 2:12.85	250m 2:52.00	300m 3:31.30	350m 4:03.92		
			32.92	36.26	35.87	39.15	39.30 IRL	32.62 0.73	30.37	
		6	BROWI	N James		11 MAR 1997	IRL	0.73	4:34.33	10.11
50m 28.4	1	100m	1:01.61	150m 1:37.67	200m 2:13.41	250m 2:52.88	300m 3:32.53 39.65	350m 4:04.75 32.22	29.58	
22	4	7	MEDET	COLIAC Kanata	ntinoo	22 ALIC 1009	CDE	0.71	4.25 92	11.60
J∠ 50m 28 41	1 2	100m	.WI⊏KE I 1:01.66	150m 1:40 03	200m 2:16.86	25 AUG 1998 250m 2:54:20	300m 3:32.72	U./ I 350m 4:05 18	4:35.82	11.00
20.42	-	130111	33.24	38.37	36.83	37.43	38.43	32.46	30.64	
33	2	5	DOYLE	Benjamin		21 SEP 1997	300m 3:32.72 38.43 IRL 300m 3:32.41	0.77	4:36.40	12.18
50m 28.79	9	100m	1:01.20	150m 1:36.51	200m 2:11.36	250m 2:51.83	300m 3:32.41	350m 4:04.53		
			32.41	33.31	34.03	40.47	40.36	32.12	31.87	
34				ADAMS Kyriacos	S Andrea	2 MAR 1997		0.75	4:36.98	12.76
50m 29.3	5	100m		150m 1:41.53	200m 2:17.88			350m 4:08.31	00.07	
25	^	_		37.65	36.35			31.92	28.67	40.40
35 50m 27.93				SON Oskar 150m 1:35.29	200m 2:00 36			0.62 350m 4:05.74	4:37.71	13.49
JUIII 27.93	J	iuum		150m 1:35.29 34.26	200m 2:09.36 34.07			350m 4:05.74 32.91	31.97	
36	1	2		ilver	04.07	9 MAY 1997		0.76	4:37.83	13.61
50m 28.6°		∠ 100m		150m 1:38.92	200m 2:15.46			350m 4:05.95	7.37.03	13.01
20.0	•	. 50111		36.99	36.54			32.66	31.88	
37	3	6	VANHU	IYS Logan		18 APR 1997	BEL	0.75	4:39.56	15.34
50m 27.87		100m	1:01.20	150m 1:37.39	200m 2:13.48			350m 4:08.06		
			33.33	36.19	36.09	40.48	41.24	32.86	31.50	
38				Tomer		23 FEB 1998		0.73	4:41.01	16.79
50m 29.00	0	100m		150m 1:38.36	200m 2:13.08			350m 4:07.38	22.22	
			34.36	35.00	34.72	39.33	41.75	33.22	33.63	





SWM054900_74A 1.0

















SAT 27 JUN 2015 09:52

Swimming

Üzgüçülük

Men's 400m Individual Medley

Kişilər 400 metr Individual Medley

Heats

seçmə yarışlar



Results Summary

EVENT NUMBER 40

Heats

ank	Heat	t	Lane	Name			Date of Birth	NOC Code	R.T.	Time	Time Behind	
					R Blaz				0.69	4:42.68	18.46	
50m	28.27		100m					300m 3:37.38 40.59		31.72		
40		2	8					ROU		4:42.80	18.58	
					150m 1:40.12	200m 2:15.81	250m 2:57.19	300m 3:39.11	350m 4:11.99	3.5		
				34.06	36.91	35.69	41.38	41.92	32.88	30.81		
41		2	0	NIKOLO'	V Kaloyan		19 FEB 1998	BUL	0.68	4:42.88	18.66	
	28.66			1:02.48	150m 1:39.47	200m 2:16.05	250m 2:56.98	300m 3:39.16	350m 4:11.03			
								42.18		31.85		
			9	MARTYN	IIUK Denys		11 FEB 1998	UKR	0.72	4:43.43	19.21	
50m	28.43		100m	1:00.64	150m 1:36.34	200m 2:11.75	250m 2:54.39	300m 3:37.77	350m 4:11.66			
								43.38		31.77		
								POL		4:43.86	19.64	
50m	28.11		100m					300m 3:35.67				
								43.29		33.02		
								UKR		4:45.30	21.08	
50m	29.70		100m					300m 3:38.54		00 =:		
										32.71		
								UKR		4:47.45	23.23	
50m	27.76		100m					300m 3:39.06		22.77		
								42.07	34.62	33.77		
		4	9	CARINI (Giacomo		2 JUL 1997	ITA		DNS		

LEGEND

DNS Did not startR.T. Reaction time

ER European record
WJ World Junior record

GR European Games RecordWR World record

Qualified for the next phase



SWM054900_74A 1.0

















SAT 27 JUN 2015 10:22

Swimming Üzgüçülük

Jzguçuluk

Women's 4x200m Freestyle Relay Qadınların 4 x 200m sərbəst üsulla estafet yarışı

Heats

seçmə yarışlar



Results Summary

EVENT NUMBER 41

	Record		Splits		NOC (Relay)	Location	Date
WR	7:42.08	1:55.47	3:51.26	5:47.35	CHN - China	Rome (ITA)	30 JUL 2009
ER	7:45.51	1:55.98	3:52.76	5:49.18	GBR - Great Britain	Rome (ITA)	30 JUL 2009
WJ	7:59.42				Target Time		31 MAR 2014

Heats

ank	Heat	Lane	NOC / Name	R.T.	50m	100m	150m	200m	Time	Time Behind
1	1	3	GBR - Great Britain						8:14.76	GR
			HIBBOTT Holly	0.79	28.77	1:00.01	1:31.62	2:02.81	2:02.81	q
			CROMPTON Madeleine	0.49	28.80	1:00.58	1:33.50	2:06.16	4:08.97	
			FEATHERSTONE Hannah	0.56	28.40	59.24	1:31.15	2:02.69	6:11.66	
			DEAKIN Darcy	0.43	28.42	59.75	1:31.43	2:03.10	8:14.76	
2	1	4	GER - Germany						8:15.58	0.82 q
			KULLMANN Leonie	0.73	29.05	1:00.05	1:31.50	2:02.65	2:02.65	
			TESCH Josephine	0.52	28.76	1:00.14	1:32.65	2:04.78	4:07.43	
			NEUBERT Lia	0.26	28.26	59.56	1:31.77	2:04.07	6:11.50	
			GOTTWALD Katrin	0.55	28.87	1:00.02	1:32.31	2:04.08	8:15.58	
3	2	3	NED - Netherlands						8:17.00	2.24 q
			JANSSEN Frederique	0.86	28.66	1:00.04	1:32.52	2:05.31	2:05.31	
			van ENGELEN Laura	0.51	28.13	59.83	1:31.80	2:03.37	4:08.68	
			TIENSTRA Marieke	0.55	28.51	1:00.14	1:32.24	2:04.58	6:13.26	
			STEENBERGEN Marrit	0.23	27.51	58.67	1:31.23	2:03.74	8:17.00	
4	2	4	ESP - Spain						8:17.34	2.58 q
			SAN NICOLAS MARTINEZ Carmen	0.67	29.06	1:00.12	1:32.40	2:04.64	2:04.64	
			CANO MINARRO Marta	0.56	28.78	1:00.15	1:31.68	2:02.85	4:07.49	
			HUETE CARRASCO Esther	0.28	29.22	1:01.02	1:33.49	2:05.13	6:12.62	
			RUIZ BRAVO Paula	0.41	28.70	1:00.32	1:33.04	2:04.72	8:17.34	
5	1	5	ITA - Italy						8:20.89	6.13 q
			SCARPA VIDAL Elisa	0.79	29.50	1:01.39	1:33.50	2:05.11	2:05.11	•
			la CAVA Giovanna	0.28	29.27	1:00.47	1:32.55	2:04.26	4:09.37	
			SCHIAZZANO Sveva	0.35	29.65	1:01.40	1:34.34	2:06.07	6:15.44	
			PIROVANO Anna	0.25	28.98	1:00.28	1:32.63	2:05.45	8:20.89	
6	1	6	RUS - Russian Federation						8:22.43	7.67 q
·		Ü	KAMENEVA Mariia	0.65	28.80	1:01.15	1:33.89	2:06.40	2:06.40	7.07 4
			CHERNIATINA Olesia	0.49	28.53	1:00.40	1:32.15	2:04.92	4:11.32	
			PETROVA Mariana	0.60	30.16	1:02.59	1:35.56	2:08.19	6:19.51	
			KRIVONOGOVA Irina	0.19	28.05	59.59	1:31.93	2:02.92	8:22.43	
7	2	6	DEN - Denmark						8:28.07	13.31 q
'	_	U	HOLM Josephine	0.71	29.13	1:01.07	1:33.68	2:06.29	2:06.29	10.01 4
			GANTRIIS Emily	0.32	28.56	1:00.26	1:32.96	2:06.24	4:12.53	
			BRO Signe	0.19	28.94	1:01.26	1:34.36	2:07.11	6:19.64	
			KJOENGERSKOV Trine	0.20	30.09	1:03.28	1:35.78	2:08.43	8:28.07	
8	2	F	AUT - Austria	5.25					8:32.59	17.83 q
o	2	3	OPATRIL Lena	0.71	29.35	1:01.14	1:34.10	2:06.47	2:06.47	17.00 q
			RASHID TAGHIPOUR Sara	0.71	29.33	1:02.32	1:36.32	2:09.46	4:15.93	
			UHL Esther	0.12	29.31	1:02.03	1:35.43	2:08.68	6:24.61	
			HECHENBICHLER Caroline	0.36	29.26	1:01.01	1:34.35	2:07.98	8:32.59	
•	^	-		0.30	20.10	1.01.01	1.04.00	2.01.30		05.04
9	2	1	FIN - Finland	0.72	20.24	1.00.00	1.26.47	2:10.64	8:40.60	25.84
			HEINOLA Nea-amanda	0.73	29.21	1:02.20	1:36.47	2:10.64	2:10.64	
			LILLMAN Essi-maria	0.58	30.21	1:02.49	1:35.69	2:09.22	4:19.86	
			BRUNEAU Julia	0.51	30.15	1:03.25	1:37.32	2:10.94	6:30.80	
			AYARCI Melek	0.53	29.79	1:02.54	1:36.41	2:09.80	8:40.60	





SWW412900_74B 1.0















Page 1 of 2



SAT 27 JUN 2015 10:22

Swimming

Üzgüçülük

Women's 4x200m Freestyle Relay

Qadınların 4 x 200m sərbəst üsulla estafet yarışı

Heats

seçmə yarışlar



Results Summary

EVENT NUMBER 41

Heats

R	ank	Heat	Lane	NOC / Name	R.T.	50m	100m	150m	200m	Time	Time Behind
		2	2	TUR - Turkey						DNS	

LEGEND

DNS Did not start R.T. Reaction time ER European record WJ World Junior record GR European Games Record WR World record

Qualified for the next phase



















SAT 27 JUN 2015 10:44

Swimming Üzgüçülük

Men's 4 x 100m Medley Relay

Kişilərin 4 x 100m fərdi hibrid üsulu ilə estafet yarışı



seçmə yarışlar




Results Summary

EVENT NUMBER 42

	Record		Splits		NOC (Relay)	Location	Date
WR	3:27.28	52.19	1:50.76	2:40.48	USA - United States	Rome (ITA)	2 AUG 2009
ER	3:28.58	52.27	1:50.78	2:41.69	GER - Germany	Rome (ITA)	2 AUG 2009
WJ	3:38.02	54.31	1:54.69	2:47.93	RUS - Russia	Nanjing (CHN)	20 AUG 2014

Heats

nk	Heat	Lane	NOC / Name	R.T.	50m	100m	Time	Time Behind
1	1	5	RUS - Russian Federation				3:42.30	GR
			LARIN Roman	0.66	27.09	55.96	55.96	q
			SUCHKOV Egor	0.26	28.44	1:02.12	1:58.08	
			ANTIPOV Daniil	0.28	25.25	54.17	2:52.25	
			BRIANSKII Aleksei	0.39	24.07	50.05	3:42.30	
2	1	6	ITA - Italy				3:44.73	2.43 q
			BIETTI Jacopo	0.76	27.86	57.38	57.38	
			BALDISSERI Alex	0.52	29.01	1:03.27	2:00.65	
			CARINI Giacomo	0.44	25.24	54.26	2:54.91	
			MIRESSI Alessandro	0.30	23.78	49.82	3:44.73	
3	1	0	POL - Poland				3:45.25	2.95 q
			SKIERKA Jakub Daniel	0.60	28.12	56.30	56.30	
			ARENTEWICZ Jacek Janusz	0.03	29.18	1:02.51	1:58.81	
			CHRZANOWSKI Damian Arkadiusz	0.25	26.02	55.15	2:53.96	
			BRZUS Michal	0.33	25.00	51.29	3:45.25	
4	1	8	GER - Germany				3:46.16	3.86 q
7		O	BRAUNSCHWEIG Ole	0.66	27.50	56.69	56.69	0.00 4
			SCHMIDT Leo	0.42	29.53	1:03.60	2:00.29	
			SCHOEN Paulus	0.48	25.57	54.77	2:55.06	
			WALTER Konstantin	0.47	24.50	51.10	3:46.16	
5	1	٥	GBR - Great Britain	0	200	00	3:46.43	4.13 q
3	'	9	HULME Joe	0.67	27.52	56.35	56.35	4.13 q
			DAVIES Luke	0.32	29.62	1:04.07	2:00.42	
				0.32	25.66	55.05	2:55.47	
			CHISHOLM Kyle KURLE Cameron	0.23	24.84	50.96	3:46.43	
	_			0.36	24.04	50.90		
6	2	1	ESP - Spain	0.00	07.55	F0.00	3:46.65	4.35 q
			ROMERO BARRIOS Javier	0.62	27.55	56.98	56.98	
			SOLA GIL Pau	0.27	29.45	1:03.49	2:00.47	
			BARRENA LORONO Javier	0.42	25.56	55.07	2:55.54	
			PUJOL BELMONTE Guillem	0.13	24.45	51.11	3:46.65	
7	2	2	SWE - Sweden				3:47.12	4.82 q
			FREDRIKSSON Petter	0.66	27.65	56.89	56.89	
			WIDERBERG Teodor	0.31	29.55	1:04.60	2:01.49	
			MALM Markus	0.00	25.64	55.29	2:56.78	
			FORNDAL Daniel	0.13	23.71	50.34	3:47.12	
8	1	2	BLR - Belarus				3:49.40	7.10 q
			TSMYH Mikita	0.71	27.37	56.60	56.60	
			PRAKOPAU Anton	0.28	29.48	1:03.86	2:00.46	
			BASHURA Pavel	0.21	26.13	56.87	2:57.33	
			PEKARSKI Hryhory	0.44	24.78	52.07	3:49.40	
9	2	9	EST - Estonia				3:49.80	7.50
			GUSSEV Andrei	0.64	27.53	57.40	57.40	
			HEIN Silver	0.16	31.14	1:06.11	2:03.51	
			ZAITSEV Daniel	0.19	25.24	54.58	2:58.09	
			SIIM Cevin	0.04	24.41	51.71	3:49.80	





SWM451900_74B 1.0

















SAT 27 JUN 2015 10:44

Swimming Üzgüçülük

Men's 4 x 100m Medley Relay

Kişilərin 4 x 100m fərdi hibrid üsulu ilə estafet yarışı



seçmə yarışlar



Results Summary

EVENT NUMBER 42

Heats

капк	Heat	Lane	NOC / Name	R.T.	50m	100m	Time	Time Behind
10	1	1	HUN - Hungary				3:50.09	7.79
			SZUCSIK Bence	0.64	27.77	57.60	57.60	
			MIKSI Richard	0.39	30.30	1:04.79	2:02.39	
			TEKAUER Mark	0.57	26.65	56.91	2:59.30	
			REMENYI Armin	0.48	24.51	50.79	3:50.09	
11	2	7	CRO - Croatia				3:50.37	8.07
			KOMLENIC Kristian	0.69	26.77	56.29	56.29	
			LUCEV Ante	0.17	29.26	1:05.24	2:01.53	
			BLASKOVIC Bruno	0.48	24.57	55.55	2:57.08	
			MILJENIC Nikola	0.34	24.62	53.29	3:50.37	
12	2	4	GRE - Greece				3:50.74	8.44
_	_	•	SOFIANIDIS Nikolaos	0.59	27.08	56.04	56.04	
			FRAGKOUDAKIS Georgios	0.42	29.36	1:02.95	1:58.99	
			KYNIGAKIS Athanasios Charalampos	0.61	27.66	59.10	2:58.09	
			DIMITRIOU Dimitrios	0.61	25.39	52.65	3:50.74	
13	1	4	ISR - Israel				3:50.82	8.52
	'	7	AIZENBERG Daniel	0.60	29.03	58.94	58.94	0.02
			GLADISHEV Iliya	0.16	29.78	1:04.26	2:03.20	
			BARON Kirill	0.25	26.30	56.70	2:59.90	
			SHPERKIN Mark	0.40	24.36	50.92	3:50.82	
	0	0		0.40	24.50	30.32		40.50
14	2	6	TUR - Turkey	0.04	07.00	50.50	3:52.88	10.58
			GOR Rasim	0.61	27.96	58.58	58.58	
			HAKAN Batuhan	0.29	31.43	1:06.84	2:05.42	
			OZKUL Berk	0.34	25.39	55.23	3:00.65	
			OZCAN Kaan	0.26	25.10	52.23	3:52.88	
15	1	3	AZE - Azerbaijan				3:52.91	10.61
			KALMINSKIY Qriqoriy	0.63	28.51	59.79	59.79	
			JELTYAKOV Anton	0.14	29.67	1:04.02	2:03.81	
			ANDRIANOV Ivan	0.43	25.33	55.10	2:58.91	
			FAZEKAS Dorian	0.51	25.35	54.00	3:52.91	
16	2	5	NOR - Norway				3:55.31	13.01
			ROEDLAND Marius	0.69	28.79	59.51	59.51	
			STEINLAND Mads Henry	0.14	29.61	1:05.17	2:04.68	
			BOEEN Sigurd	0.30	26.06	56.86	3:01.54	
			FLOEGSTAD Ole-mikal	0.39	25.61	53.77	3:55.31	
17	2	0	IRL - Ireland				3:56.83	14.53
			McEVOY Rory	0.59	28.07	58.83	58.83	
			CORBY Alan	0.06	31.61	1:09.23	2:08.06	
			BROWN James	0.24	25.52	55.91	3:03.97	
			MOORE Andrew	0.56	25.03	52.86	3:56.83	
	2	3	UKR - Ukraine				DNS	
	_	3	KHLOPTSOV Andrii				23	
			KURKIN Yevgen					
			PIDVALNYI Illia					
			OHNOV Viacheslav					



SWM451900_74B 1.0

















SAT 27 JUN 2015 10:44

Swimming

Üzgüçülük

Men's 4 x 100m Medley Relay

Kişilərin 4 x 100m fərdi hibrid üsulu ilə estafet yarışı



seçmə yarışlar



Results Summary

EVENT NUMBER 42

Heats

Rank	Heat	Lane	NOC / Name	R.T.	50m	100m	Time	Time Behind
	1	7	SUI - Switzerland				DSQ	
			SCHLATTER Timothy	0.55	28.33	59.63	59.63	
			SPAHN Nico	0.47				
			MAURER Thomas					
			LEUTHARD Manuel					

LEGEND

DNS Did not startq Qualified for the next phase

DSQ Disqualified R.T. Reaction time

ER European recordWJ World Junior record

GR European Games RecordWR World record



















SAT 27 JUN 2015 17:30

Swimming Üzgüçülük

Men's 50m Freestyle Kişilər 50 metr sərbəst üsul

Semifinals

yarımfinal yarışları



Results Summary

EVENT NUMBER 38

	Record	Name	NOC Code	Location	Date
WR	20.91	CIELO Cesar	BRA	Sao Paulo (BRA)	18 DEC 2009
ER	20.94	BOUSQUET Frederick	FRA	Montpellier (FRA)	26 APR 2009
WJ	22.00	YU Hexin	CHN	Nanjing (CHN)	20 AUG 2014
GR	22.62	KALONTAROV Ziv	ISR	Baku (AZE)	27 JUN 2015

Semifinals

Rank	Heat	Lane	Name	Date of Birth	NOC Code	R.T.	Time	Time Behind	
1	2	4	KALONTAROV Ziv	15 JAN 1997	ISR	0.63	22.61		Q GR
2	2	5	IZZO Giovanni	1 JAN 1998	ITA	0.66	22.73	0.12	Q
3	2	3	BRIANSKII Aleksei	14 SEP 1997	RUS	0.74	22.76	0.15	q
4	1	4	SAKCI Emre	15 NOV 1997	TUR	0.62	22.78	0.17	Q
5	1	5	BLASKOVIC Bruno	2 AUG 1998	CRO	0.68	22.90	0.29	Q
6	1	2	BARNA Andrej	6 MAR 1998	SRB	0.61	22.94	0.33	q
7	2	7	LAVOTHA Oszkar	2 APR 1997	HUN	0.62	22.96	0.35	q
8	1	3	ZAITSEV Daniel	13 DEC 1997	EST	0.64	23.00	0.39	q
9	2	2	GUTMANN Georg	14 MAR 1997	RUS	0.69	23.02	0.41	
10	1	7	FANNON Thomas	20 MAY 1998	GBR	0.68	23.03	0.42	
11	1	6	BORI Alessandro	5 FEB 1997	ITA	0.65	23.16	0.55	
12	2	1	TSERNOSEV Nikita	25 FEB 1997	EST	0.64	23.21	0.60	
13	1	8	SENDYK Pawel	24 MAY 1997	POL	0.69	23.22	0.61	
14	1	1	CADIAT Maxime	10 OCT 1997	FRA	0.64	23.42	0.81	
15	2	8	SHEVTSOV Serhii	29 JUN 1998	UKR	0.68	23.49	0.88	
16	2	6	MILJENIC Nikola	19 MAY 1998	CRO	0.73	24.20	1.59	

LEGEND

ER European record R.T. Reaction time

GR European Games RecordWJ World Junior record

WR World record

Qualified for the next phase

Q

Qualified for the next phase



















SAT 27 JUN 2015 17:36

Swimming Üzgüçülük

Women's 50m Butterfly

Qadınlar 50 metr batterflay

Semifinals

yarımfinal yarışları



Results Summary

EVENT NUMBER 39

	Record	Name	NOC Code	Location	Date
WR	24.43	SJOESTROEM Sarah	SWE	Boras (SWE)	5 JUL 2014
ER	24.43	SJOESTROEM Sarah	SWE	Boras (SWE)	5 JUL 2014
WJ	26.26	NASRETDINOVA Rozaliya	RUS	Nanjing (CHN)	20 AUG 2014
GR	27.38	EGOROVA Polina	RUS	Baku (AZE)	27 JUN 2015

Semifinals

Rank	Heat	Lane	Name	Date of Birth	NOC	R.T.	Time	Time	
					Code			Behind	
1	2	4	EGOROVA Polina	25 FEB 2000	RUS	0.67	27.15		Q GR
2	2	3	JENSEN Julie	3 JAN 2000	DEN	0.67	27.42	0.27	Q
3	1	5	PILHATSCH Caroline	1 MAR 1999	AUT	0.81	27.46	0.31	Q
4	2	5	ZINNECKER Jana	26 JAN 1999	GER	0.62	27.47	0.32	q
5	1	4	WIJKHUIJS Josien	15 APR 1999	NED	0.74	27.49	0.34	Q
6	1	6	KANERVO Reetta	22 DEC 1999	FIN	0.72	27.55	0.40	q
6	2	6	STEPHENS Laura	2 JUN 1999	GBR	0.70	27.55	0.40	q
8	2	2	BALBUENA HEREDIA C	1 MAR 1999	ESP	0.64	27.59	0.44	q
9	1	7	QUAGLIERI Tania	4 DEC 2000	ITA	0.63	27.68	0.53	
10	1	3	LEBL llektra Varvara	12 FEB 1999	GRE	0.64	27.77	0.62	
11	1	2	NENONEN Sohvi	19 JUN 1999	FIN	0.67	27.87	0.72	
12	1	8	ROSVALL Hanna	10 FEB 2000	SWE	0.72	27.90	0.75	
13	2	7	ELIGUL Sezin	29 MAY 1999	TUR	0.58	27.95	0.80	
14	1	1	REID Emma	13 APR 1999	IRL	0.63	28.04	0.89	
15	2	1	CHESNOKOVA Alexandra	4 SEP 1999	RUS	0.70	28.13	0.98	
15	2	8	JANICKOVA Barbora	1 MAY 2000	CZE	0.75	28.13	0.98	

LEGEND

ER European record R.T. Reaction time

GR European Games Record WJ World Junior record

Qualified for the next phase

WR World record Qualified for the next phase

SWW020200_74A 1.0

















SAT 27 JUN 2015 17:43

Swimming

Üzgüçülük

Men's 400m Individual Medley

Kişilər 400 metr Individual Medley

Final

final yarışı



Results

EVENT NUMBER 40

	Record		Splits		Name	NOC Code	Location	Date
WR	4:03.84	54.92	1:56.49	3:07.05	PHELPS Michael	USA	Beijing (CHN)	10 AUG 2008
ER	4:06.16	55.07	1:57.43	3:08.28	CSEH Laszlo	HUN	Beijing (CHN)	10 AUG 2008
WJ	4:14.97				Target Time			31 MAR 2014
GR	4:24.22	58.85	2:05.07	3:19.78	SOKOLOV Nikolay	RUS	Baku (AZE)	27 JUN 2015

Final

Rank I	_ane	Name			NOC Code		R.T.	Time	Time Behind
1	4	SOKOLOV	Nikolay		RUS		0.65	4:19.44	GR
50m (2) 27.3	6	100m (1) 58.62 31.26	150m (1) 1:31.99 33.37	200m (1) 2:04.43 32.44	250m (1) 2:41.32 36.89	300m (1) 3:18.43 37.11	350m (1) 3:50.10 31.67	29.34	
2	5	BALYBERD	IN Igor		RUS		0.63	4:20.80	1.36
50m (4) 27.4	8	100m (2) 58.64 31.16	150m (2) 1:32.89 34.25	200m (2) 2:06.08 33.19	250m (3) 2:42.95 36.87	300m (3) 3:20.62 37.67	350m (2) 3:51.41 30.79	29.39	
3	3	ZBUTOWIC	Z Karol		POL		0.66	4:22.22	2.78
50m (6) 27.6	5	100m (5) 59.62 31.97	150m (5) 1:33.57 33.95	200m (4) 2:06.74 33.17	250m (2) 2:42.92 36.18	300m (2) 3:19.56 36.64	350m (3) 3:51.46 31.90	30.76	
4	1	SOS Daniel			HUN		0.75	4:22.23	2.79
50m (5) 27.5	4	100m (5) 59.62 32.08	150m (4) 1:33.28 33.66	200m (3) 2:06.48 33.20	250m (4) 2:43.59 37.11	300m (4) 3:21.82 38.23	350m (4) 3:52.38 30.56	29.85	
5	8	KYNIGAKIS	S Athanasios Cha	aralampos	GRE		0.71	4:25.21	5.77
50m (3) 27.3	9	100m (4) 59.01 31.62	150m (3) 1:33.17 34.16	200m (6) 2:07.07 33.90	250m (7) 2:46.40 39.33	300m (7) 3:25.85 39.45	350m (7) 3:56.75 30.90	28.46	
6	2	HENTSCHE	L Paul		GER		0.78	4:25.24	5.80
50m (1) 27.1	5	100m (3) 58.88 31.73	150m (7) 1:33.93 35.05	200m (7) 2:07.55 33.62	250m (6) 2:45.85 38.30	300m (6) 3:25.44 39.59	350m (6) 3:56.74 31.30	28.50	
7	6	NIESTROY	Tobias		GER		0.74	4:25.26	5.82
50m (8) 27.9	4	32.40	150m (8) 1:36.25 35.91	200m (8) 2:10.57 34.32	250m (8) 2:48.00 37.43	300m (8) 3:26.54 38.54	350m (8) 3:57.07 30.53	28.19	
8	7	OSINA Mar	ek		CZE		0.74	4:25.50	6.06
50m (7) 27.8	1	100m (8) 1:00.40 32.59	150m (6) 1:33.75 33.35	200m (5) 2:07.00 33.25	250m (5) 2:45.11 38.11	300m (5) 3:24.09 38.98	350m (5) 3:55.73 31.64	29.77	

LEGEND

ER European record WR World record

GR European Games Record

R.T. Reaction time

WJ World Junior record



SWM054101_73A1 1.0

















SAT 27 JUN 2015 17:52

Swimming Üzgüçülük

Women's 100m Backstroke

Qadınlar 100 metr arxası üstə üzmə





Results

EVENT NUMBER 30

	Record	Split	Name	NOC Code	Location	Date
WR	58.12	28.71	SPOFFORTH Gemma	GBR	Rome (ITA)	28 JUL 2009
ER	58.12	28.71	SPOFFORTH Gemma	GBR	Rome (ITA)	28 JUL 2009
WJ	59.89	29.58	USTINOVA Daria	RUS	Moscow (RUS)	23 APR 2015
GR	1:01.39	30.11	KAMENEVA Mariia	RUS	Baku (AZE)	25 JUN 2015

Final

Rank	Lane	Name	NOC Code	R.T.	50m	Time	Time Behind
1	5	EGOROVA Polina	RUS	0.65	(3) 29.97	1:01.19 31.22	GR
2	4	KAMENEVA Mariia	RUS	0.61	(1) 29.52	1:01.23 31.71	0.04
3	3	MAHIEU Pauline	FRA	0.75	(2) 29.62	1:01.34 31.72	0.15
4	6	KOLESNYKOVA Maryna	UKR	0.65	(4) 30.58	1:02.25 31.67	1.06
5	1	MATYASOVSZKY Dalma	HUN	0.74	(6) 31.01	1:03.12 32.11	1.93
6	8	ROSSI Martina	ITA	0.66	(5) 30.78	1:03.14 32.36	1.95
7	7	QUAGLIERI Tania	ITA	0.71	(8) 31.20	1:03.62 32.42	2.43
8	2	TJONK Iris	NED	0.66	(7) 31.15	1:03.84 32.69	2.65

LEGEND

ER European recordWR World record

GR European Games Record

R.T. Reaction time

WJ World Junior record



SWW041101_73A1 1.0

















SAT 27 JUN 2015 17:56

Swimming Üzgüçülük

22gaşalak

Men's 100m Breaststroke Kişilər 100 metr bras

Final final yarışı



Results

EVENT NUMBER 35

	Record	Split	Name	NOC Code	Location	Date
WR	57.92	27.04	PEATY Adam	GBR	London (GBR)	17 APR 2015
ER	57.92	27.04	PEATY Adam	GBR	London (GBR)	17 APR 2015
WJ	1:00.84	28.69	CHUPKOV Anton	RUS	Nanjing (CHN)	17 AUG 2014
GR	1:00.94	28.95	CHUPKOV Anton	RUS	Baku (AZE)	26 JUN 2015

Final

Rank	Lane	Name	NOC Code	R.T.	50m	Time	Time Behind
1	4	CHUPKOV Anton	RUS	0.66	(3) 28.89	1:00.65 31.76	GR,WJ
2	5	SIDLAUSKAS Andrius	LTU	0.71	(1) 28.77	1:01.42 32.65	0.77
3	3	ATTWOOD Charlie	GBR	0.75	(1) 28.77	1:01.71 32.94	1.06
4	7	BJERG Tobias	DEN	0.65	(4) 29.21	1:02.21 33.00	1.56
5	6	SUCHKOV Egor	RUS	0.70	(8) 29.67	1:02.26 32.59	1.61
6	2	CAERTS Basten	BEL	0.65	(5) 29.34	1:02.28 32.94	1.63
7	1	ARENTEWICZ Jacek Janusz	POL	0.74	(7) 29.66	1:02.57 32.91	1.92
8	8	BALDISSERI Alex	ITA	0.74	(6) 29.40	1:02.99 33.59	2.34

LEGEND

ER European recordWR World record

GR European Games Record

R.T. Reaction time

WJ World Junior record



SWM031101_73A1 1.0

















SAT 27 JUN 2015 18:09

Swimming Üzgüçülük

Women's 100m Breaststroke

Qadınlar 100 metr bras

Final final yarışı



Results

EVENT NUMBER 34

	Record	Split	Name	NOC Code	Location	Date
WR	1:04.35	29.97	MEILUTYTE Ruta	LTU	Barcelona (ESP)	29 JUL 2013
ER	1:04.35	29.97	MEILUTYTE Ruta	LTU	Barcelona (ESP)	29 JUL 2013
WJ	1:05.21		MEILUTYTE Ruta	LTU	Sheffield (GBR)	10 AUG 2014
GR	1:07.88	32.23	ASTASHKINA Maria	RUS	Baku (AZE)	26 JUN 2015

Final

Rank	Lane	Name	NOC Code	R.T.	50m	Time	Time Behind
1	4	ASTASHKINA Maria	RUS	0.71	(1) 32.18	1:07.71 35.53	GR
2	5	VERONA Giulia	ITA	0.71	(2) 32.80	1:08.61 35.81	0.90
3	3	CHIKUNOVA Daria	RUS	0.70	(4) 33.11	1:09.02 35.91	1.31
4	6	BLACK Layla	GBR	0.71	(5) 33.32	1:09.26 35.94	1.55
5	2	CAIN Emma	GBR	0.68	(8) 33.59	1:10.42 36.83	2.71
6	1	GARCIA ESTRELLA Paula	ESP	0.68	(7) 33.39	1:11.01 37.62	3.30
7	7	VOVK Tara	SLO	0.73	(6) 33.34	1:11.56 38.22	3.85
8	8	SAMANCI Beste	TUR	0.75	(3) 32.96	1:12.34 39.38	4.63

LEGEND

ER European record WR World record

GR European Games Record

R.T. Reaction time

WJ World Junior record



SWW031101_73A1 1.0

















SAT 27 JUN 2015 18:22

Swimming Üzgüçülük

Ozguçuluk

Men's 200m Freestyle Kişilər 200 metr sərbəst üsul

Final final yarışı



Results

EVENT NUMBER 31

	Record		Splits		Name	NOC Code	Location	Date
WR	1:42.00	24.23	50.12	1:16.30	BIEDERMANN Paul	GER	Rome (ITA)	28 JUL 2009
ER	1:42.00	24.23	50.12	1:16.30	BIEDERMANN Paul	GER	Rome (ITA)	28 JUL 2009
WJ	1:47.23				SAKATA Reo	JPN	Yokohama (JPN)	7 SEP 2014
GR	1:49.29	25.84	53.66	1:21.38	STEPANOV Elisei	RUS	Baku (AZE)	26 JUN 2015

Final

Rank	Lane	Name	NOC Code	R.T.	50m	100m	150m	Time	Time Behind
1	6	SCOTT Duncan	GBR	0.69	(1) 25.83	(1) 53.58 27.75	(1) 1:20.85 27.27	1:48.55 27.70	GR
2	5	KURLE Cameron	GBR	0.70	(8) 26.31	(4) 54.12 27.81	(2) 1:21.34 27.22	1:48.92 27.58	0.37
3	4	STEPANOV Elisei	RUS	0.72	(6) 26.19	(7) 54.33 28.14	(3) 1:22.09 27.76	1:49.64 27.55	1.09
4	3	SNEGIREV Nikolay	RUS	0.80	(7) 26.30	(8) 54.50 28.20	(4) 1:22.44 27.94	1:49.83 27.39	1.28
5	8	MEGLI Filippo	ITA	0.66	(4) 26.12	(5) 54.22 28.10	(6) 1:22.69 28.47	1:50.84 28.15	2.29
6	2	VIVAS EGEA Marc	ESP	0.71	(5) 26.17	(6) 54.30 28.13	(7) 1:22.84 28.54	1:51.03 28.19	2.48
7	1	DIMITRIOU Dimitrios	GRE	0.70	(3) 25.91	(3) 54.07 28.16	(8) 1:22.94 28.87	1:51.39 28.45	2.84
8	7	ARNDT Mateusz Michal	POL	0.73	(2) 25.84	(2) 53.85 28.01	(5) 1:22.58 28.73	1:51.80 29.22	3.25

LEGEND

ER European recordWR World record

GR European Games Record

R.T. Reaction time

WJ World Junior record



SWM012101_73A1 1.0

















SAT 27 JUN 2015 18:28

Swimming

Üzgüçülük

Women's 200m Individual Medley

Qadınlar 200 metr Individual Medley

Final final yarışı



Results

EVENT NUMBER 32

	Record		Splits		Name	NOC Code	Location	Date
WR	2:06.15	27.72	59.24	1:36.31	KUKORS Ariana	USA	Rome (ITA)	27 JUL 2009
ER	2:07.46	27.74	1:00.08	1:37.54	HOSSZU Katinka	HUN	Rome (ITA)	27 JUL 2009
WJ	2:11.83	28.85	1:02.52	1:40.66	SMALL Meghan N	USA	Irvine (USA)	10 AUG 2014
GR	2:14.35	28.97	1:03.05	1:42.19	CUSINATO Ilaria	ITA	Baku (AZE)	26 JUN 2015

Final

Rank	Lane	Name	NOC Code	R.T.	50m	100m	150m	Time	Time Behind
1	6	WOLTERS Maxine	GER	0.75	(4) 28.94	(1) 1:02.61	(1) 1:42.40	2:13.37	GR
2	4	CUSINATO Ilaria	ITA	0.72	(5) 28.97	33.67 (2) 1:02.91 33.94	39.79 (2) 1:42.52 39.61	30.97 2:13.78 31.26	0.41
3	3	WOOD Abbie	GBR	0.74	(1) 28.71	(7) 1:04.36 35.65	(3) 1:42.82	2:14.49 31.67	1.12
4	2	FRANCESCHI Sara	ITA	0.76	(8) 29.37	(4) 1:03.79 34.42	(4) 1:43.24 39.45	2:14.65 31.41	1.28
5	1	COATES Georgia	GBR	0.76	(7) 29.27	(8) 1:04.74 35.47	(6) 1:43.65 38.91	2:15.07 31.42	1.70
6	7	CREVAR Anja	SRB	0.69	(6) 29.15	(5) 1:03.92 34.77	(5) 1:43.45 39.53	2:15.92 32.47	2.55
7	5	MROZINSKI Julia	GER	0.68	(3) 28.89	(6) 1:04.07 35.18	(7) 1:45.77 41.70	2:16.88 31.11	3.51
8	8	LEBL Ilektra Varvara	GRE	0.66	(2) 28.79	(3) 1:03.75 34.96	(8) 1:46.31 42.56	2:18.80 32.49	5.43

LEGEND

ER European record WR World record

GR European Games Record

R.T. Reaction time

WJ World Junior record



















SAT 27 JUN 2015 18:50

Swimming Üzgüçülük

Men's 100m Butterfly

Kişilər 100 metr batterflay

Final final yarışı



Results

EVENT NUMBER 33

	Record	Split	Name	NOC Code	Location	Date
WR	49.82	23.36	PHELPS Michael	USA	Rome (ITA)	1 AUG 2009
ER	49.95	22.69	CAVIC Milorad	SRB	Rome (ITA)	1 AUG 2009
WJ	52.13	24.29	PAKHOMOV Daniil	RUS	Baku (AZE)	26 JUN 2015
GR	52.13	24.29	PAKHOMOV Daniil	RUS	Baku (AZE)	26 JUN 2015

Final

Rank	Lane	Name	NOC Code	R.T.	50m	Time	Time Behind
1	4	PAKHOMOV Daniil	RUS	0.67	(1) 24.41	52.72 28.31	
2	5	LOZANO MATEOS Alberto	ESP	0.62	(3) 24.85	52.78 27.93	0.06
3	3	ANTIPOV Daniil	RUS	0.66	(8) 25.40	53.36 27.96	0.64
4	6	CARINI Giacomo	ITA	0.69	(4) 25.01	53.69 28.68	0.97
5	2	CHUDY Michal	POL	0.69	(2) 24.81	53.90 29.09	1.18
6	7	PESOCKIS Arturs	LAT	0.65	(6) 25.10	54.10 29.00	1.38
7	1	ZAITSEV Daniel	EST	0.63	(5) 25.08	54.15 29.07	1.43
8	8	VANGOETSENHOVEN Dries	BEL	0.73	(7) 25.26	54.16 28.90	1.44

LEGEND

ER European recordWR World record

GR European Games Record

R.T. Reaction time

WJ World Junior record



SWM021101_73A1 1.0

















SAT 27 JUN 2015 19:02

Swimming

Üzgüçülük

Women's 50m Butterfly

Qadınlar 50 metr batterflay





Results

EVENT NUMBER 39

	Record	Name	NOC Code	Location	Date
WR	24.43	SJOESTROEM Sarah	SWE	Boras (SWE)	5 JUL 2014
ER	24.43	SJOESTROEM Sarah	SWE	Boras (SWE)	5 JUL 2014
WJ	26.26	NASRETDINOVA Rozaliya	RUS	Nanjing (CHN)	20 AUG 2014
GR	27.15	EGOROVA Polina	RUS	Baku (AZE)	27 JUN 2015

Final

Rank	Lane	Name	NOC Code	R.T.	Time	Time Behind
1	4	EGOROVA Polina	RUS	0.70	26.82	GR
2	3	PILHATSCH Caroline	AUT	0.76	27.18	0.36
3	5	JENSEN Julie	DEN	0.73	27.19	0.37
4	2	WIJKHUIJS Josien	NED	0.65	27.20	0.38
5	6	ZINNECKER Jana	GER	0.63	27.22	0.40
6	1	STEPHENS Laura	GBR	0.70	27.49	0.67
7	7	KANERVO Reetta	FIN	0.67	27.64	0.82
8	8	BALBUENA HEREDIA Carmen	ESP	0.67	27.88	1.06

LEGEND

ER European record

WR World record

GR European Games Record

R.T. Reaction time

WJ World Junior record



SWW020101_73A1 1.0

















SAT 27 JUN 2015 19:06

Swimming

Üzgüçülük

Men's 50m Freestyle

Kişilər 50 metr sərbəst üsul

Final

final yarışı



Results

EVENT NUMBER 38

	Record	Name	NOC Code	Location	Date
WR	20.91	CIELO Cesar	BRA	Sao Paulo (BRA)	18 DEC 2009
ER	20.94	BOUSQUET Frederick	FRA	Montpellier (FRA)	26 APR 2009
WJ	22.00	YU Hexin	CHN	Nanjing (CHN)	20 AUG 2014
GR	22.61	KALONTAROV Ziv	ISR	Baku (AZE)	27 JUN 2015

Final

Rank	Lane	Name	NOC Code	R.T.	Time	Time Behind
1	4	KALONTAROV Ziv	ISR	0.60	22.16	GR
2	5	IZZO Giovanni	ITA	0.68	22.51	0.35
3	3	BRIANSKII Aleksei	RUS	0.73	22.69	0.53
4	6	SAKCI Emre	TUR	0.63	22.75	0.59
5	1	LAVOTHA Oszkar	HUN	0.61	22.89	0.73
6	7	BARNA Andrej	SRB	0.60	22.95	0.79
7	2	BLASKOVIC Bruno	CRO	0.68	22.96	0.80
8	8	ZAITSEV Daniel	EST	0.58	22.99	0.83

LEGEND

ER European record WR World record

GR European Games Record

R.T. Reaction time

WJ World Junior record



SWM010101_73A1 1.0

















SAT 27 JUN 2015 19:26

Swimming Üzgüçülük

Women's 4x200m Freestyle Relay Qadınların 4 x 200m sərbəst üsulla estafet yarışı



final yarışı



Results

EVENT NUMBER 41

	Record		Splits		NOC (Relay)	Location	Date
WR	7:42.08	1:55.47	3:51.26	5:47.35	CHN - China	Rome (ITA)	30 JUL 2009
ER	7:45.51	1:55.98	3:52.76	5:49.18	GBR - Great Britain	Rome (ITA)	30 JUL 2009
WJ	7:59.42				Target Time		31 MAR 2014
GR	8:14.76	2:02.81	4:08.97	6:11.66	GBR - Great Britain	Baku (AZE)	27 JUN 2015

Rank	Lane	NOC / Name	R.T.	50m	100m	150m	200m	Time	Time Behind
1	7	RUS - Russian Federation		-			-	8:03.45	GF
		KIRPICHNIKOVA Anastasiia	0.76	28.89	59.66	1:30.83	2:01.54	(3) 2:01.54	
		OPENYSHEVA Arina	0.33	27.87	58.11	1:28.59	1:58.04	(1) 3:59.58	
		CHERNIATINA Olesia	0.57	27.82	59.17	1:30.77	2:02.82	(1) 6:02.40	
		KRIVONOGOVA Irina	0.36	27.91	58.89	1:30.56	2:01.05	(1) 8:03.45	
2	3	NED - Netherlands						8:04.65	1.20
		van ENGELEN Laura	0.87	28.41	59.16	1:30.70	2:01.39	(2) 2:01.39	
		JANSSEN Frederique	0.43	27.66	58.64	1:30.83	2:03.27	(4) 4:04.66	
		TIENSTRA Marieke	0.36	28.10	59.35	1:30.88	2:01.95	(4) 6:06.61	
		STEENBERGEN Marrit	0.38	26.42	55.66	1:26.76	1:58.04	(2) 8:04.65	
3	4	GBR - Great Britain						8:04.84	1.39
		FEATHERSTONE Hannah	0.72	28.64	59.16	1:30.92	2:02.85	(5) 2:02.85	
		DEAKIN Darcy	0.24	27.61	58.48	1:29.79	2:01.76	(3) 4:04.61	
		HIBBOTT Holly	0.34	27.63	58.30	1:29.55	2:00.34	(2) 6:04.95	
		COATES Georgia	0.32	28.10	58.22	1:28.74	1:59.89	(3) 8:04.84	
4	5	GER - Germany						8:07.75	4.30
		KULLMANN Leonie	0.74	28.52	58.96	1:30.36	2:01.23	(1) 2:01.23	
		TESCH Josephine	0.54	28.07	58.83	1:30.88	2:02.18	(2) 4:03.41	
		WOLTERS Maxine	0.63	28.28	59.29	1:31.12	2:02.81	(3) 6:06.22	
		GOTTWALD Katrin	0.41	27.85	58.38	1:30.00	2:01.53	(4) 8:07.75	
5	2	ITA - Italy						8:16.23	12.78
		la CAVA Giovanna	0.75	29.37	1:00.75	1:32.90	2:04.84	(6) 2:04.84	
		SCARPA VIDAL Elisa	0.50	28.70	1:00.36	1:32.60	2:05.01	(6) 4:09.85	
		CUSINATO Ilaria	0.22	28.16	59.48	1:31.58	2:03.32	(6) 6:13.17	
		PIROVANO Anna	0.45	28.59	59.82	1:31.02	2:03.06	(5) 8:16.23	
6	6	ESP - Spain						8:17.56	14.11
		CANO MINARRO Marta	0.67	28.71	1:00.27	1:31.59	2:02.52	(4) 2:02.52	
		SAN NICOLAS MARTINEZ Carmen	0.17	28.08	58.90	1:31.14	2:03.53	(5) 4:06.05	
		CASTRO ATALAYA Marina	0.20	28.60	1:00.65	1:33.08	2:05.18	(5) 6:11.23	
		RUIZ BRAVO Paula	0.27	28.86	1:00.90	1:33.89	2:06.33	(6) 8:17.56	
7	1	DEN - Denmark						8:25.88	22.43
		GANTRIIS Emily	0.70	29.41	1:01.13	1:33.79	2:06.82	(8) 2:06.82	
		BRO Signe	0.32	28.73	1:00.31	1:32.90	2:04.93	(7) 4:11.75	
		KJOENGERSKOV Trine	0.13	29.31	1:01.57	1:34.36	2:07.53	(7) 6:19.28	
		HOLM Josephine	0.28	28.28	59.88	1:33.00	2:06.60	(7) 8:25.88	
8	8	AUT - Austria						8:32.52	29.07
		OPATRIL Lena	0.73	29.44	1:01.04	1:33.45	2:05.68	(7) 2:05.68	
		RASHID TAGHIPOUR Sara	0.10	29.45	1:02.55	1:36.17	2:08.75	(8) 4:14.43	
		UHL Esther	0.12	28.79	1:01.63	1:35.59	2:09.00	(8) 6:23.43	
		HECHENBICHLER Caroline	0.59	29.06	1:00.95	1:34.48	2:09.09	(8) 8:32.52	

L	Е	G	E	N	C

ER European record WR World record

GR European Games Record

R.T. Reaction time

WJ World Junior record



















SAT 27 JUN 2015 19:55

Swimming

Üzgüçülük

Men's 4 x 100m Medley Relay

Kişilərin 4 x 100m fərdi hibrid üsulu ilə estafet yarışı



Final final yarışı



Results

EVENT NUMBER 42

	Record		Splits		NOC (Relay)	Location	Date
WR	3:27.28	52.19	1:50.76	2:40.48	USA - United States	Rome (ITA)	2 AUG 2009
ER	3:28.58	52.27	1:50.78	2:41.69	GER - Germany	Rome (ITA)	2 AUG 2009
WJ	3:38.02	54.31	1:54.69	2:47.93	RUS - Russia	Nanjing (CHN)	20 AUG 2014
GR	3:42.30	55.96	1:58.08	2:52.25	RUS - Russian Federation	Baku (AZE)	27 JUN 2015

ank	Lane	NOC / Name	R.T.	50m	100m	Time	Time Behind
1	4	RUS - Russian Federation		-	-	3:36.38	GR,W
		SHOPIN Filipp	0.61	26.29	55.47	(2) 55.47	
		CHUPKOV Anton	0.37	28.24	1:00.27	(1) 1:55.74	
		PAKHOMOV Daniil	0.24	24.06	51.55	(1) 2:47.29	
		KOZLOV Vladislav	0.23	23.31	49.09	(1) 3:36.38	
2	2	GBR - Great Britain				3:39.01	2.63
		GREENBANK Luke	0.64	26.68	54.64 G	(1) 54.64	
		ATTWOOD Charlie	0.43	28.13	1:01.36	(2) 1:56.00	
		SCOTT Duncan	0.38	24.21	52.79	(2) 2:48.79	
		WALTON Martyn	0.41	23.74	50.22	(2) 3:39.01	
3	3	POL - Poland				3:39.31	2.93
		SKIERKA Jakub Daniel	0.57	27.34	55.85	(4) 55.85	
		ARENTEWICZ Jacek Janusz	0.16	28.70	1:01.22	(3) 1:57.07	
		CHUDY Michal	0.11	24.17	52.86	(3) 2:49.93	
		SENDYK Pawel	0.35	23.22	49.38	(3) 3:39.31	
4	5	ITA - Italy				3:40.96	4.58
		GLESSI Lorenzo	0.69	27.40	56.58	(5) 56.58	
		BALDISSERI Alex	0.21	28.64	1:01.60	(4) 1:58.18	
		CARINI Giacomo	0.54	24.97	53.60	(4) 2:51.78	
		MIRESSI Alessandro	0.45	23.07	49.18	(4) 3:40.96	
5	6	GER - Germany				3:42.56	6.18
		ULRICH Marek	0.65	27.06	55.73	(3) 55.73	
		SCHMIDT Leo	0.16	28.85	1:02.50	(5) 1:58.23	
		TESCH Johannes	0.30	24.80	53.70	(5) 2:51.93	
		WALTER Konstantin	0.25	24.07	50.63	(5) 3:42.56	
6	7	ESP - Spain				3:44.12	7.74
		ROMERO BARRIOS Javier	0.64	27.30	57.26	(8) 57.26	
		SOLA GIL Pau	0.24	29.04	1:03.24	(6) 2:00.50	
		LOZANO MATEOS Alberto	0.25	24.93	53.21	(6) 2:53.71	
		PUJOL BELMONTE Guillem	0.05	24.18	50.41	(6) 3:44.12	
7	1	SWE - Sweden				3:47.33	10.95
		FREDRIKSSON Petter	0.73	27.50	56.84	(7) 56.84	
		WIDERBERG Teodor	0.23	29.53	1:04.49	(8) 2:01.33	
		MALM Markus	0.07	25.88	55.80	(8) 2:57.13	
		FORNDAL Daniel	0.00	24.07	50.20	(7) 3:47.33	
8	8	BLR - Belarus				3:50.16	13.78
		TSMYH Mikita	0.77	27.07	56.66	(6) 56.66	
		PRAKOPAU Anton	0.35	29.32	1:04.08	(7) 2:00.74	
		BASHURA Pavel	0.31	25.82	56.11	(7) 2:56.85	
		PEKARSKI Hryhory	0.58	25.00	53.31	(8) 3:50.16	

L	E	G	E	N	C

ER European record WJ

World Junior record

G Gender WR World record

GR European Games Record

R.T. Reaction time



SWM451101_73B1 1.0













